

ASHOK PIRAMAL GROUP



Corporate Relations Department BSE Limited, 1st Floor, New Trading Wing Rotunda Building, P J Towers Dalal Street, Fort Mumbai- 400 001 The Market Operations Department National Stock Exchange of India Limited, Exchange Plaza, 5th Floor Plot No C/1, G Block , Bandra-Kurla Complex Bandra (E), Mumbai- 400 051

Date: 5th September, 2023

Dear Sir/Madam,

Ref: Morarjee Textiles Limited (Company Code: 532621, NSE: MORARJEE)

Sub: Notice convening 28th Annual General Meeting, Annual Report of the Company and Book Closure

In accordance with the provisions of the Companies Act, 2013 read with rules made thereunder and in compliance with General Circular dated 8th April, 2020, 13th April, 2020, 5th May, 2020, 13th January, 2021, 14th December, 2021, 5th May, 2022 and 28th December, 2022 issued by the Ministry of Corporate Affairs ("MCA") read with relevant circulars issued by the Securities and Exchange Board of India ("SEBI"), we are pleased to inform you that the 28th Annual General Meeting (AGM) of the Company will be held on Wednesday, 27th September, 2023 at 2.30 p.m.(IST) through Video Conferencing(VC).

Further, pursuant to Regulation 34 of the Listing Regulations, please find enclosed herewith the Annual Report of the Company for the FY 2022-23 along with Notice of AGM. The same is being dispatch to shareholders of the Company by through electronic mode only.

The Register of Members and Share Transfer Books of the Company shall remain closed as mentioned hereunder:

Security Code	Type of Security	Book Closure		Cut - off Date	Purpose
BSE:532621 NSE: MORARJEE	Equity	From	То	Wednesday, 20 th September, 2023	Annual General Meeting
		Thursday, 21 st September, 2023	Wednesday, 27 th September, 2023		
		both days inclusive			

MORARJEE TEXTILES LTD Peninsula Corporate Park, Unit-5, Ground Floor, Peninsula Tower-1, Wing B, Ganpatrao Kadam Marg. Lower Parel (W) Mumbai – 400013 India

Tel: 022-66811600





Kindly take the above on record.

Yours Truly, For Morarjee Textiles Limited

hoa

Nishthi Dharmani Company Secretary and Compliance officer

Cc: Central Depository Services (India) Limited National Securities Depository Limited Purva Sharegistry (India) Private Limited

Encl: As Above

MORARJEE TEXTILES LTD Peninsula Corporate Park, Unit-5, Ground Floor, Peninsula Tower-1, Wing B, Ganpatrao Kadam Marg, Lower Parel (W) Mumbai – 400013 India

Tel: 022-66811600

TE

www.morarjee.com CIN: L52322MH1995PLC090643





28th Annual Report 2022-2023

Corporate Information

BOARD OF DIRECTORS

Ms. Urvi A. Piramal, Chairperson Mr. Harshvardhan A. Piramal, Executive Vice Chairman Mr. Amresh Narayan, Whole time director & CEO *Mr. Mahesh S. Gupta, Non-Executive Director Lt. Gen. A. K. Singh (Retd.), Independent Director Ms. Alpana Chinai, Independent Director Mr. Archit Jayakar, Independent Director Mr. Devesh Dadheech, Independent Director *Resigned w.e.f. 12th April, 2023

CHIEF FINANCIAL OFFICER Mr. Naveen Kumar Dadi

COMPANY SECRETARY & COMPLIANCE OFFICER Ms. Nishthi Dharmani

STATUTORY AUDITORS

M/s. Haribhakti & Co. LLP Chartered Accountants

BANKERS

Indian Bank The Saraswat Co-op. Bank Limited IDBI Bank Limited ICICI Bank Limited Kotak Mahindra Bank Limited Federal Bank Limited Axis Bank Limited Tata Capital Financial Services Limited

REGISTERED OFFICE

Peninsula Corporate Park, Unit 5, Ground Floor, Tower 1, Wing B, Ganpatrao Kadam Marg, Lower Parel, Mumbai – 400013

Contents

Notice	2
Directors' Report	11
Corporate Governance	
Management Discussion & Analysis	
Independent Auditor's Report	50
Standalone Balance Sheet	60

Page Nos.

CIN : L52322MH1995PLC090643 Website : www.morarjee.com Email : corporatesecretarial@ashokpiramalgroup.com

PLANT

Plot No.G1, G2- M.I.D.C. Industrial Estate Post: Salai Dhaba, Butibori, Nagpur - 441122

SHARE TRANSFER AGENT (STA)

Purva Sharegistry (India) Private Limited Registered Office: 9, Ground Floor, Shiv Shakti Ind. Estt, J. R. Boricha Marg, Near Lodha Excelus, Lower Parel (East), Mumbai- 400011. Telephone No. 022- 49614132/ 022-31998810 Email: support@purvashare.com Website : www.purvashare.com

28TH ANNUAL GENERAL MEETING

Day :	Wednesday
Date :	27 th September, 2023
Time :	2.30 p.m.

Standalone Statement of Profit and Loss
Notes to Standalone Financial Statements
Standalone Statement of Cash Flows
Consolidated Financials
Consolidated Statement of Cash Flows146
Financial Highlights147

Notice

Notice is hereby given that the 28th Annual General Meeting ("AGM") of the Members of Morarjee Textiles Limited will be held on Wednesday, 27th September, 2023 at 2.30 p.m. through video conferencing to transact the following business:

Ordinary Business:

1. To receive, consider and adopt:

- a) the Audited Standalone Financial Statements of the Company for the financial year ended March 31, 2023 together with the Reports of the Board of Directors and the Auditors thereon; and
- b) the Audited Consolidated Financial Statements of the Company for the financial year ended March 31, 2023 and the Report of the Auditors thereon.
- 2. To appoint a director in place of Ms. Urvi A. Piramal (DIN: 00044954), Non-Executive Director, who retires by rotation and being eligible, has offers herself for reappointment.

Special Business:

3. Ratification of Remuneration of Cost Auditors:

To consider and, if thought fit, to pass, the following Resolution as an **Ordinary Resolution:**

RESOLVED THAT pursuant to provisions of Section 148 and other applicable provisions, if any, of the Companies Act, 2013 and the Companies (Audit and Auditors) Rules, 2014 and Companies (Cost Records and Audit) Rules, 2014, including any statutory modifications or re-enactments thereof, for the time being in force, the Company hereby ratifies the remuneration of Rs. 1,50,000/- (Rupees One Lakh Fifty Thousand Only), (exclusive of the applicable taxes and out of pocket expenses) to M/s. Phatak Paliwal & Co., Cost Accountants (Firm Registration Number 000105), appointed by the Board of Directors of the Company as Cost Auditors, to conduct the audit of cost records of the Company for the Financial Year ended March 31, 2024;

RESOLVED FURTHER THAT all the Directors and Key Managerial Personnel of the Company be and are hereby

severally authorized to do all such acts, deeds, matters and things as may be considered necessary or expedient for giving effect to the foregoing resolution."

Sd/-

Nishthi Dharmani Company Secretary

Date: 29th May, 2023 Place: Mumbai

> Morarjee Textiles Limited CIN: L52322MH1995PLC090643

Registered office: Peninsula Corporate Park, Tower 1, Unit No. 5, Ground Floor

Ganpatrao Kadam Marg, Lower Parel, Mumbai 400013

NOTES:

- In accordance with the provisions of the Companies Act, 2013 ("Act"), read with the Rules made thereunder and General Circular dated 8th April, 2020, 13th April, 2020, 5th May, 2020, 13th January, 2021, 14th December, 2021, 5th May, 2022 and 28th December 2022 issued by the Ministry of Corporate Affairs ("MCA") read with relevant circulars issued by the securities and Exchange Board of India ("SEBI"), from time to time (hereinafter collectively referred to as "the Circulars"), companies are allowed to hold Annual General Meeting (AGM) through VC or OAVM up to 30th September, 2023, without the physical presence of members at a common venue. Hence, in compliance with the Circulars, the AGM of the Company is being held through VC/OAVM.
- 2. The information required to be provided as per section 102 of the Companies Act, 2013, Secretarial Standard 2 on General Meetings issued by The Institute of Company Secretaries of India and SEBI (Listing Obligations and Disclosure Requirements) Regulations, 2015, are furnished in the explanatory statement which is annexed hereto.
- 3. Pursuant to the provisions of the Act, a Member entitled to attend and vote at the AGM is entitled to appoint a

proxy to attend and vote on his/her behalf and the proxy need not be a Member of the Company. Since this AGM is being held pursuant to the MCA Circulars through VC/OAVM, physical attendance of Members has been dispensed with. Accordingly, the facility for appointment of proxies by the Members will not be available for the AGM and hence the Proxy Form and Attendance Slip are not annexed to this Notice.

- 4. In compliance with the aforementioned Circulars, Notice of the AGM along with the Annual Report for FY 2022-2023 is being sent only through electronic mode to those Members whose email addresses are registered with the Company/ Depositories. Members may note that the Notice and Annual Report for FY 2022-2023 will also be available on the Company's website: www. morarjee.com, websites of the Stock Exchanges i.e. BSE Limited and National Stock Exchange of India Limited at www.bseindia.com and www.nseindia.com respectively, and on the website of NSDL www.evoting.nsdl.com.
- 5. In case any member is desirous of obtaining physical copy of the Annual Report for the financial year 2022-2023 and Notice of the AGM of the Company, he/ she may send a request to the Company by writing at corporatesecretarial@ashokpiramalgroup.com mentioning their DP ID and Client ID/Folio No.
- The Register of Members and Share Transfer Books of the Company will remain closed from 21st September, 2023 to 27th September, 2023 (both days inclusive) for the purpose of AGM.
- 7. Corporate members are requested to send at support@purvashare.com or corporatesecretarial@ ashokpiramalgroup.com before e-voting/attending annual general meeting, a duly certified copy of the Board Resolution authorizing their representative to attend and vote at the AGM through VC, pursuant to Section 113 of the Companies Act, 2013.
- 8. Pursuant to the provisions of Section 108 of the Companies Act, 2013 read with Rule 20 of the Companies (Management and Administration) Rules, 2014 (as amended) and Regulation 44 of SEBI (Listing Obligations & Disclosure Requirements) Regulations 2015 (as amended), and the MCA Circulars, the Company is providing facility of remote e-voting to its Members in respect of the business to be transacted at the AGM. For this purpose, the Company has entered into an agreement with National Securities Depository Limited (NSDL) for facilitating voting through electronic means, as the authorized agency. The facility of casting votes

by a member using remote e-voting system as well as venue voting on the date of the AGM will be provided by NSDL. Members who have cast their votes by remote e-voting prior to the AGM may participate in the General Meeting but shall not be entitled to cast their votes again. The manner of voting remotely by members holding shares in dematerialized mode, physical mode and for members who have not registered their email addresses is provided in the Instructions For E-Voting Section which forms part of this Notice.

- 9. Members holding shares in Electronic (Demat) form are advised to inform the particulars of their bank account, change of postal address, mobile number and email IDs etc. to their respective Depository Participants only. The Company or its STA can't act on any request received directly from the members holding shares in demat mode for changes in any bank mandates or other particulars.
- 10. Members holding shares in physical form are requested to notify immediately any change in their address/mandate/bank details to the Company or to the office of the STA of the Company, Purva Sharegistry (India) Private Limited at support@purvashare.com, quoting their folio number and members whose shareholding is in electronic mode are requested to direct their notifications about change of address to their respective depository participants(s) (DP).
- 11. Members may please note that SEBI vide its Circular No. SEBI/HO/MIRSD/MIRSD_ RTAMB/P/CIR/2022/8 dated 25th January, 2022 has mandated the listed companies to issue securities in dematerialized form only while processing service requests viz. Issue of duplicate securities certificate; claim from unclaimed suspense account; renewal/exchange of securities certificate; endorsement; sub-division/splitting of securities certificate; consolidation of securities certificates/folios; transmission and transposition. Accordingly, Members are requested to make service requests by submitting a duly filled and signed Form ISR – 4, the format of which is available on the Company's website at www.morarjee. com under the tab "Shareholders Information" and on the website of the Company's STA at www.purvashare. com. It may be noted that any service request can be processed only after the folio is KYC Compliant.
- 12. SEBI vide its notification dated 24th January, 2022 has mandated that all requests for transfer of securities including transmission and transposition requests shall be processed only in dematerialized form. In view of the

same and to eliminate all risks associated with physical shares and avail various benefits of dematerialisation, members are advised to dematerialise the shares held by them in physical form. Members can contact the Company or STA, for assistance in this regard.

- 13. As per the provisions of Section 72 of the Act and SEBI Circular, the facility for making nomination is available for the Members in respect of the shares held by them. Members who have not yet registered their nomination are requested to register the same by submitting Form No. SH-13. If a Member desires to opt out or cancel the earlier nomination and record a fresh nomination, he/ she may submit the same in Form ISR-3 or SH-14 as the case may be. The said forms can be downloaded from the Company's website www.morarjee.com under the tab "Shareholders Information". Members are requested to submit the said details to their DP in case the shares are held by them in dematerialized form and to Purva Sharegistry (India) Private Limited (STA) in case the shares are held in physical form.
- 14. Pursuant to the provisions of the Companies Act, 2013, dividends that are not claimed within seven years from the date of transfer to the Company's Unpaid Dividend Account will be transferred to the Investor Education and Protection Fund (IEPF) of the Central Government.
- 15. Pursuant to the provisions of Investor Education and Protection Fund Authority (Accounting, Audit, Transfer and Refund) Rules, 2016 ('The Rules') notified by the Ministry of Corporate Affairs effective September 7, 2016, all shares in respect of which dividend has not been paid or claimed by the shareholders for seven consecutive years or more would also be transferred to the Investor Education and Protection Fund (IEPF) Account.
- 16. The Register of Directors' and Key Managerial Personnel and their shareholding maintained under Section 170 of the Companies Act, 2013, the Register of Contracts or arrangements in which the Directors are interested under Section 189 of the Companies Act, 2013 and all other documents referred to in the Notice will be available for inspection in electronic mode, up to the date of AGM. Members can inspect the same by sending an email to corporatesecretarial@ ashokpiramalgroup.com.
- 17. Voting rights of the members (for remote e-voting and voting at AGM) shall be reckoned on shares registered in the name of the members and in proportion to their shares in the paid up equity share capital of the Company as on the cut-off date 20th September, 2023. A person who is not a Member on the cut-off date should treat this notice for information purposes only.

18. Pursuant to SEBI Circular no.SEBI/HO/MIRSD/ MIRSDPoD1/P/CIR/2023/37 dated March 16, 2023, issued in supersession of earlier circulars issued by SEBI bearing nos. SEBI/HO/ MIRSD/MIRSD RTAMB /P/CIR/2021/655 and SEBI/HO/MIRSD/ MIRSD RTAMB /P/CIR/2021/687 dated 3rd November, 2021 and 14th December, 2021, respectively, SEBI has mandated all listed companies to record PAN, Nomination, Contact details, Bank A/c details and Specimen signature for their corresponding folio numbers of holders of physical securities. The folios wherein any one of the cited documents/details is not available on or after 1st October, 2023, shall be frozen by the RTA.

The securities in the frozen folios shall be eligible:

- To lodge any grievance or avail of any service, only after furnishing the complete documents / details as mentioned above;
- b. To receive any payment including dividend, interest or redemption amount (which would be only through electronic mode) only after they comply with the above stated requirements.

The forms for updation of PAN, KYC, bank details and Nomination viz., Forms ISR-1, ISR-2, ISR-3, SH-13 and the said SEBI circular are available on our website https:// www.morarjee.com. In view of the above, we urge Members holding shares in physical form to submit the required forms along with the supporting documents at the earliest. The Company has despatched a letter to the Members holding shares in physical form in relation to the above referred SEBI Circular. Members who hold shares in dematerialised form and wish to update their PAN, KYC, Bank details and Nomination, are requested to contact their respective DPs.

Further, Members holding shares in physical form are requested to ensure that their PAN is linked to Aadhaar to avoid freezing of folios. Such frozen folios shall be referred by RTA/Company to the administering authority under the Benami Transactions (Prohibitions) Act, 1988 and/or Prevention of Money Laundering Act, 2002, after 31st December, 2025.

- 19. The Board of Directors has appointed M/s. DNV & Associates, Practicing Company Secretaries (Membership No. 41999, COP No. 21050), as the Scrutinizer for scrutinizing the e-voting process for the AGM in a fair and transparent manner and he has communicated his willingness to be appointed for the said purpose.
- 20. The Scrutinizer will, after scrutinizing the votes cast through e-voting during the meeting and through remote e-voting, not later than 48 hours of conclusion of the Meeting, make a consolidated Scrutinizer's Report

and submit the same to the Chairperson/ Executive Vice Chairman & Whole Time Director/ Company Secretary & Compliance Officer who shall declare the results. The results declared along with the consolidated Scrutinizer's Report shall be hosted on the website of the Company viz. www.morarjee.com and on the website of NSDL viz. www.evoting.nsdl.com. The results shall simultaneously be communicated to the Stock Exchanges at www. bseindia.com and www.nseindia.com.

- 21. The Members can join the AGM in the VC/OAVM mode 15 minutes before and after the scheduled time of the commencement of the Meeting by following the procedure mentioned in the Notice. The facility of participation at the AGM through VC/OAVM will be made available for 1000 members on first come first served basis. This will not include large Shareholders (Shareholders holding 2% or more shareholding), Promoters, Institutional Investors, Directors, Key Managerial Personnel, the Chairperson of the Audit Committee, Nomination and Remuneration Committee and Stakeholders Relationship Committee, Auditors etc. who are allowed to attend the AGM without restriction on account of first come first served basis.
- 22. The attendance of the Members attending the AGM through VC/OAVM will be counted for the purpose of reckoning the quorum under Section 103 of the Companies Act, 2013.

THE INSTRUCTIONS FOR MEMBERS FOR REMOTE E-VOTING AND JOINING AGM ARE AS UNDER:-

The remote e-voting period begins on Sunday, 24th September, 2023 at 09:00 A.M. and ends on, Tuesday, 26th September, 2023 at 05:00 P.M. The remote e-voting module shall be disabled by NSDL for voting thereafter. The Members, whose names appear in the Register of Members / Beneficial Owners as on the record date (cut-off date) i.e. Wednesday, 20th September, 2023, may cast their vote electronically. The voting right of shareholders shall be in proportion to their share in the paid-up equity share capital of the Company as on the cut-off date, being Wednesday, 20th September, 2023,.

How do I vote electronically using NSDL e-Voting system?

The way to vote electronically on NSDL e-Voting system consists of "Two Steps" which are mentioned below:

Step 1: Access to NSDL e-Voting system

 A) Login method for e-Voting and joining virtual meeting for Individual shareholders holding securities in demat mode

In terms of SEBI circular dated December 9, 2020 on e-Voting facility provided by Listed Companies, Individual

shareholders holding securities in demat mode are allowed to vote through their demat account maintained with Depositories and Depository Participants. Shareholders are advised to update their mobile number and email Id in their demat accounts in order to access e-Voting facility.

Login method for Individual shareholders holding securities in demat mode is given below:

Type of shareholders	Login Method			
In dividual Shareholders h o l d i n g securities in demat mode with NSDL.	1. Existing IDeAS user can visit the e-Services website of NSDL Viz. https://eservices.nsdl.com either on a Personal Computer or on a mobile. On the e-Services home page click on the "Beneficial Owner" icon under "Login" which is available under 'IDeAS' section , this will prompt you			
	to enter your existing User ID and Password. After successful authentication, you will be able to see e-Voting services under Value added services. Click on "Access to e-Voting" under e-Voting services and you will be able to see e-Voting page. Click on company name or e-Voting service provider i.e. NSDL and you will be re-directed to e-Voting website of NSDL for casting your vote during the remote e-Voting period or joining virtual meeting & voting during the meeting.			
	 If you are not registered for IDeAS e-Services, option to register is available at https://eservices.nsdl. com. Select "Register Online for IDeAS Portal" or click at https:// eservices.nsdl.com/SecureWeb/ IdeasDirectReg.jsp 			
	3. Visit the e-Voting website of NSDL. Open web browser by typing the following URL: <u>https://www. evoting.nsdl.com/</u> either on a Personal Computer or on a mobile. Once the home page of e-Voting system is launched, click on the icon "Login" which is available under 'Shareholder/Member'			

section. A new screen will open.

Type of shareholders	Login Method	Type of shareholders	Login Method
In dividual Shareholders h o I d i n g securities in demat mode with CDSL	 You will have to enter your User ID (i.e. your sixteen digit demat account number hold with NSDL), Password/OTP and a Verification Code as shown on the screen. After successful authentication, you will be redirected to NSDL Depository site wherein you can see e-Voting page. Click on company name or e-Voting service provider i.e. NSDL and you will be redirected to e-Voting website of NSDL for casting your vote during the remote e-Voting period or joining virtual meeting & voting during the meeting 4. Shareholders/Members can also download NSDL Mobile App "NSDL Speede" facility by scanning the QR code mentioned below for seamless voting experience. NSDL Mobile App is available on App Store Google Play 1) Users who have opted for CDSL Easi / Easiest facility, can login through their existing user id and password. Option will be made available to reach e-Voting page without any further authentication. The users to login Easi /Easiest are requested to visit CDSL website www.cdslindia.com and click on login icon & New System Myeasi Tab and then user your existing my easi username & password. 2) After successful login the Easi / Easiest user will be able to see the e-Voting option for eligible companies where the evoting is in progress as per the information provided by company.On clicking the evoting. 	Individual Shareholders (holding securities in demat mode) login through their depository participants	 option, the user will be able to see e-Voting page of the e-Voting service provider for casting your vote during the remote e-Voting. period or joining virtual meeting & voting during the meeting. Additionally, there is also links provided to access the system of all e-Voting Service Providers, so that the user can visit the e-Voting service providers' website directly 3) If the user is not registered for Easi/Easiest, option to register is available at CDSL website www. cdslindia.com and click on login & New System Myeasi Tab and then click on registration option 4) Alternatively, the user can directly access e-Voting page by providing Demat Account Number and PAN No. from a e-Voting link available on www. cdslindia.com home page. The system will authenticate the user by sending OTP on registered Mobile & Email as recorded in the Demat Account. After successful authentication, user will be able to see the e-Voting option where the evoting is in progress and also able to directly access the system of all e-Voting Service Providers. You can also login using the login credentials of your demat account through your Depository Participant registered with NSDL/CDSL for e-Voting facility. upon logging in, you will be able to see e-Voting option, you will be redirected to NSDL/CDSL Depository site after successful authentication, wherein you can see e-Voting feature. Click on company name or e-Voting service provider i.e. NSDL and you will be redirected to e-Voting period or joining virtual meeting & voting during the meeting.

Important note: Members who are unable to retrieve User ID/ Password are advised to use Forget User ID and Forget Password option available at abovementioned website.

Helpdesk for Individual Shareholders holding securities in demat mode for any technical issues related to login through Depository i.e. NSDL and CDSL.

Login type	Helpdesk details
Individual Shareholders holding securities in	Members facing any technical issue in login can contact NSDL helpdesk by sending a request at evoting@nsdl. co.in or call at 022 - 4886 7000 and 022
demat mode with NSDL	- 2499 7000
Individual Shareholders holding securities in demat mode with CDSL	Members facing any technical issue in login can contact CDSL helpdesk by sending a request at helpdesk.evoting@ cdslindia.com or contact at toll free no. 1800 22 55 33

B) Login Method for e-Voting and joining virtual meeting for shareholders other than Individual shareholders holding securities in demat mode and shareholders holding securities in physical mode.

How to Log-in to NSDL e-Voting website?

- 1. Visit the e-Voting website of NSDL. Open web browser by typing the following URL: https://www.evoting.nsdl. com/ either on a Personal Computer or on a mobile.
- 2. Once the home page of e-Voting system is launched, click on the icon "Login" which is available under 'Shareholder/ Member' section.
- 3. A new screen will open. You will have to enter your User ID, your Password/OTP and a Verification Code as shown on the screen.

Alternatively, if you are registered for NSDL eservices i.e. IDEAS, you can log-in at https://eservices.nsdl.com/ with your existing IDEAS login. Once you log-in to NSDL eservices after using your log-in credentials, click on e-Voting and you can proceed to Step 2 i.e. Cast your vote electronically.

4. Your User ID details are given below :

Manner of holding shares i.e. Demat (NSDL or CDSL) or Physical	Your User ID is:	
a) For Members who hold	8 Character DP ID followed by 8	
shares in demat account	Digit Client ID	
with NSDL.	For example if your DP ID	
	is IN300*** and Client ID is	
	12****** then your user ID is	
	IN300***12******.	

b) For Members who hold	16 Digit Beneficiary ID
shares in demat account	For example if your Beneficiary
with CDSL.	ID is 12************************************
c) For Members holding shares in Physical Form.	EVEN Number followed by Folio Number registered with the company For example if folio number is 001*** and EVEN is 101456 then user ID is 101456001***

- 1. Password details for shareholders other than Individual shareholders are given below:
 - a) If you are already registered for e-Voting, then you can use your existing password to login and cast your vote.
 - b) If you are using NSDL e-Voting system for the first time, you will need to retrieve the 'initial password' which was communicated to you. Once you retrieve your 'initial password', you need to enter the 'initial password' and the system will force you to change your password.
 - c) How to retrieve your 'initial password'?
 - a) If you are using NSDL e-Voting system for the first time, you will need to retrieve the 'initial password' which was communicated to you. Once you retrieve your 'initial password', you need to enter the 'initial password' and the system will force you to change your password.
 - c) How to retrieve your 'initial password'?
 - (i) If your email ID is registered in your demat account or with the company, your 'initial password' is communicated to you on your email ID. Trace the email sent to you from NSDL from your mailbox. Open the email and open the attachment i.e. a .pdf file. Open the .pdf file. The password to open the .pdf file is your 8 digit client ID for NSDL account, last 8 digits of client ID for CDSL account or folio number for shares held in physical form. The .pdf file contains your 'User ID' and your 'initial password'.
 - (ii) If your email ID is not registered, please follow steps mentioned below in process for those shareholders whose email ids are not registered.
- 6. If you are unable to retrieve or have not received the " Initial password" or have forgotten your password:
 - a) Click on "Forgot User Details/Password?" (If you are holding shares in your demat account with NSDL or CDSL) option available on <u>www.evoting.nsdl.com</u>.

- b) "**Physical User Reset Password?**" (If you are holding shares in physical mode) option available on <u>www.</u> <u>evoting.nsdl.com</u>.
- c) If you are still unable to get the password by aforesaid two options, you can send a request at evoting@nsdl.
 co.in mentioning your demat account number/folio number, your PAN, your name and your registered address etc.
- Members can also use the OTP (One Time Password) based login for casting the votes on the e-Voting system of NSDL.
- 7. After entering your password, tick on Agree to "Terms and Conditions" by selecting on the check box.
- 8. Now, you will have to click on "Login" button.
- 9. After you click on the "Login" button, Home page of e-Voting will open.

Step 2: Cast your vote electronically and join AGM on NSDL e-Voting system.

How to cast your vote electronically and join General Meeting on NSDL e-Voting system?

- 1. After successful login at Step 1, you will be able to see all the companies "EVEN" in which you are holding shares and whose voting cycle and AGM is in active status.
- Select "EVEN" of company for which you wish to cast your vote during the remote e-Voting period and casting your vote during the AGM. For joining virtual meeting, you need to click on "VC/OAVM" link placed under "Join Meeting".
- 3. Now you are ready for e-Voting as the Voting page opens.
- 4. Cast your vote by selecting appropriate options i.e. assent or dissent, verify/modify the number of shares for which you wish to cast your vote and click on "Submit" and also "Confirm" when prompted.
- 5. Upon confirmation, the message "Vote cast successfully" will be displayed.
- 6. You can also take the printout of the votes cast by you by clicking on the print option on the confirmation page.
- 7. Once you confirm your vote on the resolution, you will not be allowed to modify your vote.

General Guidelines for shareholders

 Institutional shareholders (i.e. other than individuals, HUF, NRI etc.) are required to send scanned copy (PDF/ JPG Format) of the relevant Board Resolution/ Authority letter etc. with attested specimen signature of the duly authorized signatory(ies) who are authorized to vote, to the Scrutinizer by e-mail to divyeshvanpariya88@ gmail.com with a copy marked to evoting@nsdl.co.in. Institutional shareholders (i.e. other than individuals, HUF, NRI etc.) can also upload their Board Resolution / Power of Attorney / Authority Letter etc. by clicking on "Upload Board Resolution / Authority Letter" displayed under "e-Voting" tab in their login.

- 2. It is strongly recommended not to share your password with any other person and take utmost care to keep your password confidential. Login to the e-voting website will be disabled upon five unsuccessful attempts to key in the correct password. In such an event, you will need to go through the "Forgot User Details/Password?" or "Physical User Reset Password?" option available on www.evoting. nsdl.com to reset the password.
- 3. In case of any queries, you may refer the Frequently Asked Questions (FAQs) for Shareholders and e-voting user manual for Shareholders available at the download section of www.evoting.nsdl.com or call on.: 022 - 4886 7000 and 022 - 2499 7000 or send a request to Pallavi Mhatre - Senior Manager at evoting@nsdl.co.in

Process for those shareholders whose email ids are not registered with the depositories for procuring user id and password and registration of e mail ids for e-voting for the resolutions set out in this notice:

- 1. In case shares are held in physical mode please provide Folio No., Name of shareholder, scanned copy of the share certificate (front and back), PAN (self attested scanned copy of PAN card), AADHAR (self attested scanned copy of Aadhar Card) by email to corporatesecretarial@ ashokpiramalgroup.com.
- 2. In case shares are held in demat mode, please provide DPID-CLID (16 digit DPID + CLID or 16 digit beneficiary ID), Name, client master or copy of Consolidated Account statement, PAN (self attested scanned copy of PAN card), AADHAR (self attested scanned copy of Aadhar Card) to corporatesecretarial@ashokpiramalgroup.com. If you are an Individual shareholders holding securities in demat mode, you are requested to refer to the login method explained at step 1 (A) i.e. Login method for e-Voting and joining virtual meeting for Individual shareholders holding securities in demat mode.
- 3. Alternatively shareholder/members may send a request to evoting@nsdl.co.in for procuring user id and password for e-voting by providing above mentioned documents.
- 4. In terms of SEBI circular dated December 9, 2020 on e-Voting facility provided by Listed Companies, Individual shareholders holding securities in demat mode are allowed to vote through their demat account maintained with Depositories and Depository Participants.

Shareholders are required to update their mobile number and email ID correctly in their demat account in order to access e-Voting facility.

THE INSTRUCTIONS FOR MEMBERS FOR e-VOTING ON THE DAY OF THE AGM ARE AS UNDER:-

- 1. The procedure for e-Voting on the day of the EGM/AGM is same as the instructions mentioned above for remote e-voting.
- 2. Only those Members/ shareholders, who will be present in the EGM/AGM through VC/OAVM facility and have not casted their vote on the Resolutions through remote e-Voting and are otherwise not barred from doing so, shall be eligible to vote through e-Voting system in the EGM/AGM.
- 3. Members who have voted through Remote e-Voting will be eligible to attend the EGM/AGM. However, they will not be eligible to vote at the EGM/AGM.
- 4. The details of the person who may be contacted for any grievances connected with the facility for e-Voting on the day of the EGM/AGM shall be the same person mentioned for Remote e-voting.

INSTRUCTIONS FOR MEMBERS FOR ATTENDING THE AGM THROUGH VC/OAVM ARE AS UNDER:

- 1. Member will be provided with a facility to attend the AGM through VC/OAVM through the NSDL e-Voting system. Members may access by following the steps mentioned above for **Access to NSDL e-Voting system**. After successful login, you can see link of "VC/OAVM link" placed under **"Join meeting"** menu against company name. You are requested to click on VC/OAVM link placed under Join General Meeting menu. The link for VC/OAVM will be available in Shareholder/Member login where the EVEN of Company will be displayed. Please note that the members who do not have the User ID and Password for e-Voting or have forgotten the User ID and Password may retrieve the same by following the remote e-Voting instructions mentioned in the notice to avoid last minute rush.
- 2. Members are encouraged to join the Meeting through Laptops for better experience.
- 3. Further Members will be required to allow Camera and use Internet with a good speed to avoid any disturbance during the meeting.
- 4. Please note that Participants Connecting from Mobile Devices or Tablets or through Laptop connecting via Mobile Hotspot may experience Audio/Video loss due to Fluctuation in their respective network. It is therefore recommended to use Stable Wi-Fi or LAN Connection to mitigate any kind of aforesaid glitches.

- 5. Shareholders who would like to express their views/ have questions may send their questions in advance mentioning their name demat account number/folio number, email id, mobile number at corporatesecretarial@ ashokpiramalgroup.com. The same will be replied by the company suitably.
- 6. Shareholders who would like to express their views/ ask questions during the meeting may register themselves as a speaker by sending their request to corporatesecretarial@ashokpiramalgroup.com any time before 5:00 p.m. IST till Saturday, 23rd September, 2023, mentioning their name, demat account number/folio number, email id, mobile number. The shareholders who do not wish to speak during the AGM but have queries may send their queries to corporatesecretarial@ ashokpiramalgroup.com any time before 5:00 p.m. IST till Saturday, 23rd September, 2023, mentioning their name, demat account number/folio number, email id, mobile number. These queries will be replied by the company suitably by email.
- 7. Those shareholders who have registered themselves as a speaker will only be allowed to express their views/ask questions during the meeting.

EXPLANATORY STATEMENT PURSUANT TO SECTION 102 OF COMPANIES ACT, 2013

Item No. 3

In terms of provisions of Section 148 of the Companies Act, 2013 ('the Act') read with Rules made thereunder, the Company is required to appoint a Cost Auditor to conduct the audit of the cost records of the Company. On the recommendation of the Audit Committee, the Board of Directors of the Company at its meeting held on 29th May, 2023 appointed M/s. Phatak Paliwal & Co., as the Cost Auditors of the Company for the financial year 2023-24 at a remuneration of Rs. 1,50,000/- (Rupees One Lakh Fifty Thousand Only), exclusive of the applicable taxes and out of pocket expenses, if any. M/s. Phatak Paliwal & Co., have given their consent and eligibility letter for the said appointment.

In terms of provisions of Section 148 of the Act and Rule 14 of the Companies (Audit and Auditors) Rules, 2014, the aforesaid remuneration of Rs. 1,50,000/- (Rupees One Lakh Fifty Thousand Only) is subject to ratification by the members.

The Board recommends passing of the resolution appearing under the Item No.3 of the accompanying Notice as an **Ordinary Resolution.**

None of the Directors and Key Managerial Personnel of the Company or their respective relatives, is in any way concerned or interested, in the Resolution.

ANNEXURE - I

Details of Directors Seeking appointment/ re-appointment in the forthcoming Annual General Meeting [Pursuant to Regulation 26(4) and 36(3) of the SEBI (Listing Obligations & Disclosure Requirements) Regulations, 2015 read with clause 1.2.5 of the Secretarial Standard -2]

Name of the Director	Ms. Urvi A. Piramal
DIN	00044954
Designation /Category of Directorship	Non-Executive, Non Independent Director
Date of Birth (Age)	19th July, 1952 (71 years)
Date of first appointment on the Board of the Company	01.02.2005
Terms and Conditions of Appointment/	Re-appointment in terms of Section 152(6) of the Companies Act, 2013
Re-appointment	
Terms and Conditions of Appointment/	Brief resume with qualifications, experience and nature of expertise of Ms.
Re-appointment	Urvi A. Piramal is stated in the Directors' Profile section of the Corporate
	Governance Report
Remuneration to be paid	Eligible for sitting fees and commission, if any, as approved.
Remuneration last drawn	As mentioned in the Remuneration section of the Corporate Governance
	Report.
Relationship with other directors and key	Mother of Mr. Harshvardhan A. Piramal
Managerial Personnel Directorship in other companies as on	Peninsula Land Limited
31.03.2023	Morarjee Textiles Limited
	Highpoint Agro Star Private Limited
	Miranda Tools Private Limited
	HEM Infrastructure and Property Developers Private Limited
	Royalfeel Real Estate Development Private Limited
	Lifestar Mega Township Development Private Limited
	Peninsula Trustee Limited
	Peninsula Holdings and Investments Private Limited
	Peninsula Brookfield Trustee Private Limited
	Ashok Piramal Management Corporation Limited
Name of listed entities from which the	NIL
person has resigned in the past three	
years Chairman/ Member of the Committees of	Morarjee Textiles Limited
the Board of Directors as on 31.03.2023	Corporate Social Responsibility Committee – Chairperson
	Nomination and Remuneration Committee – Member
	Peninsula Land Limited
	Corporate Social Responsibility Committee – Chairperson
	Nomination and Remuneration Committee – Member
Number of Board Meetings	3 out of 4
attended during FY 2022-23	
Shareholding in the Company as	49,566
on 31.03.2023	

Directors' Report

Dear Shareholders,

Your Directors have pleasure in presenting their 28th Annual Report and the Audited Financial Statement for the Financial Year ended 31st March, 2023.

1) Financial Results

	(₹ in lakhs)			
Particulars	Standalone		Consolidated	
	Current	Previous	Current Year	Previous
	Year 31st	Year	31 st March,	Year
	March,	31 st March,	2023	31 st March,
	2023	2022		2022
Total Income	20,816	27,351	20,816	27,351
EBIDTA	(5,071)	723	(5,053)	723
Interest and				
Finance Expenses	7,960	7,246	7,960	7,246
Depreciation	2,233	2,289	2,233	2,289
Profit/ (Loss)				
before tax &				
Exceptional Item	(15,264)	(8,812)	(15,246)	(8,812)
Exceptional Item	(3,274)	-	(3,274)	-
Profit/ (Loss)				
before tax & after				
Exceptional Item	(18,538)	(8,812)	(18,520)	(8,812)
Current Tax & Tax				
of earlier years	4	-	4	-
Deferred Tax (Net				
of MAT credit				
Entitlement)	-	-	-	-
Profit/ (Loss) After				
Тах	(18,542)	(8,812)	(18,524)	(8,812)
Share in Profit/				
(Loss) of Joint				
Venture	-	-	(3)	(2)
Profit/ (Loss) for				
the year	(18,542)	(8,812)	(18,527)	(8,814)
Other				
Comprehensive				
Income (Net of				
Tax)	26	(12)	26	(12)
Total				
Comprehensive				
Income	(18,516)	(8,824)	(18,501)	(8,826)

Review of operations: (Rs. In Lakhs)

On Standalone basis, the total Income from operations of the Company was Rs. 20,816 lakhs as against Rs. 27,351 lakhs in the previous year. The EBIDTA of the Company for current year was Rs.(5,071) lakhs as against Rs. 723 lakhs in previous year. The Company incurred a loss of Rs.15,264 lakhs from

ordinary activities before tax in the current year as against a loss of Rs. 8,812 lakhs in the previous year. After providing for Exceptional Item and for tax the Company reported a Total Comprehensive Loss of Rs.18,516 lakhs for the year ended 31st March, 2023 as against Loss of Rs. 8,824 lakhs for the Financial Year ended 31st March, 2022.

On Consolidated basis, the total Income from operations of the Company was Rs. 20,816 lakhs as against Rs. 27,351 lakhs for the previous year. The Company has incurred a loss before tax of Rs. 15,246 lakhs, from ordinary activities before tax in the current year as against a loss of Rs. 8,812 lakhs previous year. After providing for Exceptional Item and for tax and after share in loss of Joint Ventures, the Company reported a Total Comprehensive Loss of Rs. 18,501 lakhs for the Financial Year ended 31st March, 2023 as against that of Rs. 8,826 lakhs for the Financial Year ended 31st March, 2022.

2) Performance of Joint Venture Companies

The Company has only one Joint Venture Company viz. Morarjee Castiglioni (India) Private Limited (50%).

A Statement containing the salient features of the Financial Statements of said Joint Ventures is annexed in the prescribed Form AOC-1 to this Report as "Annexure -1".

A policy on material subsidiaries has been formulated and hosted on the website of the Company at www. morarjee.com.

3) Share Capital

During the financial year 2022-23, there was no change in the Share Capital of the Company. The Company has neither issued any shares nor has granted neither any stock Options nor any Sweat Equity Shares during the year.

4) Dividend and Reserve

In view of losses incurred, your Directors do not recommend any dividend for the year under review. The details of reserves and surplus are provided in Note No. 14 of the notes to the standalone financial statements.

5) Deposits / Loans from Directors

The Company has neither accepted nor has renewed any deposits during the year. Your Company has not accepted any deposit or any loan from the directors during the year under review.

6) Particulars of Loans, Guarantee or Investments

During the year under review, the Company has not made any investments, advanced any loans or provided any guarantee falling under Section 186 of the Companies Act, 2013 ("the Act").

7) State of Company's Affairs and business Review

The details of the Company's affairs including its operations are more specifically given in the Management Discussion and Analysis Report, which is given in this Annual Report.

8) Corporate Social Responsibility ("CSR")

During the Financial Year 2022-23, the Company was not under any statutory obligation to make any contribution towards the Corporate Social Responsibility activities.

Section 135 of the Companies Act, 2013 and rules made thereunder are not applicable to the Company for the financial year 2022-2023. Hence, the detailed reports of CSR is not attached with this Annual Report.

The constitution of the CSR Committee and its terms of reference are more particularly stated in the Corporate Governance Report which forms a part of this Annual Report. CSR Policy of the Company is available on Company's website at www.morarjee.com.

9) Business Risk Management

The Company has formulated and implemented a Risk Management policy in accordance with the provisions of the Act and Regulation 17(9) of the SEBI (Listing Obligations and Disclosure Requirements) Regulations, 2015 ("Listing Regulations") in order to address the business risks associated with the Company. The Company periodically reviews the risk management practices and actions deployed by the management with respect to the identification, impact assessment, monitoring, mitigation and reporting of key risks while trying to achieve its business objectives.

10) Internal Financial Control System and their adequacy

Your Company has an Internal Control System commensurate with the size, scale and complexity of its operations and well-documented procedures for various processes which are periodically reviewed for changes warranted due to business needs. The Internal Auditor continuously monitors the efficiency of the internal controls/ compliance with the objective of providing to Audit Committee and the Board of Directors, an independent, objective and reasonable assurance of the adequacy and effectiveness of the organisation's risk management, control and governance processes. This system of internal control facilitates effective compliance of Section 138 of the Act and the Listing Regulations. To maintain its objectivity and independence, the Internal Auditor reports to the Chairman of the Audit Committee. The Internal Auditor monitors and evaluates the efficiency and adequacy of the internal control system with reference to the Financial Statement. Based on the report of internal auditor, process owners undertake corrective actions in their respective areas and thereby strengthen the controls. Significant audit observations and corrective actions thereon are presented to the Audit Committee. During the year under review, no reportable material weakness in the operation was observed. Regular audit and review processes ensure that such systems are reinforced on an ongoing basis.

11) Vigil Mechanism/ Whistle Blower Policy

The Vigil Mechanism/Whistle Blower Policy has been put in place for the Directors and Employees to report their genuine concerns about unethical behaviour, actual or suspected fraud or violation of the Company's Code of Conduct. The mechanism provides for adequate safeguards against the victimization of directors and employees who avail of the mechanism. Directors and employees may make protected disclosure under the policy to the Compliance Committee constituted by the Company to administer the internal code of business conduct. In exceptional cases, directors and employees have direct access to the Chairman of the Audit Committee. Further, no personnel have been denied access to the Compliance Committee/Chairman of the Audit Committee.

No complaints were received under whistle blower mechanism during the year under review.

12) Directors and Key Managerial Personnel

During the year under review, on the recommendation of the Nomination and Remuneration Committee, the Board of Directors has re-appointed Mr. Harshvardhan A. Piramal (DIN: 00044972) as an Executive Vice Chairman & Whole Time Director for further period of Five years w.e.f.1st April, 2022 pursuant to Sections 149, 150, 152 and 161 of the Act and the rules made thereunder. The re-appointment of Mr. Harshvardhan A. Piramal (DIN: 00044972) is approved by the shareholders of the Company by way of postal ballot conducted on 07th April, 2022.

Due to other pressing engagements/commitments, Mr. Mahesh S. Gupta (DIN: 00046810) – Non-Executive Director of the Company has resigned from the Company w.e.f. 12th April, 2023.

In accordance with the provisions of the Companies Act, 2013 and the Articles of Association of the Company, Ms. Urvi A. Piramal (DIN: 00044954) is retiring by rotation at

the forthcoming AGM and being eligible, she has been recommended for re-appointment by the Board.

A statement regarding opinion of the Board with regard to integrity, expertise and experience (including the proficiency) of the independent directors appointed during the year is provided in the Report on Corporate Governance which forms part of this Annual Report.

All the Independent Directors of your company have given declarations that they meet the criteria of Independence laid down under Section 149(6) of the Act and the Listing Regulations.

The Company has complied with the requirements of having Key Managerial Personnel as per the provisions of Section 203 of the Act.

13) Remuneration Policy

In compliance with Section 178(3) of the Act and Regulation 19(3) of the Listing Regulations and on the recommendation of the Nomination and Remuneration Committee, the Board framed a Policy relating to the selection and appointment of Directors, Key Managerial Personnel, Senior Management and their remuneration.

The Policy includes criteria for determining qualifications, positive attributes and independence of a director and other matters. The functions of the Nomination and Remuneration Committee are disclosed in the Corporate Governance Report, which forms part of the Annual Report.

The policy on the appointment of a person as Director and evaluation of Director and Senior Management Personnel of the Company is available on Company's website at www.morarjee.com.

14) Performance Evaluation

Pursuant to Regulation 17 of the Listing Regulations read with Schedule IV of the Act, a formal evaluation of Board's performance and that of its Committees and individual directors had been done. Directors were circulated structured performance evaluation forms on various heads and they have provided their inputs on the same. Based on feedback, an evaluation Report was prepared and forwarded to the Chairperson and the respective Director to maintain the confidentiality of the Report.

The Independent Directors at their meeting held on 8th February 2023 evaluated performance of the Chairperson, non-independent directors of the Company.

The Directors expressed their satisfaction with the evaluation process.

15) Meetings of the Board

Four meetings of the Board of Directors were held during the financial year 2022-23 and the gap between two consecutive board meetings was within the statutory limit. The details of the number of meetings held and attended by each Director are provided in the Corporate Governance Report, which forms part of this Annual Report.

16) Committees of the Board

The details of all the Committees of the Board along with their terms of reference, composition and meetings held during the year, are provided in the Report on Corporate Governance which forms part of this Annual Report.

17) Directors' Responsibility Statement

Pursuant to Section 134(5) of the Act, we hereby state that:

- in the preparation of the annual accounts, the applicable accounting standards have been followed along with proper explanation relating to material departures, if any;
- ii) your Directors have selected such accounting policies and applied them consistently and made judgments and estimates that are reasonable and prudent so as to give a true and fair view of the state of affairs of the Company as at 31st March, 2023 and its loss for the year ended on that date;
- iii) your Directors have taken proper and sufficient care towards the maintenance of adequate accounting records in accordance with the provisions of the Act, for safeguarding the assets of the Company and for preventing and detecting fraud and other irregularities;
- iv) your Directors have prepared the annual accounts for the year ended 31st March, 2023 on a going concern basis;
- v) your Directors have laid down internal financial controls to be followed by the Company and that such internal financial controls are adequate and were operating effectively;
- vi) your Directors have devised proper systems to ensure compliance with the provisions of all applicable laws and that such systems were adequate and operating effectively.

18) Related Party Transactions ("RPTs")

The RPTs entered into by the Company during the Financial Year 2022-23 were on an arm's length basis

and in the ordinary course of business and none of them were material. The Form AOC-2 for RPTs is enclosed as "Annexure - 2".

All the RPTs by considering their nature were placed before the Audit Committee for its approval, the committee had granted its prior approval/omnibus approvals as the case may be and ratified few transactions which were not material and on arm's length basis and at market price as per provisions of the Companies Act, 2013 and SEBI (Listing Obligations and Disclosure Requirements) Regulations, 2015. The Audit Committee reviewed, on a quarterly basis, RPTs entered into by the Company to which prior /omnibus approval was granted by the Committee. The Company has framed a policy on RPTs for the purpose of identification, approval and monitoring of such transactions.

The policy on RPTs is hosted on the Company's website at www.morarjee.com.

19) Auditors and their reports

A. Statutory Auditors & Auditors Report

M/s. Haribhakti & Co. LLP, Chartered Accountants, Mumbai (Firm Registration Number 103523W/ W100048), were re-appointed as Statutory Auditors of the Company at the 27th Annual General Meeting held on 25th August, 2022 to hold office for a period of consecutive five years i.e. till the conclusion of the 32nd Annual General Meeting.

The Auditors' Report furnished by M/s. Haribhakti & Co. LLP, Chartered Accountants, Mumbai on the financial statements for the financial year ended 31st March, 2023 contains the following observations:

Qualification is with respect to Going Concern, the impact of which is presently not ascertainable.

Management Response : Please refer Note 46 to the Standalone Ind AS Financial Statement, which is self explanatory.

There have been no instances of fraud reported by the Auditors under Section 143(12) of the Act and Rules framed thereunder either to the Company or to the Central Government.

B. Cost Auditors

Pursuant to Section 148 of the Act and on the recommendation of the Audit Committee, M/s. Phatak Paliwal & Co., Cost Accountants (Firm Registration Number 000105), were appointed by the Board as the Cost Auditors of the Company for

the financial year 2023-24 at a remuneration of Rs. 1,50,000/- (Rupees One Lakh Fifty Thousand only), exclusive of applicable taxes subject to ratification by the members at the AGM. The requisite resolution for ratification of remuneration of Cost Auditors by the shareholders has been set out in the Notice of AGM. M/s. Phatak Paliwal & Co. provided a certificate to the Company certifying their independence and arm's length relationship with the Company in accordance with the provisions of the Act.

C. Secretarial Audit

Pursuant to Section 204 of the Act read with the Companies (Appointment and Remuneration of Managerial Personnel) Rules, 2014, the Company has obtained the Secretarial Audit Report for the financial year ended 31st March, 2023 from M/s. Kala Agarwal, Company Secretary in practice and same is annexed as "Annexure – 3" to this Report. The Secretarial Audit Report does not contain any qualification, reservations or adverse remarks.

20) Corporate Governance Report and Management Discussion and Analysis Report

The Corporate Governance Report on compliance of the conditions of Corporate Governance as stipulated in the Listing Regulations and the Management Discussion & Analysis Report forms an integral part of this annual report.

21) Corporate Governance details as required under Schedule V of the Companies Act, 2013

The disclosures to be mentioned in pursuance of Section II of Part II of Schedule V of the Act have been mentioned in the Corporate Governance Report.

22) Compliance of Secretarial Standards

The Company has complied with the applicable Secretarial Standards during the year.

23) Particulars of Employees

The information required pursuant to Section 197 of the Act read with Rule 5 of the Companies (Appointment and Remuneration of Managerial Personnel) Rules, 2014 in respect of employees of the Company, will be provided on request. In terms of Section 136 of the Act, the reports and accounts are being sent to the shareholders and others entitled thereto, excluding the said information which will be made available for inspection by the shareholders in electronic mode, up to the date of AGM. Members can inspect the same by sending an email to the Company Secretary in advance at corporatesecretarial@ashokpiramalgroup.com.

24) Energy Conservation and Technology absorption, Foreign Exchange Earnings and Outgo

The information pertaining to conservation of energy and technology absorption as required under Section 134 (3)(m) of the Companies Act, 2013 read with Rule 8(3) of the Companies (Accounts) Rules, 2014 is furnished in "Annexure - 4" to this report.

The total Foreign Exchange Inflow was Rs. 4675.76 lakhs and Outflow was Rs. 197.93 lakhs during the year under review.

25) Significant and Material Orders

There were no significant and material orders passed by any Regulators or Courts or Tribunals during the year ended 31st March, 2023 impacting the going concern status and Company's operations in future.

26) Prevention of Sexual Harassment of Women at workplace

The Company has zero tolerance towards sexual harassment at workplace and has adopted a policy to abide by letter and spirit requirements of the Sexual Harassment of Women at Workplace (Prevention, Prohibition and Redressal) Act, 2013 and the Rules made thereunder. The Company has Internal Complaints Committee (ICC) at Group level to redress the complaints of sexual harassment. During the year, Company has not received any complaint of sexual harassment.

Disclosures in relation to the Sexual Harassment of Women at Workplace (Prevention, Prohibition and Redressal) Act, 2013:

number of complaints filed during the financial year		
number of complaints disposed of during the financial year	Nil	
number of complaints pending as on end of the financial year	Nil	

27) Maintenance of Cost Records

The provisions of sub-section (1) of Section 148 of the Companies Act, 2013 pertaining to the maintenance of cost records are applicable to the Company and accordingly such accounts and records are made and maintained by the Company.

28) Material Changes and Commitments affecting the financial position of the company

There has been no material change/commitment affecting the financial position of the Company during the period from the end of the financial year on 31st March, 2023 to the date of this Report except filling of petition by Operational/ Financial Creditors with the Hon'ble National Company Law Tribunal under CIRP and during the year under review, the workers at the factory plant of the Company, due to some operational difficulties resorted to Strike for few days and later with effect from 17th April, 2023, as the operation difficulties increased more, again called out strike which is continuing as on date. There has been no change in the nature of business of the Company.

29) Annual Return

Pursuant to the provisions of Sections 134(3)(a) and 92(3) of the Act read with Rule 12(1) of the Companies (Management and Administration) Rules, 2014, Annual Return as on 31st March, 2023, is placed on the website of the Company at www.morarjee.com

30) Details of proceedings under the Insolvency and Bankruptcy Code, 2016

During the financial year under review, in view of the account of the Company becoming Non-Performing Assets (NPA) with the lenders, the following petitions have been filed under Section 7 of the Insolvency and Bankruptcy Code, 2016 before National Company Law Tribunal, Mumbai Bench, to initiate the Corporate Insolvency and Resolution process.

- (i) Axis Bank Limited, financial creditor, has filed on 25th November, 2022.
- Solitex Chem, operational creditor, has filed on 19th August, 2022.
- (iii) Ramanand Kidarnath International, operational creditor has filed on 4 th May, 2023.

31) Valuation of Assets

During the financial year under review, there was no instance of one-time settlement of loans/ financial assistance taken from Banks or Financial Institutions, hence the Company was not required to carry out valuation of its assets for the said purpose.

32) Acknowledgements

Your directors gratefully acknowledge the support and cooperation received from various departments of the Central and State governments, members, business associates, analysts, banks, financial institutions, customers, distributors and suppliers, business partners and other stakeholders of the Company and also convey a sense of high appreciation to all the employees of the Company for their hard work, dedication, continued commitment and contribution.

> On behalf of the Board For **Morarjee Textiles Limited**

> > -/Sd Urvi A. Piramal Chairperson DIN 00044954

Date: 29th May, 2023 Place: Mumbai

-
Pe
XU
Ð
2
<

AOC - 1

Statement containing salient features of the financial statement of subsidiaries/associate companies/joint ventures

(Pursuant to first proviso to sub-section (3) of section 129 read with rule 5 of Companies (Accounts) Rules, 2014)

Part A - Subsidiaries

No. subsidiary Period currency capital / & surplus assets (Excluding Share (Includes before for taxa- taxation Dividend hol Contribu- Contribu- Contribu- capital and Reserves & Other taxation tion no tion tion Surplus No Surplus Income) no	Sr.	Name of the	Reporting	Reporting	Share	Reserves	Total	Total Liabilities	Investments	Turnover	Profit	Provision Pr	ofit after	Proposed ⁶	% of Share	Remarks
- capital and Reserves & Other taxation Surplus Income)	No.	subsidiary	Period	currency	capital /		assets	(Excluding Share		(Includes	before	for taxa-	taxation	Dividend	holding	
Surplus)					Contribu-			capital and Reserves &		Other	taxation	tion				
					tion			Q		Income)						

Not Applicable

Notes :

Names of the Subsidiaries which are yet to commence operation: NIL

2. Names of Subsidiaries which have been liquidated or sold during the year: NIL

Part B: Associates and Joint Ventures

Statement pursuant to Section 129 (3) of the Companies Act, 2013 related to Associate Companies and Joint Ventures

(₹ in lakhs)	Remarks			Joint Venture
	Profit / Loss for the year	Amount of Investment Extent of Description Reason why the Networth attributable Considered in Not Considered in Associates /Joint Holding % of how there associate/joint to Shareholding as per Vensolidation Consolidation Venture is significant venture is not latest audited Balance Latest audited Balance		(2.61)
		Reason why the Networth attributable associate /joint to Shareholding as per venture is not latest audited Balance	Sheet	43.90
	ny on the year end	Reason why the associate /joint venture is not	consolidated	1
	ld by the compar	Description of how there is significant	Influence	50% Shareholding
	Ventures he	Extent of Holding %		
	Shares of Associate/Joint Ventures held by the company on the year end	No. of Amount of Investment shares in Associates /Joint Venture		64.10
	S	No. of Shares		10,00,000
		No. of Latest audited Shares balance sheet		31-Mar-23 10,00,000
		Sr. Name of Associates/Joint No. Ventures		Morarjee Castiglioni (India) Private Ltd.
		Sr. No.		-

Notes :

1. Names of Associates or Joint Ventures which are yet to commence operation: NIL

Names of Associates or Joint Ventures which have been liquidated or sold during the year: NIL 5.

ċ ē

For and on behalf of Board of Directors	of Directors	
Urvi A. Piramal	Harshvardhan A. Piramal	Amresh Narayan
(DIN: 00044954)	(DIN: 00044972)	(DIN:09302625)
Chairperson	Executive Vice Chairman	WTD & CEO
Alpana Chinai	Devesh Dadheech	Naveen Kumar Dadi
(DIN 00136144)	(DIN:01656629)	Chief Financial Officer
Director	Director	
Date: 29 th May, 2023		

Place: Mumbai

Archit Jayakar DIN: 01904013) Director

Lt. Gen. A. K. Singh (DIN 07698288) Company Secretary & Compliance Officer

Nishthi H. Dharmani

Director

16 | Morarjee Textiles Limited

Annexure - 2 Form No. AOC - 2

(Pursuant to Clause (h) of Sub-section (3) of Section 134 of the Companies Act, 2013 and Rule 8 (2) of the Companies (Accounts) Rules, 2014)

Form for disclosure of particulars of contracts/arrangements entered into by the company with related parties referred to in Sub-section (1) of Section 188 of the Companies Act, 2013 including certain arm's length transactions under third proviso thereto

1.	Deta	ails of contracts or arrangements or transactions not at arm's length basis:	
	(a)	Name(s) of the related party and nature of relationship	
	(b)	Nature of contracts/arrangements/transactions	
	(c)	Duration of the contracts / arrangements/transactions	
	(d)	Salient terms of the contracts or arrangements or transactions including the value, if any	Not Applicable
	(e)	Justification for entering into such contracts or arrangements or transactions	
	(f)	Date(s) of approval by the Board	
	(g)	Amount paid as advances, if any	
	(h)	Date on which the special resolution was passed in general meeting as required under first proviso to section 188	
2.	Deta	ails of material contracts or arrangement or transactions at arm's length basis:	
	(a)	Name(s) of the related party and nature of relationship	
	(b)	Nature of contracts/arrangements/transactions	
	(c)	Duration of the contracts / arrangements/transactions	Not Applicable
	(d)	Salient terms of the contracts or arrangements or transactions including the value, if any	
	(e)	Date(s) of approval by the Board, if any	
	(f)	Amount paid as advances, if any	

For and on behalf of Morarjee Textiles Limited

Date: 29th May, 2023 Place: Mumbai Sd/-**Urvi A. Piramal** Chairperson

Annexure - 3 Form No. MR-3

Secretarial Audit Report

For The Financial Year Ended on 31st March, 2023

[Pursuant to Section 204(1) of the Companies Act, 2013 and Rule No. 9 of the Companies (Appointment and Remuneration of Managerial Personnel) Rules, 2014]

To,

The Members,

Morarjee Textiles Limited

Peninsula Corporate Park, Unit 5, Ground Floor, Tower 1, Wing B, Ganpatrao Kadam Marg, Lower Parel, Mumbai 400013

We have conducted the Secretarial Audit of the compliance of applicable statutory provisions and the adherence to good corporate practices by Morarjee Textiles Limited (hereinafter called the 'Company'). Secretarial Audit was conducted in a manner that provided us a reasonable basis for evaluating the corporate conducts/statutory compliances and expressing our opinion thereon.

Based on our verification of the Company's books, papers, minute books, forms and returns filed and other records maintained by the Company and also information provided by the Company, its officers, agents and authorized representatives during the conduct of secretarial audit, We hereby report that in our opinion, the Company has during the audit period covering the financial year ended on 31st March, 2023 complied with the statutory provisions listed hereunder and also that the Company has proper Boardprocesses and compliance mechanism in place to the extent, in the manner and subject to the reporting made hereinafter:

We have examined the books, papers, minute books, forms and returns filed and other records maintained by Morarjee Textiles Limited for the financial year ended on 31st March, 2023 according to the provisions of:

- (i) The Companies Act, 2013 (the Act) and the Rules made thereunder:
- (ii) The Securities Contracts (Regulation) Act, 1956 ('SCRA) and the Rules made thereunder;
- (iii) The Depositories Act, 1996 and the Regulations and Bye-laws framed thereunder;
- (iv) Foreign Exchange Management Act, 1999 and the Rules and Regulations made thereunder to the extent of Foreign Direct Investment, Overseas Direct Investment and External Commercial Borrowings; Not Applicable
- (v) The Regulations and Guidelines prescribed under the Securities and Exchange Board of India Act, 1992 ('SEBI Act') viz.:

- (a) SEBI(Substantial Acquisition of Shares and Takeovers) Regulations, 2011;
- (b) SEBI(Prohibition of Insider Trading) Regulations, 2015;
- (c) SEBI(Issue of Capital and Disclosure Requirements) Regulations, 2009; (Not applicable during the FY 2022-23)
- (d) SEBI(Share Based Employee Benefits) Regulations, 2014;(Not applicable during the FY 2022-23);
- (e) SEBI(Issue and Listing of Debt Securities) Regulations. 2008; (Not applicable during the FY 2022-23)
- (f) SEBI(Registrars to an Issue and Share Transfer Agents) Regulations, 1993 regarding the Companies Act and dealing with client;
- (g) SEBI(Delisting of Equity Shares) Regulations, 2009; (Not applicable during the FY 2022-23)
- (h) SEBI(Buy Back of Securities) Regulations, 1998; (Not applicable during the FY 2022-23) and
- (i) SEBI(Listing Obligations and Disclosure Requirements) Regulations, 2015
- (vi) Other Laws specifically applicable to the Company, namely:
 - 1. Contract Labour (Regulation and Abolition) Act, 1970
 - 2. Maharashtra Fire Prevention and Life Safety Measures Act, 2006
 - 3. Private Security Agencies (Regulation) Act, 2005
 - 4. The Maharashtra Private Security Guards (Regulation of Employment and Welfare) Act, 1981
 - 5. The Maharashtra Shops & Establishment Act, 1948
 - 6. Contract Labour (Regulation and Abolition) Central Rules, 1971
 - 7. Maharashtra Contract Labour (Regulation and Abolition) Rules, 1971
 - 8. Income Tax Act, 1961
 - 9. Hank Yarn Packing Notification, 2000
 - 10. Air (Prevention and Control of Pollution) Act, 1981
 - 11. Batteries (Management and Handling) Rules, 2001
 - 12. E waste (Management and Handling) Rules, 2011

18 | Morarjee Textiles Limited

- 13. Environment (Protection) Act, 1986
- 14. Environment (Protection) Rules, 1986
- 15. Environment (Protection) second Amendment Rules, 2002 – Diesel Generator (DG) Sets Rules
- 16. Hazardous wastes (Management, Handling and Transboundary Movement) Rules, 2008
- 17. Maharashtra Air (Prevention and Control of Pollution) Rules, 1983
- 18. Maharashtra Plastic Carry Bags Rules, 2006
- 19. Maharashtra Water (Prevention and Control of Pollution) Rules, 1983
- 20. Manufacture, Storage and import of Hazardous Chemical Rules, 1981
- 21. Pollution Control Consent
- 22. Water (Prevention and Control of Pollution) Act, 1974
- 23. Water (Prevention and Control of Pollution) Cess Rules, 1978
- 24. Master Circular on Direct Investment by Residents in Joint Venture (JV) / Wholly Owned Subsidiary (WOS) Abroad (Master Circular Number 11/ 2013-2014)
- 25. Boiler Act, 1923
- 26. Boiler Regulation, 1950
- 27. Explosives Act, 1884
- 28. Explosives Rules, 2008
- 29. Gas Cylinder Rules, 2004
- 30. Indian Electricity Rules, 1956
- 31. Legal Metrology Act, 2009
- 32. Maharashtra Fire Prevention and Life Safety Measures Act, 2006
- 33. Petroleum Act, 1934
- 34. Petroleum Rules, 2002
- 35. The Solvent, Raffinate and Slop (Acquisition, sale, storage and Prevention of use in Automobile) Order, 2000
- 36. Trade Marks Act, 1999
- 37. Apprentices Act, 1961
- 38. Child labour (Prohibition and Regulation) Act, 1986
- 39. Employees' State Insurance Act, 1948
- 40. The Employees' Compensation Act, 1923
- 41. Employees' State Insurance (General) Regulations, 1950
- 42. Employment Exchanges (Compulsory Notification of Vacancies) Act, 1959
- 43. Equal Remuneration Act, 1976
- 44. Factories Act, 1948
- 45. Maharashtra Factories Rules, 1963
- 46. Maharashtra Labour Welfare Fund Act, 1953

- 47. Maharashtra State Tax on Professions, Trades, Calling and Employments Rules, 1975.
- 48. Maharashtra Workmen's Minimum House Rent Allowance Act, 1983
- 49. Maternity Benefit Act, 1961
- 50. Minimum Wages Act, 1948
- 51. Payment of Bonus Act, 1965
- 52. The Employees' Provident Fund Scheme, 1952
- 53. The Payment of Bonus Rules, 1975
- 54. The Payment of Gratuity Act, 1972
- 55. Weekly Holidays Act, 1942
- 56. The Sexual Harassment of Women at Workplace (Prevention, Prohibition and Redressal) Act, 2013
- 57. The Central Goods And Services Tax Act, 2017
- 58. Maharashtra Goods and Services Tax Act, 2017

We have also examined compliance of Secretarial Standards issued by The Institute of Company Secretaries of India.

During the year under review, the Company has complied with the provisions of the Act, Rules, Regulations, Guidelines, Standards, etc. mentioned above.

We further report that

The Board of Directors of the Company is duly constituted with proper balance of Executive Directors, Non-Executive Directors and Independent Directors.

Adequate notice is given to all directors to schedule the Board Meetings, agenda and detailed notes on agenda were sent at least seven days in advance, and a system exists for seeking and obtaining further information and clarifications on the agenda items before the meeting and for meaningful participation at the meeting.

All the Board/Committee decisions are taken unanimously.

We further report that there are adequate systems and processes in the Company commensurate with the size and operations of the Company to monitor and ensure compliance with applicable Laws, Rules, Regulations and Guidelines.

Sd/-

Kala Agarwal Practising Company Secretary C P No.: 5356 UDIN: F005976E000433392

Place: Mumbai Date: 29th May, 2023

Note: This report is to be read with our letter of even date which is annexed as 'ANNEXURE A' and forms an integral part of this report.

'ANNEXURE A'

To, The Members, **MORARJEE TEXTILES LIMITED** Peninsula Corporate Park, Unit 5, Ground Floor, Tower 1, Wing B, Ganpatrao Kadam Marg, Lower Parel Mumbai 400013

Our report of even date is to be read along with this letter.

- 1. Maintenance of secretarial record is the responsibility of the management of the Company. Our responsibility is to express an opinion on these secretarial records based on our audit.
- 2. We have followed the audit practices and processes as were appropriate to obtain reasonable assurance about the correctness of the contents of the Secretarial records. The verification was done on test basis to ensure that correct facts are reflected in secretarial records. We believe that the processes and practices, we followed provide a reasonable basis for our opinion.
- 3. We have not verified the correctness and appropriateness of financial records and Books of Accounts of the Company.
- 4. Wherever required, we have obtained the Management representation about the compliance of Laws, Rules and Regulations and happening of events etc.
- 5. The compliance of the provisions of Corporate and other applicable Laws, Rules and Regulations, Standards is the responsibility of management. Our examination was limited to the verification of procedures on test basis
- 6. The Secretarial Audit Report is neither an assurance as to the future viability of the Company nor of the efficacy or effectiveness with which the Management has conducted the affairs of the Company.

Sd/-

Kala Agarwal Practising Company Secretary C P No.: 5356 UDIN: F005976E000433392

Place: Mumbai

Date: 29th May, 2023

Annexure – 4

Details of Conservation of Energy, technology absorption, foreign exchange earnings and outgo.

A. Conservation of Energy :

(i) The steps taken or impact on conservation of energy

New pipeline laid for interconnection of Unit -1/2 with Unit -3 Compressed Air distribution System and on account of optimization of compressed air by running lower no of compressors for the same demand resulted in saving of 972000 KWH annually.

(ii) Total energy consumption

As per Form A attached

B. Technology absorption :-

- (i) The efforts made towards technology absorption:-
 - Boiler feed water low-level indicator with alarm incorporated at the tank for avoiding operation failure and accident
 - Smoke detector sensors & CCTV cameras are incorporated at all zones of unit-3 spinning compactor ducting for the prevention of fire incidences.
 - In-house repaired CRP without any support from OEM and achieved 100% results. Earlier CRP was running with an output of 22 Baume which gradually reduced to 7 Baume. After repair, we have set 32 Baume and it is running normally with the desired output.
 - Modification in boiler house APC system Increased the Filtration area of Bag filters by 30 %. By the addition of filter bags has resulted in the reduction of the stack emissions further.
- (ii) The benefit derived as a result of above efforts.
 - Improvement in quality and productivity.
 - Cost reduction
 - Energy conservation.
- (iii) In case of imported technology (imported during the last three years reckoned from the beginning of the financial year

a.	Technology Imported	: NIL
b.	Whether the technology is fully absorbed	: Not Applicable
c.	If not fully absorbed, areas where absorption has not taken place, and reasons thereof.	: Not Applicable

C. The expenditure incurred on Research and Development

	(Rs.in lakhs)
(a) Capital	-
(b) Recurring	61.94
(c) Total	61.94
(d) Total R&D expenditure as a percentage of total turnover	0.30%

ANNEXURE 'A'

Form of disclosure of particulars with respect to conservation of energy

		Units	This Year 31.03.2023	This Year 31.03.2022
A)	Power & Fuel			
1	Electricity			
	a) Purchased Units	Lacs Kwhs.	309.92	476.34
	Total Cost	Rs. Lakhs	2,950.91	3,144.25
	Rate/Unit	Rupees	9.52	6.60
	b) Own Generation			
	I) Through Diesel Generator			
	Units	Lacs Kwhs.	0.016	0.03
	Unit per Itr.of Diesel oil	Kwhs.	3.50	3.57
	Cost/Unit (Diesel Oil Only)	Rupees	28.00	34.40
	Total Cost of Diesel	Rs. Lakhs	0.44	0.91
2	Coal (slack coal for Boiler)			
	Quantity	M.T.	12,574.60	15652.74
	Total Cost	Rs. Lakhs	983.63	887.21
	Average rate per M.T.	Rupees	7,822.36	5668.08
3	Furnace Oil			
	Quantity	K.ltrs.	-	-
	Total Amount	Rs. Lakhs	-	-
	Average rate per K.Ltr.	Rupees	-	-

In view of composite nature of its Textile Business, it is not possible to express the consumption of power & fuel per unit of production.

For and on behalf of **Morarjee Textiles Limited**

-/Sd Chairperson

Place: Mumbai

Date: 29th May, 2023

Corporate Governance

The Directors present the Company's Report on Corporate Governance for the financial year ended 31st March, 2023

1. COMPANY'S PHILOSOPHY ON CODE OF GOVERNANCE

The philosophy of governance has been deeply rooted in the culture of Morarjee Textiles Limited (hereinafter referred to as "the Company"). Besides complying with the mandatory provisions of SEBI (Listing Obligations and Disclosure Requirements) Regulations, 2015 as amended from time to time (hereinafter referred as "Listing Regulations"), your Company adopted various practices and set responsible standards of business. Your Company endeavors to improve upon aspects like transparency, professionalism, accountability and fair disclosures, on an ongoing basis and takes necessary steps towards growth and enhancing value for its shareholders.

2. BOARD OF DIRECTORS

2.1. Composition and category of the Board

The Company has an optimum combination of Executive and Non-Executive Directors. The Board is headed by Ms. Urvi A. Piramal as the Non-Executive Chairperson and consists of personalities with expertise and experience in diversified fields of specialization.

Category	Name of the Directors	Designation	No. of shares held (including joint
			shareholding) as on 31 st March, 2023
Promoter Directors	Ms. Urvi A. Piramal	Chairperson	49,566
		(Non-Executive)	
	Mr. Harshvardhan A. Piramal	Vice Chairman (Executive)	16,522
Non-Executive Non	*Mr. Mahesh S. Gupta	Director	Nil
Independent Director			
Non-Executive	Lt. Gen. A.K. Singh	Director	Nil
Independent Director	Ms. Alpana Chinai	Director	1000
	Mr. Archit Jayakar	Director	Nil
	Mr. Devesh Dadheech	Director	Nil
Professional Executive	Mr. Amresh Narayan	Whole Time Director &	Nil
Director		CEO	

*Mr. Mahesh S. Gupta has resigned from the directorship of the Company w.e.f. 12.04.2023

2.2. Directors' Profile

Ms. Urvi A. Piramal

Ms. Urvi A. Piramal oversees a professionally managed conglomerate. She plays a leading role in envisioning and formulating the Group's strategies in each of the businesses.

Ms. Piramal was a member of Technology and Quality Improvement Committee of IMC and was also a Chairperson of Supply Chain & Retail business (Internal Trade) Committee (04-05).

She has a Bachelor of Science degree and has attended the Advance Management Program at Harvard Business School.

Ms. Piramal has received a number of awards for her contribution to business. She was awarded the Qimpro Gold Standard Award for excellence in Managing Quality Improvement programmes across the Group. She has won the Outstanding Woman Industrialist Award presented by the Marine Lines Junior Chamber and the Yami Woman Award for her outstanding contribution to business. She also has to her credit the Cheminor Award from the India Institute of Materials Management. She was honoured with the Giants International Award in recognition of her outstanding contribution to business in 2015.

She is a Trustee of the Piramal Education Trust, Ashok G Piramal Trust and Urvi Ashok Piramal Foundation (UAPF) which has been set up for the underprivileged. She is on the board of Population First, an NGO working on creating awareness for the girl child.

Ms. Piramal is a wildlife enthusiast and has published two books – "My Wildside: India and Africa". She spends her leisure time in reading, listening to music and traveling extensively.

Mr. Harshvardhan A. Piramal

Mr. Harshvardhan A. Piramal is the Executive Vice-Chairman of Morarjee Textiles Limited.

Mr. Piramal began his career as an analyst at venture capital firm, Indocean Chase Capital Partners (subsequently part of JP Morgan Chase). After completing his MBA, he founded Thundercloud Technologies (India) Private Limited, an IT Company in May 2000. In August 2001, he was appointed COO – Allied Pharma Businesses at Nicholas Piramal India Limited (now Piramal Enterprises Limited), where he was responsible for the turnaround and robust growth of all divisions under his leadership. He was in this position till April 2004, when he took up his current position.

Mr. Piramal holds a Bachelor of Science (Physics) degree from Kings College London and a MBA (specializing in Finance and Strategy) from the London Business School.

He is closely involved in rural livelihood enhancement and tiger conservation.

*Mr. Mahesh S. Gupta

Mr. Mahesh S. Gupta is presently associated with Ashok Piramal Group as Group Advisor. He had been Group Managing Director at Ashok Piramal Group for 16 years since 2005 and oversaw all businesses of the Group which comprises of real estate, textiles, cutting tools and renewable energy.

Mr. Gupta has about 4 decades of professional experience in the areas of Business Management and all dimensions of finance, mergers & acquisitions.

He had been associated with Piramal Enterprises Ltd. for about 19 years and was also on the board of several companies. He has also worked with the RPG group as Group CFO and Management Board Member.

Mr. Gupta has received a number of recognitions for his business acumen. He was awarded the CFO of the Year Award, Special Commendation for Financial Excellence (Mergers & Acquisitions Category) in 2001 by IMA (formerly known as EIU), New Delhi.

He is on the Board of several Public listed Companies such as Peninsula Land Limited, Morarjee Textiles Limited, CEAT Limited and RPG Life Sciences Limited and Shree Digvijay Cement Co. Ltd. From time to time, he has also been associated with various Committees of The Institute of Chartered Accountants of India (ICAI) as co-opted member, Member Governing Council of Indian Association Corporate CFOs & Treasurers (In ACT), Advisory Board of Chennai Business School.

Mr. Gupta has an Honours Degree in B.Com; LL.B (Gen). Fellow Member of the Institute of Chartered Accountants and the Institute of Company Secretaries of India. He had an outstanding academic record and has been a Third Rank Holder and a Silver Medalist in the Company Secretaries Final examination.

*Mr. Mahesh S. Gupta has resigned from the directorship of the Company w.e.f 12th April, 2023.

Lt. Gen. A. K. Singh (Retd.)

Lt. Gen. A. K. Singh (Retd.), the erstwhile Lt .Governor of the Andaman & Nicobar Islands and Puducherry, Ex GOC in C Southern Command has been an alumni of NDA, Staff College Camberley, UK, Malinovsky Tank Academy, Moscow & the Higher Command & National Defence College courses. He is one of the few officers to have trained with both the NATO & Warsaw Pact at the height of cold war. Known for his high integrity and professionalism, the General is looked upon as a role model by large numbers in the Armed Forces.

After a distinguished service in the Armed Forces, Lt. Gen. A. K. Singh was entrusted with the responsibility of Administrator/Lt Governor of A&N Islands in July 2013 and later concurrently assumed the charge of Lt Governor of Puducherry in July 2014, where he made a great difference with his unique qualities of head & heart. The General is remembered in both the UTs for his high integrity, professional approach and caring attitude for the common man. Development initiatives and projects were fast tracked and many citizens refer to his tenure as the Golden period. He completed his tenure in August 2016.

He has been a member of Prime Minister's Team India, as also a member of the National Development Council and Inter State Council. The General has been decorated with numerous awards both related to defense as well as civil. The General is a frequent speaker at defence and civil forums and also contributes to the print media. Presently, he is an Independent Director and Advisor with various firms/educational institutions including O P Jindal Global University. The General is also a distinguished fellow with Centre for Land Warfare Studies (CLAWS).

Ms. Alpana Piramal Chinai

Ms. Alpana Piramal Chinai is the Vice Chairperson & Managing Director of Piramal Nextgen, the medical manufacturing arm of the Chinai Piramal Group.

She was the Managing Director of Piramal Mills and has managed the Textile units in Mumbai, Surat and Ambarnath, amongst many other businesses in the Piramal Group.

Being the daughter of Dr. Mohanlal Piramal who was a leading Industrialist and Philanthropist, she passionately carries on his legacy. She is Managing Trustee of her own Charitable Institutes in Rajasthan, Piramal Group of Institutes, which has several schools and colleges. The institutes aim to educate and empower the girl child, with over 3000 girls enrolled across the schools and colleges.

She is a member of several organizations and clubs. She is an avid sports enthusiast and also supports many animal welfare organizations including PETA and BSPCA.

Mr. Archit Jayakar

Mr. Archit Jayakar has obtained his law degree from Government Law College, Mumbai in 2004 and his Solicitor's examination in 2006. Mr. Jayakar began his career in Gagrat & Co., and then with Khaitan, Jayakar Sud & Vora. In 2008, he worked in Dubai, at Lutfi CBP. In 2011, he became a Partner in Jayakar & Partners.

Archit's practice has been in the field of General Litigation. He has attended to matters in Courts and Arbitral Tribunals in matters relating to general Civil and Commercial law, Media and Intellectual Property, Inheritance and Succession, Insurance, Environment, Competition, Public Trusts, Tenders, Execution, Government Contracts and Family related disputes. Along with advisory and strategy, he also believes in appearing before Courts, Tribunals and Forums for arguments and cross examination. His work experience in Dubai has also helped him understand the nuances of UAE Law and he has advised clients on setting up Companies in UAE Free Trade Zones as well as LLC Companies in Dubai.

More recently, he has been involved in matters of Economic Fraud (usually for the complainants) involving civil actions for recovery of money and criminal actions for money laundering, in India and overseas.

He has also appeared in various PIL matters including banning horse carriages in Mumbai, to address the question of Deleted Voters from the Electoral Roll in the General Elections of 2014 and to protect the Sanjay Gandhi National Park.

He also has a philanthropic side and runs a NGO - BIRTHRIGHT, through which he electrified a Village in Nasik. He is also associated with MAITRIBODH PARIVAAR offering legal advice and attends their discourses on Spirituality.

Mr. Devesh Dadheech

Mr. Devesh Dadheech is a fellow member of ICAI (Institute of Chartered Accountants of India) since July 17, 1982 and senior partner in M/s. D. Dadheech & Co., Chartered Accountants, a partnership firm with standing of more than thirty five years and having combined experience of more than thirty five years in the field of Taxation, Audit & Assurance, Transaction Advisory Services, Company Law Matters, FEMA Advisory Services, Foreign Taxation, Transfer Pricing and Foreign Collaborations.

Mr. Amresh Narayan

Mr. Amresh Narayan holds bachelor's degree in Textile Chemistry and masters in Marketing from the University of Magadh, Bodh Gaya.

In his 30+ years career, Mr. Amresh has worked extensively in the textile industry and has held several leadership positions including his previous position as Business Head for Nandan Denim (Shirting Division) and also in earlier corporations like NSL Textiles, Sintex Industries, Birla Century, Vardhaman Fabrics, Donear Industries, Morarjee Castiglioni India Private Ltd., Bombay Dyeing and Mafatlal Fine Spinning & Weaving Co. Ltd.

In his association with Nandan Shirting as Vice President – Marketing from November 2015 to June 2019, he was leading the marketing team and was involved in market Intelligence, marketing strategy & product positioning. In June 2019, he was promoted to the position of Business Head. Before that he was working with NSL Textiles from June 2012 to November 2015 and was designated as General Manager – Marketing and handled a strategic role. From Jan 2010 to May 2012, he worked with Sintex Industries as General Manager – Marketing, handling all major marketing operations of the company. From June 2008 to November 2009 he was associated with Birla Century as DGM – Marketing and from Feb 2007 to May 2008, he was associated with Vardhaman Fabrics. From Aug 2006 to Feb 2007 he headed the marketing operations of a high value yarn dyed shirting project at Donear Industries. He worked with Morarjee Castiglioni India Ltd., an Indo Italian joint venture between Morarjee Mills India And Manifattura Castiglioni of Itlay for manufacturing and marketing of high value home furnishing products in India from August 1997 to May 2000. His earliest stint was with Bombay Dyeing as a Sales Executive from 1995 to 1997

During his career, he worked in different companies at different level and handled various marketing segment. He has played a major role in Techno commercial activities.

Mr. Amresh's expertise include successful establishment of new products in the market, improving customer base and enhancing brand image. He possesses extensive experience in business development, key account management, inventory management, outstanding management and channel management.

Mr. Amresh's people management roles cover people strategy and people management, building teams and leadership talent.

He is an enthusiast in activities like swimming and singing.

2.3. Attendance at Board Meetings and last Annual General Meeting, Relationship between Directors inter-se, Number of Directorships and Committee Memberships/ Chairmanships

Details of attendance of each Director at the Board Meetings and last Annual General Meeting ("AGM") and the number of Companies and Committees where he/she is a Director/Member/Chairman/Chairperson as on 31st March, 2023 are given below:

Name	Category	Relationship with other	Attendance at the Board	Attendance at AGM held on	^s No of other Directorships	Committe in Ir	
		Directors	Meetings	25 th August, 2022		Chairman	Member
Ms. Urvi A. Piramal	Non-Executive Chairperson	Mother of Mr. Harshvardhan A. Piramal	3 out of 4	Yes	3	-	-
Mr. Harshvardhan A. Piramal	Executive Vice- Chairman	Son of Ms. Urvi A. Piramal	4 out of 4	Yes	3	2	4
*Mr. Mahesh S. Gupta	Non- Executive Non Independent Director	None	4 out of 4	Yes	5	3	5
Mr. Amresh Narayan	WTD & CEO	None	4 out of 4	No	1	-	1
Lt. Gen A.K. Singh	Independent Director	None	4 out of 4	Yes	1	2	2
Ms. Alpana Chinai	Independent Director	None	3 out of 4	Yes	3	-	2
Mr. Archit Jayakar	Independent Director	None	3 out of 4	Yes	1	-	1
Mr. Devesh Dadheech	Independent Director	None	4 out of 4	Yes	1	-	1

\$Aforesaid directorships do not include directorship held in foreign companies, companies incorporated under Section 8 of the Companies Act, 2013 ("the Act") and private limited companies. However, for this purpose, Directorship/Chairmanship/Membership held in the Company have also been included. *Resigned w.e.f. 12.04.2023 None of the Directors is a Director in more than 20 companies or more than 10 public limited companies or acts as an independent director in more than 7 listed companies and none of the Whole Time Director is an Independent Director in more than 3 listed Companies. Further, none of the directors is a member of more than 10 committees or is a Chairperson/ Chairman of more than 5 committees. Only Audit Committee and Stakeholders' Relationship Committee were considered for reckoning the limit of Membership/Chairmanship of the Committees.

Names of listed enJtities (other than Morarjee Textiles Limited) where the person is a director and category of directorship:

Sr.	Name of the Director	Name of the Company	Category of directorship
No.			
1.	Ms. Urvi Piramal	Peninsula Land Limited	Non-Executive Non-Independent Director
2.	Mr. Harshvardhan Piramal	Oriental Aromatics Limited	Independent Director
3.	*Mr. Mahesh Gupta	Peninsula Land Limited	Non-Executive Non-Independent Director
	-	RPG Life Sciences Limited	Independent Director
		CEAT Limited	Independent Director
		Shree Digvijay Cement Company	Independent Director
		Limited	
4.	Lt. Gen. A. K. Singh	Nil	Nil
5.	Ms. Alpana Chinai	Delta Corp Limited	Independent Director
6.	Mr. Archit Jayakar	Nil	Nil
7.	Mr. Devesh Dadheech	Nil	Nil
8.	Mr. Amresh Narayan	Nil	Nil

*Resigned w.e.f. 12.04.2023

2.4. Meetings of the Board of Directors:

During Financial Year 2022-2023, 4(Four) Board Meetings were held on 19th May, 2022, 12th August, 2022, 4th November, 2022, 8th February, 2023 and the gap between any two consecutive board meetings did not exceed one hundred and twenty days.

2.5. Details of directors being appointed/ re-appointed/ resigned

Pursuant to Section 152 of the Companies Act, 2013 ("the Act"), Ms. Urvi A. Piramal (DIN: 00044954) is retiring by rotation at the ensuing AGM and being eligible, has offered herself for re-appointment.

Mr. Mahesh S. Gupta has resigned from the directorship of the Company due to his other pressing engagements/ commitments with immediate effect on 12th April, 2023.

Further, all the Independent Directors have given the declaration of their Independence under Section 149 and Regulation 16 of the Listing Regulations. The Board hereby confirms that in the opinion of the Board, all the Independent Directors fulfill the conditions specified in Listing Regulations and are independent of the Management of the Company.

2.6. Familiarization program

As required under the Listing Regulations and the Act, the Company has an orientation programme upon induction of new Directors, as well as other initiatives to update Directors on a continuous basis. The Board has framed a familiarization program for the Independent Directors wherein they were acquainted with their roles, rights, responsibilities in the Company, business nature of the Company, business model etc. It aims to provide Independent Directors, the textile industry scenario, the socio-economic environment in which the Company operates, the business model, the operational and financial performance of the Company, significant developments so as to enable them to take well informed decisions timely. The familiarization program also seeks to update the directors on the roles, responsibilities, rights and duties under the Act, Listing Regulations and other statutes.

The Company has a structured Familiarization Programme through various reports/codes/policies and the same are placed before the Board with a view to update them on the Company's policies and procedures on a regular basis. This includes various business review, presentations at the Board Meetings where Company's performance, strategy, initiatives, risk mitigation programmes are discussed.

The details of familiarization program are available on the Company's website viz. www.morarjee.com

2.7. List of core skills, expertize, competencies required by the Board and those actually available with the Individual Directors.

The Board has identified and approved the matrix setting out the list, as mentioned below, of core skills, expertise and competencies to be possessed by the Board in general and the members in particular, in the context of the Company's business in order to provide guidance for the effective functioning of the Company. The details of the said skills/ expertise/ competencies as available with the individual directors are given below.

Sr. No.	List of core skills/ expertise/ competence	Availability of the core skills/ expertise/ competence, with the directors, as on 31 st March, 2023							
		Ms. Urvi A. Piramal	Mr. Harshvardhan A. Piramal	Mr. Mahesh Gupta	Lt. Gen. A. K. Singh	Ms. Alpana Chinai	Mr. Archit Jayakar	Mr. Devesh Dadheech	Mr. Amresh Narayan
1.	Knowledge of the Textile Industry	1	1	1	1	1	-	-	1
2.	Sales and Marketing Functions	1	1	1	~	1	-	-	1
3.	Business Strategy Function	1	1	1	~	~	~	1	✓
4.	Planning and Sourcing	✓	1	✓	~	~	-	1	1
5.	Risk Management	1	1	1	1	~	-	1	1
6.	Strategy/M&A/Restructuring	1	1	1	~	~	-	1	✓
7.	Finance, Accounting and Costing	1	1	1	1	~	-	1	1
8.	Legal and Regulatory compliance	1	1	1	~	-	~	1	✓
9.	Corporate Governance	1	1	1	~	1	1	1	-
10.	Human Resource Management	1	1	1	1	1	-	1	-
11.	Risk Mitigation Planning and Management	1	1	1	1	1	-	1	1

2.8. Performance Evaluation

Regulation 17 of Listing Regulations read with Schedule IV and other applicable provisions of the Act, mandates a formal evaluation to be done by the Board of its own performance and that of its Committees and individual Directors. Independent Directors shall also evaluate the performance of non-independent Directors and the Chairperson of the Board.

The evaluation of all the directors including independent directors was carried out by the entire Board, except for the director being evaluated. Performance evaluation of the Board, Chairperson and the non-independent directors was carried out by the independent directors in their meeting held on 08th February, 2023.

The directors were satisfied with the outcome of the evaluations of the Board, its Committees and the individual directors and on the basis of said evaluation reports, the Independent Directors will continue to act as Independent Directors of the Company for their remaining period.

Criteria for performance evaluation of Directors

The Board of Directors has approved the criteria for performance evaluation of Non-Executive Directors (including Independent Directors) as recommended by the Nomination & Remuneration Committee. The said criteria inter alia includes following:

- Attendance at the Board meetings.
- Active participation in the meetings.
- Understanding the critical issues affecting the Company.
- Prompts Board discussion on strategic issues.
- Brings relevant experience to the Board and uses it effectively.

- Understands and evaluates the risk environment of the organization.
- Conducts himself/herself in a manner that is ethical and consistent with the laws of the land.
- Maintain confidentiality wherever required.
- Communicates in an open and constructive manner.
- Seeks satisfaction and accomplishment through serving on the Board.

2.9. Separate Meeting of Independent Directors

A separate meeting of the Independent Directors of the Company was held on 08th February, 2023 as per Schedule IV of the Act and Regulation 25 of the Listing Regulations, to review the performance of all Non-Independent Directors, the Board as a whole and the performance of the Chairperson of the Company taking into account the views of other executive and non-executive directors. The Independent Directors also reviewed the quality, content and timeliness of the flow of information between the Management and the Board and its Committees towards effective and reasonable performance and discharge of their duties. Except Mr. Archit Jayakar and Mrs. Alpana Chinai, all the Independent Directors have participated in the Meeting.

3. Audit Committee

The Audit Committee of the Company is constituted under Regulation 18 of the Listing Regulations and Section 177 of the Act. The Company Secretary acts as the secretary to the committee. The Audit Committee acts as a link between the statutory auditors, internal auditors and the Board of Directors. Its purpose, amongst others, is to assist the Board in fulfilling its oversight responsibilities of monitoring financial reporting processes, reviewing the Company's established systems and processes for internal financial controls, governance and reviewing the Company's statutory, internal audit activities and related party transactions.

3.1. Composition, Meetings and Attendance

The Audit Committee comprises of Lt. Gen. A. K. Singh (Chairman), Mr. Harshvardhan A. Piramal, Ms. Alpana Chinai, Mr. Archit Jayakar and Mr. Devesh Dadheech as members. The Executive Vice Chairman, Whole Time Director & CEO, CFO, Company Secretary & Compliance Officer are permanent invitees to the meetings.

Lt. Gen. A. K. Singh was present at the Annual General Meeting held on 25th August, 2022, being the Chairman of the Audit Committee as on the date of AGM.

The Audit Committee met 4 (Four) times during the financial year 2022-23 on 19th May, 2022, 12th August, 2022, 04th November, 2022 and 8th February, 2023. The gap between two consecutive meetings did not exceed 120 (one hundred and twenty) days.

Name of the Directors	Designation	No. of meetings attended
Lt. Gen. A.K. Singh	Chairman	4 out of 4
Mr. Harshvardhan A. Piramal	Member	4 out of 4
Ms. Alpana Chinai	Member	3 out of 4
Mr. Archit Jayakar	Member	3 out of 4
Mr. Devesh Dadheech	Member	4 out of 4

The attendance details are given below:

3.2. Terms of Reference

The terms of reference of the Committee are wide enough to cover the matters specified for Audit Committee under Part C of Schedule II with reference to Regulation 18 of the Listing Regulations as well as under Section 177 of the Act are as follows:

- i. oversight of the Company's financial reporting process and the disclosure of its financial information to ensure that the Financial Statement is correct, sufficient and credible;
- ii. recommendation for appointment, remuneration and terms of appointment of Auditors of the Company;

- iii. approval of payment to Statutory Auditors for any other services rendered by the Statutory Auditors;
- iv. reviewing, with the management, the annual financial statements and Auditor's Report thereon before submission to the Board for approval, with particular reference to:
 - a. matters required to be included in the Director's Responsibility Statement; to be included in the Board's Report in terms of clause (c) of subsection (3) of Section 134 of the Companies Act, 2013; changes, if any, in accounting policies and practices and reasons for the same;
 - b. changes, if any, in accounting policies and practices and reasons for the same;
 - c. major accounting entries involving estimates based on the exercise of judgment by management;
 - d. significant adjustments made in the financial statements arising out of audit findings;
 - e. compliance with listing and other legal requirements relating to financial statements;
 - f. disclosure of any related party transactions;
 - g. modified opinion(s) in the draft audit Report;
 - v. reviewing, with the management, the quarterly Financial Statements before submission to the Board for approval;
- vi. reviewing, with the management, the statement of uses / application of funds raised through an issue (public issue, rights issue, preferential issue etc.), the statement of funds utilized for purposes other than those stated in the offer document / prospectus / notice and the Report submitted by the monitoring agency monitoring the utilisation of proceeds of a public or rights issue, and making appropriate recommendations to the Board to take up steps in this matter;
- vii. reviewing and monitoring the Auditor's independence & performance, and effectiveness of audit process;
- viii. approval or any subsequent modification of transactions of the Company with related parties;
- ix. scrutiny of inter-corporate loans and investments;
- x. valuation of undertakings or assets of the Company, wherever it is necessary;
- xi. evaluation of internal financial controls and risk management systems;
- xii. reviewing, with the management, performance of statutory and internal Auditors, adequacy of the internal control systems;
- xiii. reviewing the adequacy of internal audit function, if any, including the structure of the internal audit department, staffing and seniority of the official heading the department, reporting structure coverage and frequency of internal audit;
- xiv. discussion with internal Auditors of any significant findings and follow up there on;
- xv. reviewing the findings of any internal investigations by the internal Auditors into matters where there is suspected fraud or irregularity or a failure of internal control systems of a material nature and reporting the matter to the Board;
- xvi. discussion with Statutory Auditors before the audit commences, about the nature and scope of audit as well as post-audit discussion to ascertain any area of concern;
- xvii. to look into the reasons for substantial defaults in the payment to the depositors, debenture holders, shareholders (in case of non-payment of declared dividends) and creditors;

xviii. to review the functioning of the Whistle-Blower mechanism;

xix. approval of appointment of Chief Financial Officer after assessing the qualifications, experience and background, etc. of the candidate;

- xx. reviewing the utilization of loans and/ or advances from/investment by the holding company in the subsidiary exceeding rupees 100 Crores or 10% of the asset size of the subsidiary, whichever is lower including existing loans / advances / investments existing as on the date of coming into force of this provision;
- xxi. Consider and comment on rational, cost-benefits and impact of schemes involving merger, demerger, amalgamation etc. on the listed entity and its shareholders.

4. Nomination & Remuneration Committee

In compliance with Section 178 of the Act and Regulation 19 of Listing Regulations, the Board has constituted the Nomination & Remuneration Committee.

4.1. Composition, Meeting and Attendance

The Nomination & Remuneration Committee ("NRC") comprises of 4 (Four) Directors viz. Lt. Gen. A. K. Singh - Independent Director (Chairman), Ms. Urvi A. Piramal – Non - Executive Director, Ms. Alpana Chinai and Mr. Archit Jayakar - Independent Directors as members.

Lt. Gen. A. K. Singh was present at the Annual General Meeting held on 25th August, 2022, being the Chairman of the Committee as on the date of AGM.

The Committee met 2(Two) times during the year, on 19th May, 2022 and 8th February, 2023 and the details of attendance are as under:

Name of the Director	Designation	No. of meetings attended
Ms. Urvi A. Piramal	Member	2 out of 2
Lt. Gen. A.K. Singh	Chairman	2 out of 2
Ms. Alpana Chinai	Member	1 out of 2
Mr. Archit Jayakar	Member	1 out of 2

4.2. Terms of Reference of the Committee and the Remuneration Policy

The terms of reference of the NRC stated below are wide enough to cover the matters specified in the Listing Regulations and Section 178 of the Act.

- i. formulation of the criteria for determining qualifications, positive attributes and independence of a director and recommend to the board of directors a policy relating to, the remuneration of the directors, key managerial personnel ("KMP") and other employees;
- ii. specification of manner and criteria for effective evaluation of performance of Board, its committees and individual directors, to be carried out either by the board or by an independent external agency and review its implementation and compliance;
- iii. devising a policy on diversity of board of directors;
- iv. identifying persons who are qualified to become directors and who may be appointed in senior management in accordance with the criteria laid down, and recommend to the board of directors their appointment and removal;
- v. whether to extend or continue the term of appointment of the independent director, on the basis of the report of performance evaluation of independent directors;
- vi. recommend to the board, all remuneration, in whatever form, payable to senior management.

4.3. Remuneration Policy

Pursuant to Section 178 of the Act, the Company has formulated a Policy on the appointment of person as a Director and evaluation of Directors & Senior Management Personnel (SMP). An extract of the policy covering remuneration for the Directors, KMPs and other employees is reproduced below:

i. The terms of employment and remuneration of Managing Director, Whole-time Director, KMPs and SMPs shall be competitive in order to ensure that the Company can attract and retain competent talent:

- ii. The remuneration policy shall ensure that:
 - a. The level and composition of remuneration is reasonable and sufficient to attract, retain and motivate Directors/ KMPs and SMPs of the quality to run the Company successfully;
 - b. Relationship of remuneration to performance is clear and meets appropriate performance benchmarks;
 - c. Remuneration to Directors, KMPs and SMPs involves a balance between fixed and variable pay reflecting short and long term performance and goals set by the Company.
- iii. While determining the remuneration and incentives for the MD/WTD and KMPs, the following shall be considered:
 - a. Pay and employment conditions with peers/ elsewhere in the competitive market.
 - b. Benchmarking with industry practices;
 - c. Performance of the individual;
 - d. Company performance.
- iv. For the benchmarking with industry practice, criteria of size, complexity, data transparency and geographical area shall also be given a due consideration;
- v. The pay structures shall be appropriately aligned across levels in the Company.

The detailed policy on the appointment of person as director and evaluation of Directors and Senior Management Personnel of the Company is hosted on the website of the Company www.morarjee.com.

4.4. Remuneration

4.4.1. Remuneration paid to Non-Executive Directors

The Non-Executive Directors ("NED") are entitled for sitting fees, commission and reimbursement of expenses for participation in the Board/ Committee meetings as per the NRC policy of the Company. The details of sitting fees paid during the year ended 31st March, 2023 are given below:

			(Amount in Rs.)
Sr. No.	Name of the Directors	Designation	Total
1	Ms. Urvi A. Piramal	Chairperson	1,70,000
2	Mr. Mahesh S. Gupta	Director	2,00,000
3	Lt. Gen. A. K. Singh	Independent Director	3,40,000
4	Ms. Alpana Chinai	Independent Director	2,35,000
5	Mr. Archit Jayakar	Independent Director	2,35,000
6	Mr. Devesh Dadheech	Independent Director	3,20,000

No stock options were granted to NEDs during year. The Independent Directors are not entitled for stock options.

4.4.2. Remuneration paid to the Executive Directors

The remuneration of Executive Directors is decided on the recommendation of the NRC and approved by the Board of Directors and shareholders. Any change in remuneration is also effected in the same manner and in the line with the applicable statutory approvals.

The remuneration package of the Executive Directors comprises of salary, perquisites and allowances, contribution to provident fund and superannuation fund and commission, if any. The details of remuneration paid to Executive Directors during the year are as under

(Amount	in	Rs)
Amount		115.)

Remuneration Details	Mr. Harshvardhan A. Piramal (Executive Vice-Chairman)	Mr. Amresh Narayan (Whole Time Director & CEO)	
Basic Salary -	-	30,00,000.00	30,00,000.00
Allowances	-	-	-
HRA	-	-	-
Additional Allowance	-	39,93,300.00	39,93,300.00
Education Allowance	-	2,400.00	2,400.00
Leave Travel Allowance	-	-	-
Car Allowance	-	14,40,000.00	14,40,000.00
Medical Expenses	-	-	-
Performance incentive	-	-	-
Perquisite	-	-	-
Paid Leave Encashment	-	-	-
Provident Fund Contribution	-	3,60,000.00	3,60,000.00
Superannuation Fund	-	-	-
Electricity Bill	-	-	-
Rent Paid	-	7,21,050.00	7,21,050.00
Gratuity	-	-	-
Total	-	95,16,750.00	95,16,750.00

- 1. No severance pay is payable on termination of contract and the notice period is as per the terms of appointment.
- 2. The Company does not have a scheme to grant stock options.

5. Stakeholders' Relationship Committee

In compliance with the provisions of Section 178 of the Act and the Listing Regulations, the Board has constituted the Stakeholders' Relationship Committee.

5.1. Composition, Meeting and Attendance

The Stakeholders' Relationship Committee comprises of 3 (three) directors of which one is Non-Executive Director i.e. Lt. General A. K. Singh (Chairman, Independent Director) and two Executive Directors as members viz. Mr. Harshvardhan A. Piramal and Mr. Amresh Narayan.

Lt. General A. K. Singh was present at the Annual General Meeting held on 25th August, 2022, being the Chairman of the Committee as on the date of AGM.

During the year under review, the Stakeholders' Relationship Committee met on 8th February, 2023 the details of attendance are as under:

Name of Directors	Designation	No. of meetings attended
Lt. Gen. A. K. Singh	Chairman	1 out of 1
Mr. Harshvardhan A. Piramal	Member	1 out of 1
Mr. Amresh Narayan	Member	1 out of 1

5.2. Terms of Reference

The terms of reference of the Committee are:

i. To consider and resolve the grievance of all the security holders related to transfer/ transmission of shares, non-receipts of annual reports and non-receipts of declared dividends, issue of new duplicate certificates, general meetings etc.;

- ii. To review the measures taken for effective exercise of voting rights by shareholders;
- iii. To review the adherence to service standards adopted by the company in respect of various services being rendered by the Share Transfer Agent;
- iv. To review various measures and initiatives undertaken by the company for reducing the quantum of unclaimed dividends and ensuring timely receipt of dividend warrants/annual reports/statutory notices by the shareholders of the company;
- v. To review and act upon such other grievances as the Board of Directors delegate to the Committee from time to time;

5.3. Compliance Officer

Name and Designation of the Compliance Officer	Ms. Nishthi H. Dharmani – Company Secretary & Compliance Officer
Address	Peninsula Corporate Park, Unit – 5, Ground Floor, Tower-1, Wing B, Ganpatrao Kadam Marg, Lower Parel (w) Mumbai 400013 IN
Telephone Number	+91-22-66811600
E-mail ID	corporatesecretarial@ashokpiramalgroup.com

5.4. Details of Shareholders' Complaints

Details of investor complaints received and resolved during the year ended 31st March, 2023 are as follows:

Complaints Pending as on 01/04/2022	Complaints Received during the year	Complaints Resolved during the year	Complaints Pending as on 31/03/2023
Nil	Nil	Nil	Nil

6. Corporate Social Responsibility Committee

6.1. Composition, Meetings and Attendance:

Corporate Social Responsibility ("CSR") Committee consists of Ms. Urvi A. Piramal as Chairperson, Mr. Harshvardhan A. Piramal and Lt. Gen. A. K. Singh as members.

The Committee met 2 (Two) times during the year, on 12th August, 2022 and 7th February, 2023 and the details of attendance are as under:

Name of Directors	Designation	No. of meetings attended
Ms. Urvi A. Piramal	Chairperson	2 out of 2
Mr. Harshvardhan A. Piramal	Member	2 out of 2
Lt. Gen. A. K. Singh	Member	1 out of 2

6.2. Terms of Reference

The terms of reference of the Committee are as under:

- i. Formulate and recommend to the Board a CSR Policy which shall indicate the activities to be undertaken by the company as specified in Schedule VII of the Companies Act 2013;
- ii. Recommend the amount of expenditure to be incurred on the CSR activities;
- iii. Monitor the CSR activities of the company from time to time; and
- iv. Such other matters as the board may delegate from time to time.

The CSR policy is posted on Company's website at www.morarjee.com

7. Risk Management Committee (Non-mandatory Committee)

Business risk evaluation and management is an ongoing process within the Company. The Company has risk management framework to identify, monitor and minimize risks and also identify business opportunities. For the identification, assessment and minimization of the risk, the Board constituted a Risk Management Committee to frame the Risk Management framework and to implement and monitor the same.

7.1. Composition

The Risk Management Committee comprises of Mr. Harshvardhan A. Piramal - Executive Vice Chairman as the Chairman, Mr. Amresh Narayan – Whole Time Director & CEO, Mr. Devesh Dadheech - Director and and Mr. Naveen Kumar Dadi - CFO as members.

7.2. Terms of Reference

- To identify potential Business Risks.
- To analyze the Risk and develop Risk mitigation plans, as per the Risk Management Policy.
- To monitor, ensure and take corrective measures to protect the cyber security of the Company.
- Reporting of Risk environment to the Board.
- To create awareness among the employees to assess risks on a continuous basis & develop risk mitigation plans in the interest of the Company.

8. General Body Meetings and Postal Ballot

8.1. Location and time, where Annual General Meeting (AGM) for the last 3 years were held

Financial Year	AGM	Date	Time	Location
2021-22	27 th AGM	25 th August, 2022	2.30 p.m.	Video conferencing (VC)
2020-21	26 th AGM	29 th July, 2021	2.30 p.m.	Video conferencing (VC)
2019-20	25 th AGM	25 th September, 2020	11.00 a.m.	Video conferencing (VC)

8.2. Special Resolution passed in the previous three Annual General Meetings (AGM)

AGM	Date of AGM	Special Resolution
27 th AGM	25 th August, 2022	Resolution No. 5 – Approval to make offer(s) of Non-Convertible Debentures upto an overall amount of Rs. 250 crore.
26 th AGM	29 th July, 2021	Resolution No. 4 – Approval to make offer(s) of Non-Convertible Debentures upto an overall amount of Rs. 250 crore.
		Resolution No. 5 - Re-appointment of Lt. Gen. A. K. Singh (DIN: 07698288) as an Independent Director.
25 th AGM	25 th September, 2020	Resolution No. 7 - To consider making offer(s) of Non-Convertible Debentures aggregating to Rs. 150 crores on private placement basis.

The resolutions referred above were passed by requisite majority of members.

8.3. Postal Ballot: NIL

9. Means of Communication

The quarterly and annual results are generally published in English newspapers in Active Times and in Marathi newspapers in Mumbai Lakshadweep respectively and are simultaneously posted on the Company's website at www.morarjee.com and are also sent to the BSE Limited and National Stock Exchange of India Limited.

No presentations were made to the institutional investors and to the analysts during the FY 2022-23.

The Annual Report of the Company is also available on the website of the Company in a user friendly and downloadable form.

10. General Shareholder Information

10.1. 28th Annual General Meeting (AGM)

Date of AGM	Time
27 th September, 2023	02.30 PM

- **10.2.** Financial Year: April March
- **10.3.** Dividend Payment Date: Since the Company has incurred losses, the Board has not recommended payment of dividend on Equity Shares.
- **10.4. Book Closure Dates:** The Register of Member and Share Transfer book shall remain closed from 21st September, 2023 to 27th September, 2023.

10.5. Listing of Equity Shares on Stock Exchanges and Stock Codes

Name of Stock Exchange	Stock Code/ID
BSE Limited	
Phiroze Jeejeebhoy Towers, Dalal Street, Mumbai Samachar Marg, Mumbai, Maharashtra – 400001	532621
National Stock Exchange of India Limited	
Exchange Plaza, C-1, Block G, Bandra Kurla Complex, Bandra East, Mumbai, Maharashtra 400051	MORARJEE (Series EQ)
ISIN	INE161G01027

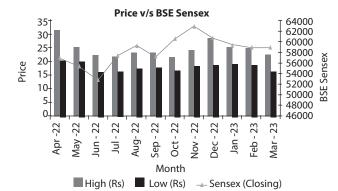
The Company has paid Annual Listing fees to the Stock Exchanges for the year 2022-23.

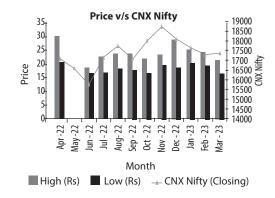
10.6. Stock Market Data and their Performance v/s S&P BSE Sensex and CNX Nifty

The high/low of the market price of the shares of the Company and the performance thereof with the BSE Sensex and CNX Nifty are given in the charts below:

	BSE				NSE	
Month	High (Rs)	Low (Rs)	Sensex	High (Rs)	Low (Rs)	CNX Nifty
Apr-22	31.40	20.70	57,060.87	31.00	20.35	17,102.55
May-22	25.25	19.85	55,566.41	-	-	16,584.55
Jun-22	22.20	16.30	53,018.94	18.20	16.00	15,780.25
Jul-22	21.90	16.15	57,570.25	22.20	16.50	17,158.25
Aug-22	23.50	17.50	59,537.07	23.25	17.20	17,759.30
Sep-22	23.10	18.10	57,426.92	23.20	17.40	17,094.35
Oct-22	21.45	16.50	60,746.59	21.40	16.25	18,012.20
Nov-22	24.00	18.30	63,099.65	22.90	19.20	18,758.35
Dec-22	28.35	18.80	60,840.74	28.35	18.10	18,105.30
Jan-23	25.40	19.00	5,9549.9	25.40	19.80	17,662.15
Feb-23	25.00	18.80	58,962.12	23.90	18.95	17,303.95
Mar-23	22.22	16.15	58,991.52	21.00	16.00	17,359.75

Sources: BSE and NSE websites





10.7. Distribution of shareholding as on 31st March, 2023

Slab of Shareholding	No of Shareholders	% of Shareholders	Amount (Rs.)	% of Shares held
1 to 100	9500	62.88	3,36,392	0.93
101 to 200	1636	10.83	2,65,750	0.73
201 to 500	1741	11.52	6,48,615	1.79
501 to 1000	987	6.53	8,21,869	2.26
1001 to 5000	970	6.42	22,59,259	6.22
5001 to 10000	143	0.95	10,38,309	2.86
10001 to 100000	117	0.77	26,39,210	7.26
100001 to Above	15	0.1	2,83,22,945	77.96
Total	15109	100	3,63,32,349	100

10.8. Shareholding Pattern as on 31st March, 2023:

Category	No. of Shares held	% of Shares held
Promoters Holding [A]		
Indian promoters	2,16,94,663	59.71
Foreign promoters	0	0
Persons acting in concert	0	0
Sub-total A	2,16,94,663	59.71
Public Holding [B]		
Institutional Investors B1		
Mutual Funds	573	0
Financial Institutions/ Banks	2,852	0.01
Foreign Portfolio Investors	0	0
Insurance Companies	15,55,114	4.28
Sub-total B1	15,58,541	4.29
Non-Institutional Investors B2		
Retail Individuals	94,42,528	25.99
Investor Education and Protection Fund (IEPF)	1,61,483	0.44
Bodies Corporate	1,89,731	0.52
Clearing Members	54,165	0.15
Non Resident Indians(NRI)	5,62,637	1.55
Overseas Corporate Bodies	0	0
Director or Director's Relative	7,18,716	1.98
HUF	4,37,216	1.2
Trust	100	0

Category	No. of Shares held	% of Shares held
LLP	577	0
Sub-total B2	1,15,67,153	31.84
Non-Promoter Non-Public Holding [C]	15,11,994	4.16
Grand total (A+B+C)	3,63,32,349	100

10.9. Share Transfer Agent

Purva Sharegistry (India) Private Limited, Share Transfer Agent of the Company has been appointed as one point agency for dealing with shareholders. Shareholders' correspondence should be addressed to the Company's Share Transfer Agent at the address mentioned below:

Purva Sharegistry (India) Private Limited

9, Shiv Shakti Industrial Estate, J. R. Boricha Marg, Near Lodha Excelus, Lower Parel East, Mumbai – 400011. Maharashtra CIN: U67120MH1993PTC074079

Contact Details: Telephone No. 022- 31998810/ 49614132 Email: support@purvashare.com

10.10. Share Transfers System

The Board has delegated the authority for approving transfer, transmission, etc. of the Company's equity shares to a Share Transfer Committee comprising of Ms. Urvi A. Piramal, Mr. Harshvardhan A. Piramal and Mr. Arindam Maheshwari.

For administrative convenience and to facilitate speedy approvals, authority has also been delegated to Senior Executives of the Company to approve share transfers up to specified limits.

A summary of the transfers, transmissions as approved by the Share Transfer Committee or the authorized Executives, as the case may be, are placed at subsequent meeting of the Board of Directors of the Company.

The Certificate of Compliance obtained from the Practicing Company Secretary as required under Regulation 40(9) of the Listing Regulations, confirms the compliance with the share transfer formalities within the timelines prescribed.

The Company conducts a Reconciliation of Share Capital Audit on a quarterly basis in accordance with Securities and Exchange Board of India (SEBI) requirements. M/s. Nilesh Shah & Co., Practicing Company Secretary appointed by the Company to conduct this audit. Reconciliation of Share Capital Audit Reports of M/s. Nilesh Shah & Co., which have been submitted to the Stock Exchanges within the stipulated period, inter- alia confirms that the equity shares of the Company held in dematerialized form and in physical form tally with the issued and paid-up equity share capital of the Company.

10.11. Dematerialization of shares and liquidity:

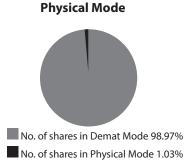
As on 31st March, 2023, 3,59,58,612 Equity Shares representing 98.97% of the Company's paid-up Equity Share Capital have been dematerialized. Trading in Equity Shares of the Company on Stock Exchanges is permitted only in dematerialized form as per notification issued by SEBI. Shareholders seeking demat/ remat of their shares need to approach their Depository Participants (DP) with whom they maintain a demat account. The DP will generate an electronic request and will send the physical share certificates to the Share Transfer Agent of the Company. Upon receipt of the request and share certificates, the Share Transfer Agent will verify the same. Upon verification, the Share Transfer Agent will request National Securities Depository Limited (NSDL) / Central Depository Services (India) Limited (CDSL) to confirm the demat request. The demat account of the respective shareholder will be credited with equivalent number of shares. In case of rejection of the request, the same shall be communicated to the shareholder.

SEBI has vide Circular No. SEBI/HO/MIRSD/MIRSD_RTAMB/P/ CIR/2022/8 dated 25th January, 2022 directed listed entities to issue securities in dematerialized form only while processing various investor service requests. Pursuant to the said Circular, SEBI had issued "Guidelines with respect to Procedural Aspects of Suspense Escrow

Demat Account" vide its Letter No. SEBI/ HO/MIRSD/PoD-1/OW/P/2022/64923 dated 30th December, 2022, to move securities, pertaining to Letter of Confirmation cases, to newly opened Suspense Escrow Demat Account latest by 31st January, 2023. The Company was not statutorily required to comply with the said circular of SEBI.

SEBI vide its notification dated 24th January, 2022 has mandated that all requests for transfer of securities including transmission and transposition requests shall be processed only in dematerialized form. In view of the same and to eliminate all risks associated with physical shares and avail various benefits of dematerialisation, Members are advised to dematerialise the shares held by them in physical form. Members can contact the Company or STA, for assistance in this regard.

No. of Shares held in Demat and



10.12. There are no outstanding Global Depository Receipts or American Depository Receipts or warrants or any convertible instruments issued by the Company.

10.13. Commodity Price Risk, Foreign Exchange Risk and Hedging activities:

The Company manages commodity price risks. The foreign exchange risks are monitored and managed accordingly. The Company has sourced majorly all its raw material requirement during FY 2022-23 from the domestic markets only; as such, there is no significant exposure of the Company in commodity hedging for FY 2022-23. Hence, there is no disclosure to be made under SEBI Circular No. SEBI/HO/CFD/CMD1/ CIR/P/2018/000000141, dated 15th November, 2018.

Plot No. G1, G2- M.I.D.C. Industrial Estate Post: Salai Dhaba, Butibori Nagpur – 441122

10.15. Investor Correspondence:

Shareholders can contact to the Compliance officer of the Company for Secretarial matters of the Company at corporatesecretarial@ashokpiramalgroup.com.

10.16. List of all credit ratings obtained by the entity along with any revisions thereto during the relevant financial year, for all debt instruments of such entity or any fixed deposit programme or any scheme or proposal of the listed entity involving mobilization of funds, whether in India or abroad – Not applicable.

11. Disclosures:

11.1. Materially significant related party transactions:

The transactions between the Company and the Directors and companies in which the Directors are interested are disclosed in Note No. 50 of the Notes to the Standalone Financial Statement in the Annual Report in compliance with the Accounting Standard relating to "Related Party Disclosures". There is no materially significant Related Party Transaction that may have potential conflict with the interest of the Company at large. As per Regulation 23 of Listing Regulations, the Company has formulated a policy on Related Party Transactions and it is uploaded on the website of the Company at www.morarjee.com

11.2. Details of non – compliance, penalties, strictures imposed by the Stock Exchanges or SEBI during last 3 years:

There were no instances of imposition of penalties or strictures by the Securities and Exchange Board of India or any other statutory authority during the last three year on any matter related to the capital markets.

.com. Itity along with any revisions thereto during the releva

11.3. Vigil mechanism/ whistle blower policy:

The Company has established a vigil mechanism for Directors and Employees to report their genuine concerns about unethical behavior, actual or suspected fraud or violation of the company's code of conduct. The mechanism provides for adequate safeguards against victimization of Director(s) and Employee(s) who avail of the mechanism. In all cases, Directors and Employees have direct access to the Compliant Committee set up for this purpose and in exceptional circumstances, the Chairman of the Audit Committee. Further, no personnel have been denied access to the Chairman of the Audit Committee.

The Whistle Blower Policy is available on Company's website at www.morarjee.com

11.4. Disclosure of Compliance of Corporate Governance:

The Company has complied with all the requirements of the Listing Regulations including the Corporate Governance requirements specified in Regulation 17 to 27 and clauses (b) to (i) of sub-regulations (2) of Regulation 46 of the SEBI (Listing Obligations and Disclosure Requirements) Regulations, 2015, whenever applicable.

11.5. Details of compliance with mandatory requirements & adoption of non-mandatory requirements:

The Company has complied with all the mandatory requirements as applicable to the Company and following non-mandatory requirements as specified in Part E of Schedule II of the Listing Regulations:

- i) The Company has separate persons as its Chairperson and the Managing Director.
- ii) The non-executive Chairperson maintains her office at the Company's expense and is allowed reimbursement of expenses incurred in performance of her duties.
- iii) The Company follows the regime of financial statements with unmodified audit opinion. However, for Financial Year 2022-23 the financial statements are with qualified opinion with regard to going concern, the impact of which is not presently ascertainable.
- iv) The internal auditors of the Company report directly to the Audit Committee.

11.6. Subsidiary Company:

The Company does not have any subsidiary company. However, a policy on material subsidiaries has been formulated by the Company and posted on the website of the Company at www.morarjee.com.

11.7. Details of utilization of funds raised through preferential allotment or qualified institutions placement:

The Company did not raise any funds through preferential allotment or qualified institutions placement during the Financial Year 2022-23.

11.8. Certificate on non-disqualification of Directors:

Certificate from Ms. Kala Agarwal, Practicing Company Secretary, (Membership No. 5976, COP No. 5356), confirming that none of the Directors on the Board of the Company have been debarred or disqualified from being appointed or continuing as directors of companies by SEBI/ Ministry of Corporate Affairs or any other statutory authority, is annexed to this Report.

11.9. There were no instances where the recommendations made by any of the Statutory Committees were not accepted by the Board.

11.10. Total fees paid to statutory auditor for all services rendered on consolidated basis by listed entity and its subsidiaries:

Total fees paid to M/s. Haribhakti & Co. LLP, Statutory Auditors of the Company are as follows:

Sr. No.	Particulars	Fees (Rs.)
1.	Statutory Audit	18,50,000/-
2.	Tax Audit	3,00,000/-
3.	Other Certification	1,00,000/-
4.	Out of Pocket Expenses	82,000/-
	Total	23,32,000/-

1.11. Disclosure in relation to Sexual Harassment of Women at workplace:

The details as required under this heading are furnished in the Directors' Report.

11.12. Unclaimed/ Unpaid Dividend:

The due dates for transfer of unclaimed dividend amount to be transferred to Investor Education & Protection Fund (IEPF) are as under:

Financial Year	Date of Declaration	Date of Payment	Due date on which dividend will be transferred to IEPF
31.03.2016	27.07.2016	28.07.2016	01.10.2023
31.03.2017	22.08.2017	24.08.2017	27.10.2024

The shareholders may claim the share and dividend from the IEPF authority upon following the procedure mentioned in the relevant Rules, which are available at www.iepf.gov.in. It may be noted that from the Financial Year ended 31st March, 2018 onwards, the Company has not declared any dividend, in view of losses posted by the Company.

11.13. Investor Helpdesk:

Share transmissions, dividend payments and all other investor related activities are attended to and processed at the office of the Share Transfer Agent, Purva Sharegistry (India) Private Limited. For lodgment of transmission deeds and other documents or for any grievance/ complaints, shareholders/ investors may contact Share Transfer Agent, Purva Sharegistry (India) Private Limited at the address mentioned above. Any queries relating to share transfers, dividend payments, annual report, etc. may also be emailed at corporatesecretarial@ ashokpiramalgroup.com.

12. Details of Shares in Suspense Account:

Sr.	Particulars	Status
1	Aggregate number of shareholders and the outstanding shares in the suspense account lying at the beginning of the year as on 1 st April, 2022	Nil
2	Number of shareholders who approached issuer for transfer of shares from suspense account during the year 2022-2023	Nil
3	Number of shareholders to whom shares were transferred from suspense account during the year 2022-2023	Nil
4	Aggregate number of shareholders and the outstanding shares in the suspense account lying at the end of the year 31 st March, 2023	Nil

For Morarjee Textiles Limited

Sd/-**Urvi A. Piramal** Chairperson

CERTIFICATE OF NON-DISQUALIFICATION OF DIRECTORS

(Pursuant to Regulation 34(3) and Schedule V Para C clause (10)(i) of the SEBI (Listing Obligations and Disclosure Requirements) Regulations, 2015)

To,

The Members, **MORARJEE TEXTILES LIMITED** Peninsula Corporate Park, Unit 5,

Ground Floor, Tower 1, Wing B, Ganpatrao Kadam Marg, Lower Parel Mumbai 400013

We have examined the relevant registers, records, forms, returns and disclosures received from the Directors of Morarjee Textiles Limited having CIN L52322MH1995PLC090643 and having registered office at Peninsula Corporate Park, Unit 5, Ground Floor, Tower 1, Wing B, Ganpatrao Kadam Marg, Lower Parel, Mumbai 400013 (hereinafter referred to as 'the Company'), produced before us by the Company for the purpose of issuing this Certificate, in accordance with Regulation 34(3) read with Schedule V Para-C Sub clause 10(i) of the Securities Exchange Board of India (Listing Obligations and Disclosure Requirements) Regulations, 2015.

In our opinion and to the best of our information and according to the verifications (including Directors Identification Number (DIN) status at the portal www.mca.gov.in) as considered necessary and explanations furnished to us by the Company & its officers, We hereby certify that none of the Directors on the Board of the Company as stated below for the Financial Year ended 31st March, 2023 have been debarred or disqualified from being appointed or continuing as Directors of companies by the Securities and Exchange Board of India, Ministry of Corporate Affairs or any such other Statutory Authority.

Sr. No.	Name Of Director	DIN	Date Of Appointment In Company
1.	Ms. Urvi A. Piramal	00044954	01/02/2005
2.	Mr. Harshvardhan A. Piramal	00044972	01/06/2004
3.	*Mr. Mahesh S. Gupta	00046810	19/01/2006
4.	Lt. Gen. Ajay Kumar Singh	07698288	08/02/2017
5.	Mr. Archit Mohan Jayakar	01904013	29/01/2020
6.	Ms. Alpana Samir Chinai	00136144	19/12/2019
7.	Mr. Devesh Harishchandra Dadheech	01656629	26/06/2020
8.	Mr. Amresh Narayan	09302625	02/09/2021

* Mr. Mahesh Gupta ceased to be the Director of the Company w.e.f. 12th April, 2023

Ensuring the eligibility of for the appointment / continuity of severy Director on the Board is the responsibility of the management of the Company. Our responsibility is to express an opinion on these based on our verification. This certificate is neither an assurance as to the future viability of the Company nor of the efficiency or effectiveness with which the management has conducted the affairs of the Company.

Sd/- **Kala Agarwal** Practising Company Secretary Certificate of Practice Number: 5356 Membership Number: 5976 UDIN: F005976E000439673

Place: Mumbai Date: 29th May, 2023

CERTIFICATE OF CEO & CFO

To, The Board of Directors **Morarjee Textiles Limited**

Sub: Compliance Certificate under Regulation 17(8) of the SEBI (Listing Obligations and Disclosure Requirements), Regulations 2015

We, the undersigned, in our respective capacities as Whole Time Director & CEO and Chief Financial Officer of Morarjee Textiles Limited ("the Company"), to the best of our knowledge and belief certify that:

- (a) We have reviewed financial statements and the cash flow statement for the year ended 31st March, 2023 and that to the best of our knowledge and belief:
 - i. these statements do not contain any materially untrue statement or omit any material fact or contain statements that might be misleading;
 - ii. these statements together present a true and fair view of the Company's affairs and are in compliance with existing accounting standards, applicable laws and regulations.
- (b) There are, to the best of our knowledge and belief, no transactions entered into by the Company during the year which are fraudulent, illegal or violative of the Company's Code of Conduct.
- (c) We accept responsibility for establishing and maintaining internal controls for financial reporting and that we have evaluated the effectiveness of internal control systems of the Company pertaining to financial reporting and we have disclosed to the Auditors and the Audit Committee, deficiencies in the design or operation of such internal controls, if any, of which we are aware and the steps we have taken or propose to take to rectify these deficiencies.
- (d) We have indicated to the auditors and the Audit committee that:
 - i. no significant changes in internal control over financial reporting during the year;
 - ii. no significant changes in accounting policies during the year and that the same have been disclosed in the notes to the financial statements; and
 - iii. no instances of significant fraud of which we have become aware and the involvement therein, of the management or an employee having a significant role in the Company's internal control system over financial reporting.

Sd/-**Amresh Narayan** Whole Time Director & CEO Sd/-**Naveen Kumar Dadi** Chief Financial Officer

Place: Mumbai Date: 01.04.2023

Declaration regarding Compliance by Board Members and Senior Managerial Personnel with the Companies Code of Conduct

To, The Members **Morarjee Textiles limited**

Declaration by the Whole Time Director and CEO under SEBI (Listing Obligations and Disclosure Requirements) Regulations, 2015

I, Amresh Narayan, Whole Time Director & CEO of Morarjee Textiles Limited, hereby declare that all the members of the Board of Directors and Senior Management Personnel have affirmed compliance with the Code of Conduct of Board of Directors and Senior Management, for the year ended 31st March, 2022.

-/Sd Amresh Narayan Whole Time Director & CEO

Management Discussion & Analysis

Overview: Global Economy:

Global economic activity is experiencing a broad-based and sharper-than-expected slowdown, with inflation higher than seen in several decades. The cost-of-living crisis, tightening financial conditions in most regions, Russia's invasion of Ukraine, and the lingering COVID-19 pandemic all weigh heavily on the outlook.

The United States, the Euro area, and China are all undergoing a period of pronounced weakness, and the resulting spill overs are exacerbating other headwinds faced by emerging market and developing economies (EMDEs). The combination of slow growth, tightening financial conditions, and heavy indebtedness is likely to weaken investment and trigger corporate defaults. Further negative shocks—such as higher inflation, even tighter policy, financial stress, deeper weakness in major economies, or rising geopolitical tensions—could push the global economy into recession. In the near term, urgent global efforts are needed to mitigate the risks of global recession and debt distress in EMDEs.

The baseline forecast is for growth to fall from 3.4 per cent in 2022 to 2.8 per cent in 2023, before settling at 3.0 per cent in 2024. Advanced economies are expected to see an especially pronounced growth slowdown, from 2.7 per cent in 2022 to 1.3 per cent in 2023. In a plausible alternative scenario with further financial sector stress, global growth declines to about 2.5 per cent in 2023 with advanced economy growth falling below 1 per cent. Global headline inflation in the baseline is set to fall from 8.7 per cent in 2022 to 7.0 per cent in 2023 on the back of lower commodity prices but underlying (core) inflation is likely to decline more slowly. Inflation's return to target is unlikely before 2025 in most cases.

Textile Industry:

India is one of the largest producers of textiles It provides direct employment to 51 million people and indirectly 68 million. Due to changing government policies at the state and central government levels because of which major challenges are arising in the textile industry. The tax structure GST (Goods and Service Tax) makes the garments expensive. Another important threat is raising interest rates and labour wages and workers' salaries at the hubs of textile garment industries all over India at places such as Bangalore, Mumbai, Tirupur, and New Delhi. These manufacturers have the ability to produce the entire range of woven wear and knitwear at a low cost with reasonably good quality. The Indian textile industry has its own limitations such as access to the latest technology and failures to meet global standards in the highly competitive export market. Countries like China, Bangladesh and Srilanka give fierce competition in low

price garment market. The formulation of policy, planning, development, export promotion, and regulation of the textile industry in India is administered under the Ministry of Textile, Government of India.

Challenges of Textile Industry:

- Shortage in supply of raw materials;
- Increase in the cost of raw materials;
- Environmental problems;
- Infrastructure bottlenecks;
- Impact of GST;
- Shortage of labourer's due to a mass return;
- The decline in Apparel export.

Shortage in supply of raw materials: Because of pollution issues some unit of china and Europe has been shut down due to which rise in the prices of basic raw material has resulted and there are many other factors like weather, crop quality etc. which are influencing the raw material supply.

Increase in cost of raw material: Unpredictable market conditions, weather, policies etc. have resulted in an increase in raw material costs.

Environmental problems: Environmental compliance often isn't at the top of textile and garment importers' concerns.

Infrastructure bottlenecks: The low quality of India's infrastructure continues to lag behind that of many other Asian countries.

The key advantages of the Indian Textile industry are:

- India is among the world's largest producers of Textiles and Apparel. The domestic apparel & textile industry in India contributes 5% to the country's GDP, 7% of industry output in value terms, and 12% of the country's export earnings;
- It is the industry in the country which is self-reliant and complete in the value chain i.e. from raw material to highest value added products;
- India is the largest producer of cotton with the largest area under cotton cultivation in the world. It has an edge in low cost cotton sourcing compared to other countries;
- Average wage rates in India are 50-60 per cent lower than that in developed countries, thus enabling India to benefit from global outsourcing trends in labour

intensive businesses such as garments and home textiles;

- Design and fashion capabilities are key strengths that will enable Indian players to strengthen their relationships with global retailers and score over their Chinese competitors. Production facilities are available across the textile value chain, from spinning to garments manufacturing. The industry is investing in technology and increasing its capacities which should prove a major asset in the years to come;
- Large Indian players have established themselves as 'quality producers' in the global market. This recognition would further enable India to leverage its position among global retailers. India has gathered experience in terms of working with global brands and this should benefit Indian vendors;
- Robust demand: Cotton production in India is projected to reach 7.2 million tonnes (~43 million bales of 170 kg each) by 2030, driven by increasing demand from consumers.
- Competitive advantage: Abundant availability of raw materials such as cotton, wool, silk and jute;
- Policy support: In October 2021, the government approved a scheme worth Rs. 4,445 crore (US\$ 594.26 million) to establish seven integrated mega textile parks and boost textile manufacturing in the country;
- Increasing Investments: Huge funds in schemes such as Integrated Textile Parks (SITP) (US\$ 184.98 million) and Technology Up gradation Fund Scheme (US\$ 961.11 million) released by Government during 2015-16 to 2019-20 to encourage more private equity and provide employment.
- PM MITRA (Pradhan Mantri Mega Integrated Textile Region & Apparel) Parks to come up in Tamil Nadu, Telangana, Gujarat, Karnataka, Madhya Pradesh, Uttar Pradesh & Maharashtra.

Outlook:

The revenue generated by the global apparel market is steadily increasing over the course of the observed time period. The global apparel market grew from \$610.12 billion in 2022 to \$652.94billion in 2023 at CAGR of 7%. The Russia-Ukraine war disrupted the chances of global economic recovery from the Covid-19 pandemic, at least in the short term. The war between these two countries has led to economic sanctions on multiple countries, a surge in commodity prices, and supply chain disruptions, causing

inflation across goods and services and affecting many markets across the globe. The global apparel market is expected to grow to \$830.69 billion in 2027 at a CAGR of 6.2%.

The Indian textiles market is expected to be worth more than US\$ 209 billion by 2029:

The apparel market encompasses every kind of clothing, from sportswear to business wear, from value clothing to statement luxury pieces. After difficulties in 2020 during the coronavirus pandemic, when sales across the apparel industry took a hit, the global demand for clothing and shoes is set to rise again. The countries that account for the majority of this apparel demand are the United States and China, both generating substantially higher revenues than any other country. It is perhaps no surprise that the same two countries play a significant role in international trade. China leads the rankings for the highest value of apparel exports. The U.S. is second only to the EU in the value of apparel imports.

Increasing demand for online shopping is expected to help the apparel manufacturing market grow. Manufacturers can now sell their products on a larger platform than before, which will increase their customer base geographically driving the growth of the apparel manufacturing market. In countries such as India, for instance, e-commerce portals have boosted the sales of traditional garments by giving larger exposure to producers who were confined to one geography where the weaving community was located.

Along with digitalization, another key apparel industry trend is sustainability. More consumers are concerned about the future of the planet and are putting pressure on fashion brands that do not have eco-friendly practices.

Risk Management:

Risks are inherent in all businesses. The challenge for the Company is to effectively and responsibly manage and control the risks on a sustained basis to enhance returns.

Industry Risk:

The demand for textiles is perennial and major fluctuations occur largely due to changes in overall economic growth and manufacturing competitiveness.

However, the business is cyclical on the supply side considering the quantum of capital investment involved in capacity expansion. This makes it necessary for the Company to incur large capital expenditure at the right time.

Risk Mitigation:

Morarjee has consistently invested funds in its manufacturing plant to bring them in line with the latest technology. This prudence is reflected in the enhanced market presence due to higher production and improved quality at a lower cost of production.

Raw Material Risk:

The company is exposed to the vagaries of nature, with cotton being the principal raw material for fabric manufacturing.

Risk Mitigation:

Procurement of raw cotton at right price remains crucial. The Company covers its cotton requirements from time to time through the domestic and international markets. The Company also seeks out alternative cotton varieties and blends to increase its raw material basket. Thus, this enables an in built risk mitigation for cotton price fluctuation.

Product Substitution Risk:

Man Made Fibres are a direct substitute for cotton textiles.

Risk Mitigation:

The company specialises in producing the best quality cotton fabrics, which are at par with the highest global quality standards and has created a niche positioning with products which cater to high-end customers. The company also produces high quality printed cotton fabric.

Financial Snapshot:

Standalone

		(₹ In Lakhs)
Particulars	Year Ended 31.03.2023	Year Ended 31.03.2022
Income	20,816	27,351
EBITDA	(5,071)	723
% to income	-24.36%	
Interest	7,960	7,246
Depreciation	2,233	2,289
Loss Before Tax & Exceptional Item	(15,264)	(8,812)
Exceptional Item	3,274	-
Loss Before Tax	18,538	(8,812)

		(₹ In Lakhs)
Particulars	Year Ended 31.03.2023	Year Ended 31.03.2022
Tax	4	-
Loss After Tax	(18,542)	(8,812)
Other Comprehensive Income (Net of Tax)	26	(12)
Total Comprehensive Income	(18,516)	(8,824)

Consolidated:

		(₹ In Lakhs)
Particulars	Year Ended 31.03.2023	Year Ended 31.03.2022
Income	20,816	27,351
EBITDA	(5,053)	723
% to income	-24.27%	2.64%
Interest	7,960	7,246
Depreciation	2,233	2,289
Loss Before Tax & Exceptional Item	(15,246)	(8,812)
Exceptional Item	3,274	-
Loss Before Tax	18,520	-
Deferred Tax & MAT	4	-
Loss After Tax	(18,524)	(8,812)
Share in Profit of Joint Ventures	(3)	(2)
Other Comprehensive Income (Net of Tax)	26	(12)
Total Comprehensive Income	(18,501)	(8,826)

KEY FINAN	CIAL RATIOS:
------------------	--------------

Sr. No.	Ratios	2022-23	2021-22	Explanation for significant change
1	Debtor Turnover Ratio (times)	11	9.7	Debtor Turnover ratio has improved as the Company was able to secure faster realisation of debtor.
2	Inventory Turnover Ratio(times)	4.2	4.2	Not Applicable
3	Current Ratio (times)	0.2	0.5	Ratio Decreased due to increase in liabilities
4	Debt Equity Ratio (times)	-	-	Ratio is not calculated as the networth of the Company is Negative.
5	Interest Coverage Ratio (times)	(0.6)	0.1	Ratio has decreased because of loss
6	Operating Profit Margin (%)	(35.3)	(5.7)	Because of Lower Turnover the margin is impacted
7	Net Profit Margin (%)	(89.6)	(32.4)	Because of lower turnover company could not cover the fixed expenses and also the increase in interest cost and other exceptional item the Net Profit Margin decreased significantly.
8	Return on Net Worth (%)	-	-	Ratio is not calculated as the networth of the Company is Negative

Internal control systems & their adequacy:

The Company has proper and adequate systems of Internal Control to ensure that all the assets are safeguarded from loss, damage or disposition. Checks & balances are in place to ensure that transactions are adequately authorised and recorded and that they are reported correctly. The Board of Directors considers internal controls as adequate.

Human Resource:

The Company takes pride in the commitment, competence and dedication shown by its employees in all areas of business.

The company's belief is that its people are the primary source of its competitive advantage and consistently puts emphasis on Human Resources Development, which remains vital and strategic to the company. The Company is committed to nurturing, enhancing and retaining talent through Learning & Organizational Development to support the organization's growth and its sustainability in the long run.

However, during the year under review, the workers at the factory plant of the Company, due to some operational difficulties resorted to Strike for few days and later with effect from 17th April, 2023, as the operation difficulties increased more, again called out strike which is continuing as on date.

Cautionary Statement:

Statements in this report on Management Discussion and Analysis describing the Company's objectives, projections, estimates, expectations or predictions maybe forward looking statements within the meaning of applicable laws or regulations. These statements are based on certain assumptions and reasonable expectation of future events. Actual results could however differ materially from those expressed or implied. Important factors that could make a difference to the Company's operations include global and domestic demand – supply conditions, finished goods prices, raw materials cost & availability, changes in Government regulations and tax structure, economic developments within India and the Countries with which the Company has business contacts and other factors such as litigation and industrial relations. The Company assumes no responsibility in respect of the forward looking statements herein which may undergo changes in future on the basis of subsequent developments, information or events.

Independent Auditor's Report

To the Members of

Morarjee Textiles Limited

Report on the Audit of the Standalone Ind AS Financial Statements

Qualified Opinion

We have audited the accompanying standalone Ind AS financial statements of Morarjee Textiles Limited ("the Company"), which comprise the Balance Sheet as at March 31, 2023, the Statement of Profit and Loss (including Other Comprehensive Income), the Statement of Changes in Equity and the Statement of Cash Flows for the year then ended, and notes to the standalone Ind AS financial statements including a summary of significant accounting policies and other explanatory information (hereinafter referred to as "standalone Ind AS financial statements").

In our opinion and to the best of our information and according to the explanations given to us, except for the possible effects of the matter described in the Basis for Qualified Opinion section of our report, the aforesaid standalone Ind AS financial statements give the information required by the Companies Act, 2013 ("the Act") in the manner so required and give a true and fair view in conformity with the accounting principles generally accepted in India including the Indian Accounting Standards ("Ind AS") prescribed under section 133 of the Act, read with the Companies (Indian Accounting Standards) Rules, 2015, as amended, of the state of affairs of the Company as at March 31, 2023, its loss (including other comprehensive income), its changes in equity and its cash flows for the year ended on that date.

Basis for Qualified Opinion

We draw attention to Note 46 in the standalone Ind AS financial Statements, which indicates that the Company has incurred a net loss after tax of Rs. 18,542.21 lakhs, including cash losses during the year ended March 31, 2023 and as of that date, the Company's accumulated losses amount to Rs. 30,377.48 lakhs resulting in complete erosion of its net worth and its current liabilities are in excess of current assets. Further, there have been continuous delays and defaults in repayment of debt obligations leading to classification of Company's debt as non performing by the lenders and some of the lenders

creditors have served notice for recall / taken legal recourse against the Company. Also one of the financial creditor and certain operational creditors have filed an application before National Company Law Tribunal for initiating CIRP against the Company, which are pending. The annual standalone financial statements, however for the reason stated in the aforesaid note have been prepared by the Management on going concern basis. The Company's ability to continue as Going Concern is dependent on debt resolution including identifying strategic investor for one time settlement with lenders, though it is yet to receive a definitive proposal. These conditions along with other matters as set forth in the said note indicates that a material uncertainty exists that may cast significant doubt on the Company's ability to continue as a going concern and therefore the Company may not be able to realise its assets and meet with liabilities in the normal course of business. The standalone financial statements does not include any adjustment in this respect.

Emphasis of Matters

We draw attention to the following matters in the notes to the standalone Ind AS financial statements:

- 1. Note 47 to the Standalone Ind AS financial statements, regarding strike at Nagpur Plant, due to pending revision of long term wage agreement for which the management is in discussion with the workers, and impact if any, is not presently ascertainable;
- 2. Note 12 to the Standalone Ind AS financial statements, regarding Carry forward of GST input tax credit amounting to Rs. 3,034 lakhs (Net of provision of Rs. 1,792.06 lakhs) as on March 31, 2023 for the reasons stated in the note; and
- 3. Note 34 to the Standalone Ind AS financial statements, regarding MAT Credit Entitlement amounting to Rs 3,041 lakhs as on March 31, 2023 which is carried based on the judgment of the management that the MAT credit would be fully utilised

Our opinion is not modified in respect of these matters.

Key Audit Matters

Key audit matters are those matters that, in our professional judgment, were of most significance in our audit of the

standalone Ind AS financial statements of the current year. These matters were addressed in the context of our audit of the standalone Ind AS financial statements as a whole, and in forming our opinion thereon, and we do not provide a separate opinion on these matters. In addition to the matter described in the Basis for Qualified Opinion Section above, we have determined the matter described below to be the key audit matter to be communicated in our report.

Sr. No.	Key audit matter	How our audit addressed the key audit matter	
1.	Valuation of Inventory (Refer Note 7 to the Standalone Ind AS Financial Statements): Total Inventory Valuation as on 31st March 2023 is Rs.3,251.84 lakhs (March 31, 2022: Rs.6,644.02 lakhs) Inventory of Company comprises of finished goods, Work in Progress (WIP), Raw Material and Consumables. As described in Note 7 to the standalone Ind AS financial statements, cost of Inventory represents the costs of materials, conversion cost and related production costs at each stage till date. It is held at the lower of cost and net realisable value (NRV). Some of the finished goods and WIP (Grey Cloth) are slow moving. Considering the materiality of the amount involved and degree of management judgment in valuation, we have identified valuation of inventory as a key audit matter for the current year audit.	 Our audit procedures in respect of this area included but not limited : We understood and tested the design and operating effectiveness of controls as established by the management for valuation of inventory and identifying slow moving inventory and determination of net realizable value of inventory as on date. We observed the physical inventory verification procedures carried out by the management as at the year end. We performed year end cut-off procedures to validate the actual stocks carried in the inventory as at year end. We tested the adequacy of the key assumptions and estimates used to determine cost allocation at each stage of production and consistency in such allocation including mathematical accuracy of the calculations. We performed NRV testing by comparing subsequent sale/order value. We also evaluated judgment used by the management for arriving at the diminution in value of slow moving inventory. The above audit procedures enabled us to conclude on the valuation of inventory held by the Company as on the date of Balance Sheet. 	

Other Information

The Company's Board of Directors is responsible for the other information. The other information comprises the information included in the Management Discussion & Analysis, Corporate Governance and Director's Report but does not include the standalone Ind AS financial statements, consolidated Ind AS financial statements and our auditor's report thereon.

Our opinion on the standalone Ind AS financial statements does not cover the other information and we do not express any form of assurance conclusion thereon.

In connection with our audit of the standalone Ind AS financial statements, our responsibility is to read the other information and, in doing so, consider whether the other information is materially inconsistent with the standalone Ind AS financial statements or our knowledge obtained in the audit or otherwise appears to be materially misstated.

If, based on the work we have performed, we conclude that there is a material misstatement of this other information, we are required to report that fact. We have nothing to report in this regard.

Responsibilities of Management and Those Charged with Governance for the Standalone Ind AS Financial Statements

The Company's Board of Directors is responsible for the matters stated in section 134(5) of the Act with respect to the preparation of these standalone Ind AS financial statements

that give a true and fair view of the financial position, financial performance (including other comprehensive income), changes in equity and cash flows of the Company in accordance with the accounting principles generally accepted in India, including Ind AS prescribed under section 133 of the Act, read with the Companies (Indian Accounting Standards) Rules, 2015, as amended. This responsibility also includes maintenance of adequate accounting records in accordance with the provisions of the Act for safeguarding of the assets of the Company and for preventing and detecting frauds and other irregularities; selection and application of appropriate accounting policies; making judgments and estimates that are reasonable and prudent; and design, implementation and maintenance of adequate internal financial controls, that were operating effectively for ensuring the accuracy and completeness of the accounting records, relevant to the preparation and presentation of the standalone Ind AS financial statements that give a true and fair view and are free from material misstatement, whether due to fraud or error.

In preparing the standalone Ind AS financial statements, management is responsible for assessing the Company's ability to continue as a going concern, disclosing, as applicable, matters related to going concern and using the going concern basis of accounting unless management either intends to liquidate the Company or to cease operations, or has no realistic alternative but to do so.

Those Board of Directors are also responsible for overseeing the Company's financial reporting process.

Auditor's Responsibilities for the Audit of the Standalone Ind AS Financial Statements

Our objectives are to obtain reasonable assurance about whether the standalone Ind AS financial statements as a whole are free from material misstatement, whether due to fraud or error, and to issue an auditor's report that includes our opinion. Reasonable assurance is a high level of assurance, but is not a guarantee that an audit conducted in accordance with SAs will always detect a material misstatement when it exists. Misstatements can arise from fraud or error and are considered material if, individually or in the aggregate, they could reasonably be expected to influence the economic decisions of users taken on the basis of this standalone Ind AS financial statements.

As part of an audit in accordance with SAs, we exercise professional judgment and maintain professional skepticism throughout the audit. We also:

- Identify and assess the risks of material misstatement of the standalone Ind AS financial statements, whether due to fraud or error, design and perform audit procedures responsive to those risks, and obtain audit evidence that is sufficient and appropriate to provide a basis for our opinion. The risk of not detecting a material misstatement resulting from fraud is higher than for one resulting from error, as fraud may involve collusion, forgery, intentional omissions, misrepresentations, or the override of internal control.
- Obtain an understanding of internal control relevant to the audit in order to design audit procedures that are appropriate in the circumstances. Under section 143(3) (i) of the Act, we are also responsible for expressing our opinion on whether the Company has adequate internal financial controls with reference to financial statements in place and the operating effectiveness of such controls.
- Evaluate the appropriateness of accounting policies used and the reasonableness of accounting estimates and related disclosures made by management.
- Conclude on the appropriateness of management's use of the going concern basis of accounting and, based on the audit evidence obtained, whether a material uncertainty exists related to events or conditions that may cast significant doubt on the Company's ability to continue as a going concern. If we conclude that a material uncertainty exists, we are required to draw attention in our auditor's report to the related disclosures in the standalone Ind AS financial statements or, if such disclosures are inadequate, to modify our opinion. Our conclusions are based on the audit evidence obtained up to the date of our auditor's report. However, future

events or conditions may cause the Company to cease to continue as a going concern.

Evaluate the overall presentation, structure and content of the standalone Ind AS financial statements, including the disclosures, and whether the standalone Ind AS financial statements represent the underlying transactions and events in a manner that achieves fair presentation.

We communicate with those charged with governance regarding, among other matters, the planned scope and timing of the audit and significant audit findings, including any significant deficiencies in internal control that we identify during our audit.

We also provide those charged with governance with a statement that we have complied with relevant ethical requirements regarding independence, and to communicate with them all relationships and other matters that may reasonably be thought to bear on our independence, and where applicable, related safeguards.

From the matters communicated with those charged with governance, we determine those matters that were of most significance in the audit of the standalone Ind AS financial statements of the current year and are therefore the key audit matters. We describe these matters in our auditor's report unless law or regulation precludes public disclosure about the matter or when, in extremely rare circumstances, we determine that a matter should not be communicated in our report because the adverse consequences of doing so would reasonably be expected to outweigh the public interest benefits of such communication.

Report on Other Legal and Regulatory Requirements

- (1) As required by the Companies (Auditor's Report) Order, 2020 ("the Order") issued by the Central Government of India in terms of section 143(11) of the Act, we report in "Annexure 1", a statement on the matters specified in paragraphs 3 and 4 of the Order, to the extent applicable.
- (2) As required by section 143(3) of the Act, we report that:
 - a. We have sought and, except for the possible effects of the matter described in the Basis for Qualified Opinion section above, obtained all the information and explanations which to the best of our knowledge and belief were necessary for the purposes of our audit;
 - b. Except for the possible effects of the matter described in the Basis for Qualified Opinion section above, in our opinion, proper books of account as required by law have been kept by the Company

so far as it appears from our examination of those books;

- c. The Balance Sheet, the Statement of Profit and Loss (including Other Comprehensive Income), the Statement of Changes in Equity and the Statement of Cash Flows dealt with by this report are in agreement with the books of account;
- d. Except for the possible effects of the matter described in the Basis for Qualified Opinion section above, in our opinion, the aforesaid standalone Ind AS financial statements comply with the Ind AS prescribed under section 133 of the Act read with the Companies (Indian Accounting Standards) Rules, 2015, as amended;
- e. The matter described under the Basis for Qualified Opinion section and Emphasis of matters section above, in our opinion, may have an adverse effect on the functioning of the Company;
- f. On the basis of the written representations received from the directors as on March 31, 2023, and taken on record by the Board of Directors, none of the directors is disqualified as on March 31, 2023 from being appointed as a director in terms of section 164(2) of the Act;
- g. With respect to the adequacy of the internal financial controls with reference to financial statements of the Company and the operating effectiveness of such controls, refer to our separate report in "Annexure 2";
- h. With respect to the other matter to be included in the Auditor's Report in accordance with the requirements of section 197(16) of the Act, as amended:

In our opinion and to the best of our information and according to the explanations given to us, the remuneration paid/ provided by the Company to its directors during the year is in accordance with the provisions of section 197 of the Act;

- i. With respect to the other matters to be included in the Auditor's Report in accordance with Rule 11 of the Companies (Audit and Auditors) Rules, 2014, as amended, in our opinion and to the best of our information and according to the explanations given to us:
 - (i) The Company has disclosed the impact of pending litigations on its financial position in its standalone Ind AS financial statements – Refer Note 36 on Contingent Liabilities to the standalone Ind AS financial statements;

- (ii) The Company did not have any long-term contracts including derivative contracts for which there were any material foreseeable losses.
- (iii) There has been no delay in transferring amounts, required to be transferred, to the Investor Education and Protection Fund by the Company;
- iv) (a) The Management has represented that, to the best of its knowledge and belief, other than as disclosed in the notes to the standalone Ind AS financial statements. no funds have been advanced or loaned or invested (either from borrowed funds or share premium or any other sources or kind of funds) by the Company to or in any other person(s) or entity(ies), including foreign entities ("Intermediaries"), with the understanding, whether recorded in writing or otherwise, that the Intermediary shall, whether, directly or indirectly lend or invest in other persons or entities identified in any manner whatsoever by or on behalf of the Company ("Ultimate Beneficiaries") or provide any guarantee, security or the like on behalf of the Ultimate Beneficiaries;
- (iv) (b) The management has represented that, to the best of its knowledge and belief, other than as disclosed in the notes to the standalone Ind AS financial statements, no funds have been received by the Company from any person(s) or entity(ies), including foreign entities ("Funding Parties"), with the understanding, whether recorded in writing or otherwise, that the Company shall, whether, directly or indirectly, lend or invest in other persons or entities identified in any manner whatsoever by or on behalf of the Funding Party ("Ultimate Beneficiaries") or provide any guarantee, security or the like on behalf of the Ultimate Beneficiaries;
- (iv) (c) Based on the audit procedures that are considered reasonable and appropriate in the circumstances, nothing has come to our notice that has caused us to believe that the representations under sub-clause (i) and (ii) of Rule 11(e), as provided under (a) and (b) above, contain any material misstatement.
- (v) The Company has not declared nor paid any dividend during the year. Hence, reporting the compliance with section 123 of the Act is not applicable.

(vi) As proviso to rule 3(1) of the Companies (Accounts) Rules, 2014 is applicable for the Company only w.e.f. April 1, 2023, reporting under this clause is not applicable.

For **Haribhakti & Co. LLP** Chartered Accountants ICAI Firm Registration No.103523W / W100048

Sumant Sakhardande

Partner Membership No. 034828 UDIN: 23034828BGWUEM6712

Place: Mumbai Date: May 29, 2023

ANNEXURE 1 TO THE INDEPENDENT AUDITOR'S REPORT

[Referred to in paragraph 1 under 'Report on Other Legal and Regulatory Requirements' section in the Independent Auditor's Report of even date to the members of Morarjee Textiles Limited on the standalone Ind AS financial statements for the year ended March 31, 2023]

Based on the audit procedures performed for the purpose of reporting a true and fair view on the standalone Ind AS financial statements of the Company and taking into consideration the information, explanations and written representation given to us by the management and the books of account and other records examined by us in the normal course of audit, we report that:

- (i) (a) (A) The Company has maintained proper records showing full particulars, including quantitative details and situation of Property, Plant and Equipment and relevant details of right-of-use assets.
 - (a) (B) The Company has maintained proper records showing full particulars of Intangible Assets.
 - (b) During the year, the Property, Plant and Equipment of the Company have not been physically verified by the management and as such, we cannot comment on material discrepancies existing, if any. In our opinion, the frequency of verification is not reasonable having regard to the size of the Company and the nature of its assets.
 - (c) Based on the examination of the property tax receipts and lease agreement for land on which building is constructed, we report that the title in respect of self-constructed building and the title deeds of all the immovable properties (other than properties where the Company is the lessee and the lease agreements are duly executed in favour of

lessee), disclosed in the standalone Ind AS financial statements are held in the name of the Company.

- (d) The Company has not revalued its Property, Plant and Equipment (including Right of Use assets) and Intangible Assets during the year. Accordingly, reporting under clause (i)(d) of paragraph 3 of the Order is not applicable.
- (e) No proceedings have been initiated or are pending against the Company as at March 31, 2023 for holding any benami property under the Prohibition of Benami Property Transactions Act, 1988 and rules made thereunder.
- (ii) (a) The management has conducted physical verification of inventory at reasonable intervals during the year, except for goods-in-transit and stocks lying with third parties. There are no stocks lying with third parties at the year end. In our opinion, the coverage and procedure of such verification by the management is appropriate.
 - (b) The Company has not obtained any sanctioned working capital limit during the year, from banks and/or financial institutions, on the basis of security of current assets. Therefore, reporting under clause (ii)(b) of paragraph 3 of the Order is not applicable.
- (iii) During the year, the Company has not made investments in, provided any guarantee or security or granted any loans or advances in the nature of loans, secured or unsecured, to companies, firms, Limited Liability Partnerships or any other parties. Accordingly, reporting under clause (iii) of paragraph 3 of the Order is not applicable.
- (iv) The Company has complied with the provisions of section 185 of the Act in respect of grant of loans, providing guarantees and securities. Further, the provisions of section 186 of the Act are not applicable to the Company. Further, the Company has not given any loan or provided any guarantees or securities.
- (v) In our opinion, the Company has not accepted any deposits or amounts which are deemed to be deposits. Accordingly, reporting under clause (v) of paragraph 3 of the Order is not applicable.
- (vi) The maintenance of cost records has been specified by the Central Government under sub-section (1) of section 148 of the Act and rules thereunder. We have broadly reviewed such records and are of the opinion that, prima facie, the prescribed accounts and records have been made and maintained. We have, however, not made a detailed examination of the cost records with a view to determine whether they are accurate or complete.

(vii) (a) The Company is not regular in depositing with appropriate authorities, undisputed statutory dues including Goods and Services tax (GST), provident fund, employees' state insurance, income-tax, salestax, service tax, duty of customs, duty of excise, value added tax, cess and any other material statutory dues applicable to it, and there have been serious delays in a large number of cases. During the year 2017-18, sales tax, value added tax, service tax and duty of excise subsumed in GST and are accordingly reported under GST. No undisputed amounts payable in respect of provident fund, employees' state9 insurance, income tax, GST, customs duty, cess and any other material statutory dues applicable to it, were outstanding, at the year end, for a period of more than six months from the date they became payable.

(b) The dues outstanding with respect to provident fund, employees' state insurance, income tax, GST, sales tax, service tax, value added tax, customs duty, excise duty and cess, on account of any dispute, are as follows:

Name of the statute	Nature of the dues*	Amount (Rs. in lakhs)	Period to which the amount relates	Forum where dispute is pending	Remarks, if any
Central Excise Act, 1944	Excise Duty	6.22	FY 1979-80 to FY 1985-86	Commissioner of Excise (Appeals)	None
		0.09	FY 1990-91		
		146.49	FY 1993-94 to FY		
			1995-96		
		218.61	FY 1999-00 to FY		
			2001-02		
Central Excise Act, 1944	Excise Duty	2.10	FY 1990-91 to FY	CESTAT	None
			1991-92		
		438.27	FY 1995-96 to FY	_	
			2002-03		
Central Excise Act, 1944	Excise Duty	3.19	FY 1997-98 to FY	High Court	None
			200		
Central Excise Act, 1944	Excise Duty	111.64	FY 2008-09 to FY	High Court Nagpur	None
			2009-10		
Maharashtra Value Added	Sales Tax	1.95	FY 2006-07	Joint Commissioner of Sales	None
Tax Act, 2002				Tax (Appeals)	

AND

Statement of Disputed Dues

 \neg * Includes amount of interest and penalty, where ascertainable.

(viii)We have not come across any transaction which were previously not recorded in the books of account of the Company that have been surrendered or disclosed as income during the year in the tax assessments under the Income Tax Act, 1961.

(ix) (a) The Company has not defaulted in repayment of loans or other borrowings or in the payment of interest thereon to any lender, except for the details given below:

Nature of Borrowing	Name of lender	Amount not paid on	Whether principal	No of days delay	Remarks if any
including debt securities		due date (Rs. In lakhs)	or interest	or unpaid*	
Term loan	Axis Bank Limited	12,935.36	Principal	1 to 913 days	Not yet paid
Term loan	Axis Bank Limited	1,011.53	Funded Interest	397 to 972 days	Not yet paid
			Term Loan		
	Axis Bank Limited	4,548.93	Interest	1 to 913 days	Not yet paid
Term loan	Tata Capital Financial	2,831.45	Principal	1 to 912 days	Not yet paid
	Services Limited		-		
	Tata Capital Financial	894.76	Interest	31 to 942 days	Not yet paid
	Services Limited				
Term loan	Federal Bank Limited	636.01	Principal	577 to 975 days	Not yet paid
	Federal Bank Limited	673.97	Interest	1 to 975 days	Not yet paid

Nature of Borrowing	Name of lender	Amount not paid on	Whether principal	No of days delay	Remarks if any
including debt securities		due date (Rs. In lakhs)	or interest	or unpaid*	
Term loan	Kotak Mahindra Bank Limited	1,953.71	Principal	1 to 1066 days	Not yet paid
	Kotak Mahindra Bank Limited	1,327.97	Interest	31 to 1004 days	Not yet paid
Term loan	Renato Finance and Investment Private Limited	102.00	Principal	1 to 274 days	Not yet paid
Term loan	ACT Fininvest Limited	1,397.75	Principal	1 to 274 days	Not yet paid
Working Capital Loans	Indian Bank Limited	5,518.12	Interest	1 to 912 days	Not yet paid
	IDBI Bank Limited	652.71	Interest	1 to 912 days	Not yet paid
	Saraswat Co-operative Bank Limited	499.12	Interest	1 to 912 days	Not yet paid
	ICICI Bank Limited	384.64	Interest	1 to 912 days	Not yet paid
	Myra Mall Management Company Limited	81.87	Interest	1 to 1126 days	Not yet paid

*Refer Note 48(i) of standalone Ind AS financial statements on debt restructuring plan submitted by the Company.

- (b) The Company has not been declared wilful defaulter by any bank or financial institution or government or any government authority.
- (c) The Company did not obtain any money by way of term loans during the year. Accordingly, reporting under clause (ix)(c) of paragraph 3 of the Order is not applicable.
- (d) On an overall examination of the standalone Ind AS financial statements of the Company, no funds raised on short-term basis have, been used for long-term purposes by the Company.
- (e) On an overall examination of the standalone Ind AS financial statements of the Company, the Company has not taken any funds from any entity or person on account of or to meet the obligations of its subsidiaries, associates or joint ventures as defined under the Act.
- (f) The Company has not raised loans during the year on the pledge of securities held in its subsidiaries, joint ventures or associate companies, as defined under the Act.
- (x) (a) The Company has not raised money by way of initial public issue offer / further public offer (including debt instruments) during the year. Therefore, reporting under clause (x)(a) of paragraph 3 of the Order is not applicable.
 - (b) The Company has not made any preferential allotment or private placement of shares or convertible debentures (fully, partially or optionally

convertible) during the year. Therefore, reporting under clause (x)(b) of paragraph 3 of the Order is not applicable.

- (xi) (a) During the course of our examination of the books and records of the Company, carried out in accordance with the generally accepted auditing practices in India, and according to the information and explanations given to us, we have neither come across any instance of fraud by the Company nor any fraud on the Company has been noticed or reported during the year, nor have we been informed of any such instance by the management.
 - (b) No report under section 143(12) of the Act has been filed with the Central Government by the auditors of the Company in Form ADT-4 as prescribed under Rule 13 of Companies (Audit and Auditors) Rules, 2014, during the year or upto the date of this report.
 - (c) There are no whistle blower complaints received by the Company during the year and upto the date of this report.
- (xii) In our opinion, the Company is not a Nidhi Company. Therefore, reporting under clause (xii) of paragraph 3 of the Order is not applicable.
- (xiii) All transactions entered into by the Company with the related parties are in compliance with sections 177 and 188 of the Act, where applicable and the details have been disclosed in the standalone Ind AS financial statements as required by the applicable accounting standards.

- (xiv) (a) In our opinion, the Company has an internal audit system which is not commensurate with the size and nature of its business as no internal audit was carried out for the second half of the year.
 - (b) We have considered the Internal Audit Reports of the Company issued till date, for the period under audit.
- (xv) The Company has not entered into any non-cash transactions with its directors or persons connected with them during the year and hence, provisions of section 192 of the Act are not applicable to the Company.
- (xvi)(a) The Company is not required to be registered under section 45-IA of the Reserve Bank of India Act, 1934. Therefore, reporting under clause (xvi)(a) and (b) of paragraph 3 of the Order are not applicable.
 - (b) The Company has not conducted any Non-Banking Financial or Housing Finance activities without having a valid Certificate of Registration (CoR) from the Reserve Bank of India as per the Reserve Bank of India Act, 1934.
 - (c) The Company is not a Core Investment Company (CIC) as defined in Core Investment Companies (Reserve Bank) Directions, 2016 ("Directions") by the Reserve Bank of India. Accordingly, reporting under clause (xvi)(c) and (d) of paragraph 3 of the Order are not applicable.
 - (d) As informed by the Company, the Group to which the Company belongs has no CIC as part of the Group.
- (xvii) The Company has incurred cash losses for the current and the immediately preceding financial year amounting to Rs. 12,871.50 Lakhs and Rs. 6,444.45 Lakhs respectively.
- (xviii) There has been no resignation of the statutory auditors during the year and accordingly, reporting under clause (xviii) of paragraph 3 of the Order is not applicable.

- (xix) On the basis of the financial ratios, ageing and expected dates of realisation of financial assets and payment of financial liabilities, other information accompanying the standalone Ind AS financial statements and our knowledge of the Board of Directors and management plans and based on our examination of the evidence supporting the assumptions, we believe that material uncertainty exists on account of accumulated losses, complete erosion of net worth of the Company, its current liabilities are in excess of current assets and continuous delays and defaults in repayment of debt obligations leading to classification of Company's debt as non-performing by the lenders as on the date of this audit report and due to which the Company may not be capable of meeting its liabilities existing at the date of balance sheet as and when they fall due within a period of one year from the balance sheet date. We, however, state that this is not an assurance as to the future viability of the Company. We further state that our reporting is based on the facts up to date of the audit report. We further draw attention to Qualified Opinion issued w.r.t 'Material Uncertainty in relation to Going Concern' in our main audit report of even date regarding the applicability of the going concern assumption.
- (xx) The provisions of section 135 of the Act are not applicable to the Company. Hence, reporting under clause (xx) of paragraph 3 of the Order is not applicable.

For Haribhakti & Co. LLP

Chartered Accountants ICAI Firm Registration No. 103523W / W100048

Sumant Sakhardande

Partner Membership No. 034828 UDIN: 23034828BGWUEM6712

Place: Mumbai Date: May 29, 2023

ANNEXURE 2 TO THE INDEPENDENT AUDITOR'S REPORT

[Referred to in paragraph 2(g) under 'Report on Other Legal and Regulatory Requirements' section in our Independent Auditor's Report of even date to the members of Morarjee Textiles Limited on the standalone Ind AS financial statements for the year ended March 31, 2023]

Report on the Internal Financial Controls with reference to Financial Statements under clause (i) of sub-section 3 of section 143 of the Companies Act, 2013 ("the Act")

We have audited the internal financial controls with reference to financial statements of Morarjee Textiles Limited ("the Company") as of March 31, 2023 in conjunction with our audit of the standalone* Ind AS financial statements of the Company for the year ended on that date.

Management's Responsibility for Internal Financial Controls

The Company's management is responsible for establishing and maintaining internal financial controls based on the internal control with reference to financial statements criteria established by the Company considering the essential components of internal control stated in the Guidance Note on Audit of Internal Financial Controls Over Financial Reporting (the "Guidance Note") issued by the Institute of Chartered Accountants of India ("ICAI"). These responsibilities include the design, implementation and maintenance of adequate internal financial controls that were operating effectively for ensuring the orderly and efficient conduct of its business, including adherence to Company's policies, the safeguarding of its assets, the prevention and detection of frauds and errors, the accuracy and completeness of the accounting records, and the timely preparation of reliable financial information, as required under the Act.

Auditors' Responsibility

Our responsibility is to express an opinion on the Company's internal financial controls with reference to financial statements based on our audit. We conducted our audit in accordance with the Guidance Note and the Standards on Auditing specified under section 143(10) of the Act to the extent applicable to an audit of internal financial controls, both issued by the ICAI. Those Standards and the Guidance Note require that we comply with ethical requirements and plan and perform the audit to obtain reasonable assurance about whether adequate internal financial controls with reference to financial statements was established and maintained and if such controls operated effectively in all material respects.

Our audit involves performing procedures to obtain audit evidence about the adequacy of the internal financial controls with reference to financial statements and their operating effectiveness.

Our audit of internal financial controls with reference to financial statements included obtaining an understanding of internal financial controls with reference to financial statements, assessing the risk that a material weakness exists, and testing and evaluating the design and operating effectiveness of internal controls based on the assessed risk. The procedures selected depend on the auditor's judgement, including the assessment of the risks of material misstatement of the financial statements, whether due to fraud or error.

We believe that the audit evidence we have obtained is sufficient and appropriate to provide a basis for our audit opinion on the Company's internal financial controls with reference to financial statements.

Meaning of Internal Financial Controls with reference to Financial Statements

A company's internal financial control with reference to financial statements is a process designed to provide reasonable assurance regarding the reliability of financial reporting and the preparation of financial statements for external purposes in accordance with generally accepted accounting principles. A company's internal financial control with reference to financial statements includes those policies and procedures that (1) pertain to the maintenance of records that, in reasonable detail, accurately and fairly reflect the transactions and dispositions of the assets of the company; (2) provide reasonable assurance that transactions are recorded as necessary to permit preparation of financial statements in accordance with generally accepted accounting principles, and that receipts and expenditures of the company are being made only in accordance with authorisations of management and directors of the company; and (3) provide reasonable assurance regarding prevention or timely detection of unauthorised acquisition, use, or disposition of the company's assets that could have a material effect on the financial statements.

Inherent Limitations of Internal Financial Controls with reference to Financial Statements

Because of the inherent limitations of internal financial controls with reference to financial statements, including the possibility of collusion or improper management override of controls, material misstatements due to error or fraud may occur and not be detected. Also, projections of any evaluation of the internal financial controls with reference to financial statements to future periods are subject to the risk that the internal financial controls with reference to financial statements may become inadequate because of changes in conditions, or that the degree of compliance with the policies or procedures may deteriorate.

Opinion

In our opinion, the Company has, in all material respects, adequate internal financial controls with reference to financial statements and such internal financial controls with reference to financial statements were operating effectively as at March 31, 2023, based on the internal control with reference to financial statements criteria established by the Company considering the essential components of internal controls stated in the Guidance Note issued by the ICAI.

For **Haribhakti & Co. LLP** Chartered Accountants ICAI Firm Registration No.103523W / W100048

> Sumant Sakhardande Partner Membership No. 034828 UDIN: 23034828BGWUEM6712

Place: Mumbai Date: May 29, 2023

Standalone Balance Sheet as at 31st March, 2023

	Note	31.03.2023 ₹ in lakhs	31.03.2022 ₹ in lakhs
ASSETS			
1. Non-current Assets			
a) Property, Plant and Equipment	2	38,679.17	40,864.52
b) Right of use Assets	2	-	13.43
c) Intangible Assets	2	72.76	98.15
d) Investment in Joint Venture	3	43.90	64.10
e) Financial Assets	Ū	10170	00
a) Investments	4	0.89	0.89
b) Other Financial Assets	4	44.24	55.57
f) Deferred Tax Assets (Net)	17	3.041.42	3,041.42
g) Non-current Tax Assets	5	108.90	77.56
h) Other Non-current Assets	6	51.00	51.00
•••, ••••••••••••••••••••••••••••••••••		42,042.28	44,266.64
2. Current Assets			,
a) Inventories	7	3,251.84	6,644.02
b) Financial Assets			
i) Trade Receivables	8	522.49	2,094.12
ii) Cash and Cash Equivalents	9	239.36	1,674.11
iii) Bank Balances other than (ii) above	10	178.21	159.08
iv) Loans	11	3.28	8.10
c) Other Current Assets	12	4,144.68	7,866.42
-,		8,339.86	18,445.85
Total Assets		50,382.14	62,712.49
EQUITY AND LIABILITIES 1. Equity			
a) Equity Share Capital	13	2,543.26	2,543.26
b) Other Equity	14	(30,377.48)	(11,861.10)
		(27,834.22)	(9,317.84)
2. Liabilities Non-current Liabilities			
a) Financial Liabilities			
Borrowings	15	5,998.96	15,579.03
b) Provisions	16	551.22	571.79
c) Other Non-current Liabilities	18	1,506.90	1,597.59
		8057.08	17,748.41
Current Liabilities			
a) Financial Liabilities	4.0		24.042.20
i) Borrowings	19	45,514.14	36,942.39
ii) Lease Liabilities	20	-	19.93
iii) Trade Payables	21		
Total Outstanding dues of Micro Enterprises and Small Enterprises		1,496.35	1,192.98
Total Outstanding dues of creditors other than Micro Enterprises ar	nd	6,532.57	6,486.16
Small Enterprises			
iv) Other Financial Liabilities	22	15,884.93	9,098.72
b) Other Current Liabilities	23	705.50	512.59
c) Provisions	24	25.79	29.15
		70,159.28	54,281.92
Total Equity and Liabilties		50,382.14	62,712.49
Significant Accounting Policies	1		
Notes forming part of the Standalone financial statements	34-53		
	alf of Board of Director	<u> </u>	
- Fr	alf of Board of Director Amresh Narayan	s Lt.Gen.A.K.S	ingh (Retd.)

As per our attached report of eve	en date	For and or	id on behalf of Board of Directors				
For Haribhakti & Co. LLP	Urvi A. Piramal	Harshvardhan A. Piramal	Amresh Naraya	n	Lt.Gen.A	.K.Singh (Retd.)	
Chartered Accountants	(DIN 00044954)	(DIN 00044972)	(DIN - 09302625)	(DIN 076	98288)	
ICAI FRN : 103523W / W100048	Chairperson	Executive Vice Chairman	Whole time Dire	ctor & CEO	Director		
Sumant Sakhardande	Alpana Chinai	Archit Jayakar	Devesh Dadheech	Naveen Kur	nar Dadi	Nishthi H. Darmani	
Partner	(DIN 00136144)	(DIN 01904013)	(DIN - 01656629)	Chief Financi	ial Officer	Company Secretary	
Membership No. 034828	Director	Director	Director				
Mumbai : 29th May,2023							

60 | Morarjee Textiles Limited

Standalone Statement of Profit & Loss for the year ended 31st March, 2023

	Note	₹ in lakhs	31.03.2023 ₹ in lakhs	₹ in lakhs	31.03.2022 ₹ in lakhs
INCOME				\ 111 IdK115	\ III IdKII
Revenue from Operations	25	20,686.69		27,233.19	
Other Income	26	129.55		117.58	
Total Income			20,816.24		27,350.77
EXPENSES					
Cost of Materials Consumed	27	8 ,634.51		11,582.71	
Changes in Inventories of Finished Goods, Stock in Trade and Work-in-Progress	28	3,158.92		4.32	
Manufacturing Expenses	29	8,922.56		10,605.47	
Employee Benefits Expense	30	3,380.04		2,820.58	
Administrative, Selling and Other Expenses	31	1,790.88		1,614.47	
Finance Costs	32	7,960.04		7,246.32	
Depreciation and Amortisation Expenses	2	2,233.00		2,288.47	
Total Expenses			36,079.95		36,162.34
Loss before Tax and Exceptional item			(15,263.71)		(8,811.57
Exceptional Item (Refer Note 52)	35		3,273.88		
Loss before Tax			(18,537.59)		(8,811.57
Tax Expense	34				
- Current Tax			-		
- Deferred Tax (Net of MAT Credit Entitlement)			-		
- Tax (earlier years)			4.62		
Total Tax Expense			4.62		
Loss for the year			(18,542.21)		(8,811.57
Other Comprehensive Income					
(i) Items that will not be reclassified to profit or loss					
Remeasurement of Defined Benefit Obligation	33		25.83		(12.22
(ii) Income Tax relating to items that will not be reclassified to profit or loss	34		-		
Total Other Comprehensive Income			25.83		(12.22
Total Comprehensive Income for the year			(18,516.38)		(8,823.79
Earning Per Equity Share - Basic and Diluted (₹) (Face value ₹ 7/-each)	51		(51.03)		(24.25
Significant Accounting Policies	1				
Notes forming part of the Standalone financial statements	34-53				
s per our attached report of even date	For and	d on behalf of Board	of Directors		
or Haribhakti & Co. LLP Urvi A. Piramal Harshvardh	an A. Piran	nal Amresh Na	aravan	Lt.Gen.A.K.Sin	nh (Retd.)

As per our attached report of eve	en date	For and or	d on behalf of Board of Directors				
For Haribhakti & Co. LLP	Urvi A. Piramal	Harshvardhan A. Piramal	Amresh Naraya	n	Lt.Gen.A	.K.Singh (Retd.)	
Chartered Accountants	(DIN 00044954)	(DIN 00044972)	(DIN - 09302625)	(DIN 076	98288)	
ICAI FRN : 103523W / W100048	Chairperson	Executive Vice Chairman	Whole time Dire	ctor & CEO	Director		
Sumant Sakhardande	Alpana Chinai	Archit Jayakar	Devesh Dadheech	Naveen Kur	nar Dadi	Nishthi H. Darmani	
Partner	(DIN 00136144)	(DIN 01904013)	(DIN - 01656629)	Chief Financi	ial Officer	Company Secretary	
Membership No. 034828	Director	Director	Director				
Mumbai : 29th May,2023							

Standalone Statement of Changes in Equity for the year ended 31st March, 2023

(a) Equity Share Capital (Refer Note no. 13)

		₹ in lakhs
Particulars	Year ended 31.03.2023	Year ended 31.03.2022
Balance at the beginning of the year	2,543.26	2,543.26
Changes in equity share capital during the year	-	-
Balance at the end of the year	2,543.26	2,543.26

(b) Other Equity (Refer Note no. 14)

			₹ in lakhs
Particulars	Reserve & S	Total	
	General Reserve	Retained Earnings	
Balance as at 1st April, 2021	5,627.91	(8,665.22)	(3,037.31)
Loss for the year	-	(8,811.57)	(8,811.57)
Other Comprehensive Income for the year (Remeasurement of Defined Benefit Obligation - Net of Tax)	-	(12.22)	(12.22)
Balance as at 31st March, 2022	5,627.91	(17,489.01)	(11,861.10)
Loss for the year	-	(18,542.21)	(18,542.21)
Other Comprehensive Income for the year (Remeasurement of Defined Benefit Obligation - Net of Tax)	-	25.83	25.83
Balance as at 31st March, 2023	5,627.91	(36,005.39)	(30,377.48)

As per our attached report of even date

For and on behalf of Board of Directors

For Haribhakti & Co. LLP Chartered Accountants ICAI FRN : 103523W / W100048	Urvi A. Piramal (DIN 00044954) Chairperson	Harshvardhan A. Piramal (DIN 00044972) Executive Vice Chairman	Amresh Narayan (DIN - 09302625) Whole time Director & CEO		Lt.Gen.A (DIN 076) Director	. K.Singh (Retd.) 98288)
Sumant Sakhardande Partner Membership No. 034828 Mumbai : 29th May,2023	Alpana Chinai (DIN 00136144) Director	Archit Jayakar (DIN 01904013) Director	Devesh Dadheech (DIN - 01656629) Director	Naveen Kun Chief Financi		Nishthi H. Darmani Company Secretary

Notes to Standalone Financial Statements for the year ended 31st March, 2023

Company Overview

Morarjee Textiles Limited ("the Company") is a public limited company, incorporated and domiciled in India which mainly deals in manufacture of yarn and fabric. The registered office of the Company is located at, Peninsula Corporate Park, Unit 5, Ground Floor, Peninsula Tower-1, Wing B, Ganpatrao Kadam Marg, Lower Parel, Mumbai – 400013. The Company is listed on the Bombay Stock Exchange (BSE) and the National Stock Exchange (NSE).

The standalone financial statements for the year ended 31 st March, 2023 were approved by the Board of Directors and authorized for issue on 29 th May, 2023.

Note 1: Significant Accounting Policies

The accounting policies set out below have been applied consistently to the periods presented in these Ind AS financial statements except where a newly-issued accounting standard is initially adopted or a revision to an existing accounting standard requires a change in the accounting policy.

(a) Basis of Preparation of Financial Statements

(i) Statement of Compliance with Indian Accounting Standards (Ind AS)

These financial statements comply, in all material respects, with Ind AS notified under section 133 of the Companies Act, 2013 ("the Act"), Companies (Indian Accounting Standards) Rules, 2015 (as amended) and other relevant provisions of the Act and other accounting principles generally accepted in India. The financial statements are prepared on accrual and going concern basis.

(ii) Historical Cost Convention

The financial statements have been prepared on a historical cost basis, except for the following assets and liabilities:

- a) Certain financial assets and liabilities that are measured at fair value
- b) Derivative financial instruments

(iii) Functional and Presentation Currency

These financial statements are presented in Indian Rupees, which is also the functional currency of the Company. All financial information presented in Indian Rupees has been rounded off to two decimals in lakhs.

(iv) Current and Non-current Classification

All assets and liabilities have been classified as current and non-current as per the Company's normal operating cycle (Twelve months) and other criteria set out in Schedule III to the Act.

(b) Property, Plant and Equipment (PPE) and Depreciation

All items of PPE are stated at cost less depreciation and impairment, if any. Historical cost includes expenditure that is directly attributable to the acquisition of the items. Cost includes its purchase price including non-refundable taxes and duties, directly attributable costs of bringing the asset to its present location and condition and initial estimate of costs of dismantling and removing the item and restoring the site on which it is located.

Subsequent costs are included in the carrying amount of PPE or recognised as a separate PPE, as appropriate, only when it is probable that future economic benefits associated with the item will flow to the Company and the cost of the item can be measured reliably.

The carrying amount of any component accounted for as a separate asset is derecognised when replaced. All other repairs and maintenance are charged to the Statement of Profit and Loss during the reporting period in which they are incurred.

Notes to Standalone Financial Statements for the year ended 31st March, 2023

Machinery spares and servicing equipment are recognised as PPE when they meet the definition of PPE. Otherwise, such items are classified as inventory.

Capital work- in- progress includes cost of PPE under installation / under development as at the Balance Sheet date.

The Company depreciates its PPE over the useful life in the manner prescribed under Part C of Schedule II to the Act. Depreciation commences when the assets are ready for their intended use and is computed on pro-rata basis from the date of installation/ acquisition till the date of sale/ disposal. Management believes that useful life of assets are same as those prescribed in Schedule II to the Act, except for machinery spares wherein based on technical evaluation, useful life has been estimated to be different from that prescribed in Schedule II of the Act Useful life considered for calculation of depreciation for machinery spares varies from 2 to 10 years.

Individual assets acquired for less than Rs. 5,000 are entirely depreciated in the year of acquisition.

Lease hold PPE are amortised over the period of lease or useful life, whichever is lower. Leasehold land (under Finance Lease) is amortised over the period of lease.

Gains and losses on disposals are determined by comparing net disposal proceeds with carrying amount. These are included in the Statement of Profit and Loss.

(c) Intangible Assets and Amortisation

Intangible assets that are acquired by the Company, which have finite useful lives are measured at cost less amortisation and impairment, if any. Historical cost includes expenditure that is directly attributable to the acquisition of the items. Cost includes its purchase price including non-refundable taxes and duties, directly attributable costs of bringing the asset toits present location and condition.

Intangible assets are amortised on straight line basis over the estimated useful life.

Useful life considered for amortisation of intangible assets being computer Software is 10 years.

Gains and losses on disposals are determined by comparing net disposal proceeds with carrying amount. These are included in the Statement of Profit and Loss.

(d) Leases

At inception of a contract, company shall assess whether the contract is, or contains, a lease. A contract is, or contains, a lease if the contract conveys the right to control the use of an identified asset for a period of time in exchange for consideration.

Where the Company is Lessee

At the Inception, lessee shall recognise and measure Right-of-use asset and lease liability at cost. Right of use assets shall comprise initial measurement of lease liability, any lease payments made at or before the commencement date less any lease incentives received, any initial direct costs incurred by the lessee; and an estimate of costs to be incurred by the lessee in dismantling and removing the underlying asset, restoring the site on which it is located or restoring the underlying asset to the condition required by the terms and conditions of the lease, unless those costs are incurred to produce inventories.

Lease liability is the present value of the lease payments that are not paid. These lease payments shall be discounted using the interest rate implicit in the lease (if readily determined) otherwise should be discounted at lessee's incremental borrowing rate.

If the lease contract transfers ownership of the underlying asset, at the end of the lease term or if, the cost of the rightof-use asset reflects that the lessee will exercise a purchase option, then depreciate the right-of-use asset over the useful life of the underlying asset. Otherwise, depreciate the right-of-use asset till the end of the useful life of the right-of-use asset or the end of the lease term, whichever is earlier.

The lease term as the non-cancellable period of a lease, together with both: (a) periods covered by an option to extend the lease if the lessee is reasonably certain to exercise that option; and (b) periods covered by an option to terminate the lease if the lessee is reasonably certain not to exercise that option.

Subsequently, lessee shall measure the right-of-use asset applying a cost model.

(e) Borrowing Cost

Borrowing costs are interest and other costs that the Company incurs in connection with the borrowing of funds and is measured with reference to the effective interest rate applicable to the respective borrowing.

General and specific borrowing costs that are directly attributable to the acquisition, construction or production of a qualifying asset are capitalised during the period of time that is required to complete and prepare the asset for its intended use. Qualifying assets are assets that necessarily take a substantial period of time to get ready for their intended use. Other borrowing costs are expensed in the period in which they are incurred.

(f) Government Grants

Grants from the government are recognised at their fair value where there is reasonable assurance that the grant will be received and the Company will comply with all attached conditions.

Government grants relating to the purchase of PPE are included in non-financial liabilities as deferred income and are credited to the Statement of Profit and Loss on straight line basis over the expected lives of related assets and presented within other income.

Government grants relating to an expense item are recognised in the Statement of Profit and Loss by way of a deduction to the related expense on a systematic basis over the periods that the related costs, for which it is intended to compensate, are expensed.

(g) Financial instruments

(i) Financial Assets

Initial Recognition and Measurement

All financial assets are recognised initially at fair value plus, in the case of financial assets not recorded at fair value through profit or loss, transaction costs that are attributable to the acquisition of the financial asset.

Subsequent Measurement

The Company classifies financial assets as subsequently measured at amortised cost, fair value through other comprehensive income (FVTOCI) or fair value through profit or loss (FVTPL) on the basis of its business model for managing the financial assets and the contractual cash flow characteristics of the financial asset, as per Ind AS 109.

a. Subsequent Measurement - Equity Instruments

All equity investments other than investments in subsidiaries, joint ventures and associates are measured at fair value. Equity investments which are held for trading are classified as FVTPL. For all other equity investments, the Company decides to classify the same either at FVTOCI or FVTPL. The Company makes such election on an instrument by instrument basis. The classification is made on initial recognition and is irrevocable.

Investment in equity instruments of subsidiaries, joint ventures and associates are measured at cost.

b. Subsequent Measurement - Debt Instruments

A financial asset being debt instrument that meets the following 2 conditions is measured at amortised cost (net off any write down for impairment) unless the asset is designated at fair value through profit or loss under the fair value option.

Business Model Test: the objective of the Company's model is to hold the financial asset to collect the contractual cash flows (rather than to sell the instrument prior to its contractual maturity to realise its fair value changes).

Cash Flow Characteristics Test: The contractual terms of the financial asset give rise on specified dates to cash flows that are solely payment of principal and interest on the principal amount outstanding.

Notes to Standalone Financial Statements for the year ended 31st March, 2023

A financial asset that meets the following 2 conditions is measured at fair value through other comprehensive income unless the asset is designated at fair value through profit or loss under the fair value option. Business Model Test: the financial asset is held within a business model whose objective is achieved both by collecting contractual cash flows and selling the financial assets.

Cash Flow Characteristics Test: The contractual terms of the financial asset give rise on specified dates to cash flows that are solely payment of principal and interest on the principal amount outstanding.

Even if an instrument meets the two requirements to be measured at amortised cost or fair value through other comprehensive income, a financial asset is measured at fair value through profit or loss if doing so eliminates or significantly reduces a measurement or recognition inconsistency (sometimes referred to as an 'accounting mismatch') that would otherwise arise from measuring assets or liabilities or recognising the gains or losses on them on different basis.

All other debt instruments are measured at fair value through profit or loss.

Derecognition of Financial Assets

The Company de-recognises a financial asset only when the contractual rights to the cash flows from the asset expire, or it transfers the financial asset and substantially all risks and rewards of ownership of the asset, to another entity.

Impairment of Financial Assets

Loss allowance for expected credit losses is recognised for financial assets measured at amortised cost and FVTOCI. For financial assets other than trade receivables, whose credit risk has not significantly increased since initial recognition, loss allowance equal to twelve months expected credit losses is recognised. Loss allowance equal to the lifetime expected credit losses is recognised if the credit risk on the financial instruments has significantly increased since initial recognition. The Company follows 'simplified approach' for recognition of impairment loss allowance on trade receivables, considering historical trend, industry practices and the business environment in which the Company operates or any other appropriate basis.

The impairment losses and reversals are recognised in Statement of Profit and Loss.

(ii) Equity and Financial Liabilities

Debt and equity instruments issued by an entity are classified as either financial liabilities or as equity in accordance with the substance of the contractual arrangements and the definitions of a financial liability and an equity instrument.

a. Equity Instruments

An equity instrument is any contract that evidences a residual interest in the assets of an entity after deducting all of its liabilities. Equity instruments issued by the Company are recognised at the proceeds received, net of direct issue costs.

b. Financial Liabilities

Initial Recognition and Measurement

Financial liabilities are initially recognised at fair value plus any transaction costs that are attributable to the acquisition of the financial liabilities, except for the financial liabilities at FVTPL which are initially measured at fair value.

Subsequent Measurement

The financial liabilities are classified for subsequent measurement either at amortised cost or at fair value through Profit and Loss (FVTPL). Amortised cost for financial liabilities represents amount at which financial liability is measured at initial recognition minus the principal repayments, plus or minus the cumulative amortisation using the effective interest method of any difference between that initial amount and the maturity amount.

Derecognition of Financial Liabilities

A financial liability is removed from the Balance Sheet when the obligation is discharged, or is cancelled, or expires. When an existing financial liability is replaced by another from the same lender on substantially different terms, or the terms of an existing liability are substantially modified, such an exchange or modification is treated as the derecognition of the original liability and the recognition of a new liability. The difference in the respective carrying amounts is recognised in the Statement of Profit and Loss.

Derivative Financial Instruments

Derivative financial instruments such as forward contracts are taken by the Company to hedge its foreign currency risks, are initially recognised at fair value on the date a derivative contract is entered into and are subsequently re-measured at their fair value with changes in fair value recognised in the Statement of Profit and Loss in the period when they arise (other than in case of hedge accounting).

Offsetting of Financial Instruments

Financials assets and financial liabilities are offset and the net amount is reported in the Balance Sheet if there is a currently enforceable legal right to offset the recognised amounts and there is an intention to settle on a net basis, or to realize the assets and settle the liabilities simultaneously.

(h) Fair Value Measurement

Fair value is the price that would be received to sell an asset or paid to transfer a liability in an orderly transaction between market participants at the measurement date. The fair value measurement is based on the presumption that the transaction to sell the asset or transfer the liability takes place either:

- In the principal market for the asset or liability, or
- In the absence of a principal market, in the most advantageous market for the asset or liability.

All assets and liabilities for which fair value is measured or disclosed in the financial statements are categorised within the fair value hierarchy, described as follows, based on the lowest level input that is significant to the fair value measurement as a whole:

- Level 1 Quoted prices in active markets for identical assets or liabilities
- Level 2 Inputs other than quoted prices included in Level 1 that are observable for the asset or liability, either directly (i.e. as prices) or indirectly (i.e. derived from prices)
- Level 3 Inputs for the asset or liability that are not based on observable market data.

(i) Inventories

Inventories are stated at the lower of cost and net realisable value. Costs comprise direct materials and, where applicable, direct labour costs and those overheads that have been incurred in bringing the inventories to their present location and condition. Net realisable value represents the estimated selling price for inventories less all estimated costs of completion and costs necessary to make the sale. The cost formula used for determination of cost is 'Weighted Average Cost'.

Machinery spares, stand-by equipment and servicing equipment are recognised as inventory when the useful life is less than one year and the same are charged to the Statement of Profit and Loss as and when issued for consumption.

(j) Income Tax

The income tax expense or credit for the period is the tax payable on the current period's taxable income based on the applicable income tax rate adjusted by changes in deferred tax assets and liabilities attributable to temporary differences and to unused tax losses.

The Company's liability for current tax is calculated using the Indian tax rates and laws that have been enacted by the reporting date. The Company periodically evaluates positions taken in the tax returns with respect to situations in which applicable tax regulations are subject to interpretations and provisions where appropriate.

Notes to Standalone Financial Statements for the year ended 31st March, 2023

Deferred income tax is provided in full, using the liability method on temporary differences arising between the tax bases of assets and liabilities and their carrying amount in the financial statements. Deferred income tax is determined using tax rates (and laws) that have been enacted or substantively enacted by the end of the reporting period and are expected to apply when the related deferred income tax assets is realised or the deferred income tax liability is settled.

Deferred tax assets are recognised for all deductible temporary differences and unused tax losses, only if, it is probable that future taxable amounts will be available to utilise those temporary differences and losses.

Deferred tax assets and liabilities are offset when there is a legally enforceable right to offset current tax assets and current tax liabilities and when the deferred tax balances relate to the same taxation authority. Current tax assets and tax liabilities are offset where the Company has a legally enforceable right to offset and intends either to settle on a net basis, or to realize the asset and settle the liability simultaneously.

Current and deferred tax is recognised in the Statement of Profit and Loss, except to the extent that it relates to items recognised in other comprehensive income or directly in equity. In this case, the tax is also recognised in other comprehensive income or directly in equity, respectively.

Minimum Alternate Tax (MAT) credit is recognised as deferred tax asset only when and to the extent there is convincing evidence that the Company will pay normal income tax during the specified period. Such asset is reviewed at each Balance Sheet date and the carrying amount of the MAT credit asset is written down to the extent there is no longer a convincing evidence to the effect that the Company will pay normal income tax during the specified period.

(k) Provisions and Contingencies

Provisions

A provision is recognised when the Company has a present obligation (legal or constructive) as a result of past event, it is probable that an outflow of resources embodying economic benefits will be required to settle the obligation and a reliable estimate can be made of the amount of the obligation. These estimates are reviewed at each reporting date and adjusted to reflect the current best estimates.

If the effect of the time value of money is material, provisions are discounted using a current pre-tax rate that reflects, when appropriate, the risks specific to the liability. When discounting is used, the increase in the provision due to the passage of time is recognised as a finance cost.

Contingent Liabilities and Contingent Assets

A contingent liability is a possible obligation that arises from past events whose existence will be confirmed by the occurrence or non-occurrence of one or more uncertain future events beyond the control of the Company or a present obligation that is not recognised because it is not probable that an outflow of resources will be required to settle the obligation. A contingent liability also arises in extremely rare cases, where there is a liability that cannot be recognised because it cannot be measured reliably. The Company does not recognize a contingent liability but discloses its existence in the financial statements unless the probability of outflow of resources is remote.

Contingent assets are not recognised in the financial statements. If the inflow of economic benefits is probable, then it is disclosed in the financial statements.

Provisions, contingent liabilities, contingent assets and commitments are reviewed at each

Balance Sheet date.

(I) Employee Benefits

(i) Short-term Obligations

Liabilities for wages and salaries, including non-monetary benefits that are expected to be settled wholly within 12 months after the end of the period in which the employees render the related service are recognised in respect of employees' services up to the end of the reporting period and are measured at the amounts expected to be paid when the liabilities are settled.

(ii) Post-employment Obligations

The Company operates the following post-employment schemes:

- (a) Defined benefit plan (Gratuity), and
- (b) Defined contribution plans such as superannuation scheme, provident fund.

Defined Benefit Plan

The liability or asset recognised in the Balance Sheet in respect of defined benefit gratuity plan is the present value of the defined benefit obligation at the end of the reporting period. The defined benefit obligation is calculated annually on the basis of actuarial valuation using the Projected Unit Credit method.

The present value of the defined benefit obligation is determined by discounting the estimated future cash outflows by reference to market yields at the end of the reporting period on government bonds that have terms approximating to the terms of the related obligation.

The interest cost is calculated by applying the discount rate to the balance of the defined benefit obligation. This cost is included in employee benefits expense in the Statement of Profit and Loss.

Re-measurement gains and losses arising from experience adjustments and changes in actuarial assumptions are recognised in the period in which they occur, directly in other comprehensive income.

Defined Contribution Plans

Defined Contribution Plans such as superannuation scheme, provident fund are charged to the Statement of Profit and Loss as an expense, when an employee renders the related services.

(iii) Other Long-term Employee Benefits

The liabilities for compensated absences that are not expected to be settled wholly within 12 months are measured as the present value of expected future payments to be made in respect of services provided by employees up to the end of the reporting period using the Projected Unit Credit method. Re-measurements as a result of experience adjustments and changes in actuarial assumptions are recognised in the Statement of Profit and Loss.

The obligations are presented as current liabilities in the Balance Sheet if the entity does not have any unconditional right to defer settlement for at least 12 months after the end of the reporting period, regardless of when the actual settlement is expected to occur.

(m) Segment Reporting

Operating segments are reported in a manner consistent with the internal reporting provided to the Chief Operating Decision Maker (CODM). The CODM monitors the operating results of its business segments separately for the purpose of making decision about the resources allocation and performance assessment. The operating segments have been identified on the basis of the nature of products/ services.

The Board of Directors of the Company has appointed the Chief Executive Officer & Additional Director as the Chief Operating Decision Maker (CODM) who is assessing the financial performance and position of the Company, and makes strategic decisions.

(n) Cash and Cash Equivalents

For the purpose of presentation in the Statement of Cash Flows as well as the Balance Sheet, cash and cash equivalents include cash on hand, demand deposits with banks, other short-term highly liquid investments with original maturities of three months or less that are readily convertible to known amounts of cash and which are subject to an insignificant risk of changes in value.

(o) Earnings per Share (EPS)

Notes to Standalone Financial Statements for the year ended 31st March, 2023

Basic earnings per share are computed by dividing the profit / (loss) after tax by the weighted average number of equity shares outstanding during the year. The weighted average number of equity shares outstanding during the year is adjusted for the events for bonus issue, bonus element in a rights issue to existing shareholders, share split and reverse share split (consolidation of shares).

Diluted earnings per share is computed by dividing the profit / (loss) after tax as adjusted for dividend, interest and other charges to expense or income (net off any attributable taxes) relating to the dilutive potential equity shares, by the weighted average number of equity shares considered for deriving basic earnings per share and the weighted average number of equity shares which could have been issued on conversion of all dilutive potential equity shares.

(p) Non-current Assets Held for Sale

The Company classifies non-current assets as held sale if their carrying amounts will be recovered principally through a sale rather than through continuing use. Such non-current assets classified as held for sale are measured at the lower of their carrying amount and fair value less costs to sell. Any expected loss is recognised immediately in the Statement of Profit and Loss.

The criteria for held for sale classification are regarded as met only when the sale is highly probable i.e. an active program to locate a buyer to complete the plan has been initiated and the asset is available for immediate sale in its present condition and the assets must have been actively marketed for sale at a price that is reasonable in relation to its current fair value. Actions required to complete the sale should indicate that it is unlikely that significant changes to that plan to sale these assets will be made. Management must be committed to the sale, which should be expected to qualify for recognition as a completed sale within one year from the date of classification.

PPE and intangible assets once classified as held for sale are not depreciated or amortised. Assets and liabilities classified as held for sale are presented separately as current items in the Balance Sheet.

(q) Dividend Distribution to Equity Shareholders

Dividend distributed to Equity shareholders is recognised as distribution to owners of capital in the Statement of Changes in Equity, in the period in which it is paid. Dividend proposed by the Board of Directors, subject to the approval of shareholders, is disclosed in the notes to financial statements.

(r) Foreign Currency Transactions

Transactions in foreign currencies are recognised at the prevailing exchange rates on the transaction dates. Realised gains and losses on settlement of foreign currency transactions are recognised in the Statement of Profit and Loss.

Monetary foreign currency assets and liabilities at the year-end are translated at the year-end exchange rates and the resultant exchange differences are recognised in the Statement of Profit and Loss.

(s) Revenue Recognition

The Company derives revenues primarily from sale of manufactured goods. Revenue is recognised to the extent that it is probable that the economic benefits will flow to the Company and the revenue can be reliably measured, regardless of when the payment is being made. Revenue is measured at the fair value of the consideration received or receivable net of discounts, returns and rebates taking into account contractually defined terms and excluding taxes or duties collected on behalf of the government.

Sale of Products

Sales are recognised at a point in time when control of the goods is transferred to the customer, generally on delivery of the goods. The normal credit term is 0 to 180 days on delivery. In determining the transaction price for sale of goods, the company considers the effect of variable consideration, the existence of significant financial components and consideration payable to the customer (if any).

The company provides volume rebates to certain customers once the quantity of product purchased during the period exceeds a threshold limit specified in the contract. The company does not adjust consideration for the effect of a significant financial component, if it expects, at contract inception, that customer pays for those goods within one year.

No revenue is recognised if there are significant uncertainties regarding recovery of the amount due, associated costs or the possible return of goods.

Duty Drawback Scheme/MEIS Scheme

Export benefits under Duty Drawback/MEIS/RODTEP Scheme is estimated and accounted in the year of export.

Interest Income

Interest income is accrued on a time proportion basis, by reference to the principal outstanding and the applicable effective interest rate.

Dividend Income

Dividend income from investments is recognised when the shareholder's rights to receive payment have been established.

Income from Services

Income from services is recognised (net of taxes as applicable) as they are rendered, based on agreement/arrangement with the concerned customers.

(t) Significant Accounting Estimates, Judgements and Assumptions:

The preparation of the Company's financial statements in conformity with Ind AS requires Management to make judgements, estimates and assumptions that affect the reported amounts of revenues, expenses, assets and liabilities and the accompanying disclosures, and the disclosure of contingent liabilities. Uncertainty about these assumptions and estimates could result in outcomes that require a material adjustment to the carrying amount of assets or liabilities affected in future periods. The estimates and associated assumptions are based on historical experience and various other factors that are believed to be reasonable under the circumstances existing when the financial statements were prepared. The estimates and underlying assumptions are reviewed on an ongoing basis. Revision to accounting estimates is recognised in the year in which the estimates are revised and in any future year affected.

In the process of applying the Company's accounting policies, Management has made the following judgements which have significant effect on the amounts recognised in the financial statements:

- i. Useful Lives of Property, Plant and Equipment: Determination of the estimated useful life of tangible assets and the assessment as to which components of the cost may be capitalised. Useful life of tangible assets is based on the life specified in Schedule II of the Act and also as per Management estimate for certain category of assets. Assumption also needs to be made, when the Company assesses, whether as asset may be capitalised and which components of the cost of the assets may be capitalised.
- **ii. Fair Value Measurement of Financial Instruments:** When the fair values of financial assets and financial liabilities recorded in the Balance Sheet cannot be measured based on quoted prices in active markets, their fair value is measured using appropriate valuation techniques. The inputs for these valuations are taken from observable sources where possible, but where this is not feasible, a degree of judgement is required in establishing fair values. Judgements include considerations of various inputs including liquidity risk, credit risk, volatility etc. Changes in assumptions/ judgements about these factors could affect the reported fair value of financial instruments.
- **iii. Measurement of Defined Benefit Plan:** The cost of the defined benefit gratuity plan and other post-employment benefits and the present value of the gratuity obligation are determined using actuarial valuations. An actuarial valuation involves making various assumptions that may differ from actual developments in the future. These include the determination of the discount rate, future salary increases and mortality rates. Due to the complexities involved in the valuation and its long term nature, a defined benefit obligation is highly sensitive to changes in these assumptions. All assumptions are reviewed at each reporting date.
- iv. Impairment of Financial Assets: Trade receivables are stated at their normal value as reduced by appropriate allowances for estimated irrecoverable amounts. Individual trade receivables are written off when Management deems them not collectable. Impairment is made on the expected credit loss model, which is the present value of the cash shortfall over the expected life of the financial assets. The impairment provisions for financial assets are based on assumption about the risk of default and expected loss rates. Judgement in making these assumptions

and selecting the inputs to the impairment calculation are based on past history, existing market condition as well as forward looking estimates at the end of each reporting period.

- v. Impairment of Non-financial Assets: The Company assesses at each reporting date whether there is an indication that an asset may be impaired. If any indication exists, the Company estimates the asset's recoverable amount. The company expects to recover full amount related to government subsidies related to interest and capitalisation. Further company also expects to recover/ adjust input tax credit related to GST in future.
- vi. Contingencies: Management judgement is required for estimating the possible outflow of resources, if any, in respect of contingencies/ claim/ litigation against the Company as it is not possible to predict the outcome of pending matters with accuracy.
- vii. Net Realisable Value for Inventory Valuation: The Company assesses net realisable value considering subsequent realisation, ageing and obsolescence for the purpose of valuation of inventories lower of cost or net realisable value.

1.1 Recent Pronouncements

Ministry of Corporate Affairs ("MCA") notifies new standard or amendments to the existing standards under Companies (Indian Accounting Standards) Rules as issued from time to time. On March 31, 2023, MCA amended the Companies (Indian Accounting Standards) Rules, 2015 by issuing the Companies (Indian Accounting Standards) Amendment Rules, 2023, applicable from April 1, 2023, as below:

i. Ind AS 1 – Presentation of Financial Statements

The amendments require companies to disclose their material accounting policies rather than their significant accounting policies. Accounting policy information, together with other information, is material when it can reasonably be expected to influence decisions of primary users of general purpose financial statements. The Company does not expect this amendment to have any significant impact in its standalone Ind AS financial statements.

ii. Ind AS 12 - Income Taxes

The amendments clarify how companies account for deferred tax on transactions such as leases and decommissioning obligations. The amendments narrowed the scope of the recognition exemption in paragraphs 15 and 24 of Ind AS 12 (recognition exemption) so that it no longer applies to transactions that, on initial recognition, give rise to equal taxable and deductible temporary differences. The Company does not expect this amendment to have any significant impact in its standalone Ind AS financial statements.

iii. Ind AS 8 - Accounting Policies, Changes in Accounting Estimates and Errors

The amendments will help entities to distinguish between accounting policies and accounting estimates. The definition of a change in accounting estimates has been replaced with a definition of accounting estimates. Under the new definition, accounting estimates are "monetary amounts in financial statements that are subject to measurement uncertainty". Entities develop accounting estimates if accounting policies require items in financial statements to be measured in a way that involves measurement uncertainty. The Company does not expect this amendment to have any significant impact in its standalone Ind AS financial statements.

₹ in lakhs

		Gross Block	Block		Accum	ulated Deprecia	Accumulated Depreciation and Amortisation	ation	Net Block
Particulars	Balance as at 01.04.2022	Additions	Deletion / Adjustments	Balance as at 31.03.2023	Balance as at 01.04.2022	For the year	Deletion / Adjustments	Balance as at 31.03.2023	Balance as at 31.03.2023
Property, Plant and Equipment *									
Land - Leasehold	7,159.10	ı	ı	7,159.10	595.06	96.08	'	691.14	6,467.96
Buildings	13,505.13	I	I	13,505.13	3,206.54	548.15	1	3,754.69	9,750.44
Plant and Machinery	32,908.39	0.37	I	32,908.76	9,001.23	1,503.40	'	10,504.63	22,404.13
Computers	49.68	7.76	I	57.44	45.19	3.18	ı	48.37	9.07
Furniture & Fixture	112.77	0.06	I	112.83	69.28	10.48	'	79.76	33.07
Office Equipment	86.09	0.64		86.73	77.43	2.81	1	80.24	6.49
Motor Vehicles	241.90	1	'	241.90	203.81	30.08	'	233.89	8.01
Total - Property, Plantand Equipment (A)	54,063.06	8.83	I	54,071.89	13,198.54	2,194.18		15,392.72	38,679.17
Right of Use Assets									
Right of Use Assets	99.74	I	99.74	T	86.31	13.43	99.74	I	1
Total - Right of Use Assets (B)	99.74	•	99.74	•	86.31	13.43	99.74	•	•
Intangible Assets									
Computer Software	291.05	1	I	291.05	192.90	25.39	1	218.29	72.76
Total - Intangible Assets (C)	291.05		I	291.05	192.90	25.39		218.29	72.76
Grand Total (A+B+C)	54,453.85	8.83	99.74	54,362.94	13,477.75	2,233.00	99.74	15,611.01	38,751.93
* Charged against borrowings of the Company (Refer Note I	pany (Refer Note nc	no. 15 and 20)							

5

		Gross Block	Block		Accum	Accumulated Depreciation and Amortisation	ion and Amortis	sation	Net Block
Particulars	Balance as at 01.04.2021	Additions	Deletion / Adjustments	Balance as at 31.03.2022	Balance as at 01.04.2021	For the year	Deletion / Adjustments	Balance as at 31.03.2022	Balance as at 31.03.2022
Property, Plant and Equipment *									
Land - Leasehold	7,159.10	I	'	7,159.10	498.98	96.08	1	595.06	6,564.04
Buildings	13,503.39	1.74	'	13,505.13	2,658.43	548.11	'	3,206.54	10,298.59
Plant and Machinery	32,897.44	10.95	1	32,908.39	7,469.84	1,531.39	1	9,001.23	23,907.16
Computers	45.15	4.53	'	49.68	39.79	5.40	'	45.19	4.49
Furniture & Fixture	110.43	2.34	1	112.77	59.00	10.28	1	69.28	43.49
Office Equipment	81.02	5.07	'	86.09	69.95	7.48	ı	77.43	8.66
Motor Vehicles	241.90	I	1	241.90	170.22	33.59	1	203.81	38.09
Total - Property, Plantand Equipment (A)	54,038.43	24.63	•	54,063.06	10,966.21	2,232.33	•	13,198.54	40,864.52
Right of Use Assets									
Right of Use Assets	99.74	I	I	99.74	57.54	28.77	I	86.31	13.43
Total - Right of Use Assets (B)	99.74	1	•	99.74	57.54	28.77	•	86.31	13.43
Intangible Assets									
Computer Software	286.07	4.98	I	291.05	165.53	27.37	I	192.90	98.15
Total - Intangible Assets (C)	286.07	4.98	'	291.05	165.53	27.37	'	192.90	98.15
Grand Total (A+B+C)	54,424.24	29.61		54,453.85	11,189.28	2,288.47	•	13,477.75	40,976.10
* Charged against how wind of the Company (Dofer Note no		15 and 201							

* Charged against borrowings of the Company (Refer Note no. 15 and 20)

	31.03.2023 ₹ in lakhs	31.03.2022 ₹ in lakhs
Note 3 : Investments in Joint Venture		
Investment in Equity Instruments (Unquoted - at Cost) Morarjee Castiglioni (India) Private Limited 10,00,000 (Previous year 10,00,000) Equity Shares of Rs.10 each fully paid-up	43.90	64.10
10,00,000 (Freelous year 10,00,000) Equity shares of his to caerrainy paid up	43.90	64.10
Aggregate amount of quoted investments		
Aggregate amount of unquoted investments Aggregate amount of impairment in value of investments	43.90 20.20	64.10
Aggregate amount of impairment in value of investments	20.20	-
Note 4 : Non-current Financial Assets a) Investments		
i) Investments in Equity Instruments		
(Unquoted - At fair value through Other Comprehensive Income)		
Saraswat Bank	0.25	0.25
2,500 (Previous year 2,500) Equity Shares of ₹10 each fully paid-up		
ii) Investment in Government Securities	0.64	0.64
(Unquoted - at Amortised Cost)	0.89	0.89
Aggregate amount of quoted investments		
Aggregate amount of unquoted investments	0.89	0.89
Aggregate amount of impairment in value of investments	-	-
b) Other Financial Assets		
Security deposits	44.24	47.36
Balances with bank in fixed deposits (includes margin money with bank) having maturity	-	8.21
more than 12 months		
	44.24	55.57
Note 5 : Non-current Tax Assets		
Advance Income tax and Tax Deducted at Source	108.90	77.56
	108.90	77.56
Note 6 : Other Non-current Assets	51.00	51.00
Deposits with Government Authorities	51.00	51.00
Note 7 : Inventories		
Raw materials	250.33	295.89
Work-in-progress	1,664.14	4,081.08
Finished goods	1,173.89	1,915.87
[Includes Stock-in-transit of ₹372.87 Lakhs (Previous Year ₹565.95 Lakhs] Consumable, stores, spares, etc.	163.48	351.18
כטויזעווועטוב, זנטרבז, זאמרכז, בנב.	3,251.84	6,644.02

Total Inventory includes, an amounting ₹ 682.26 Lakhs (Previous Year ₹ 1,295.32 Lakhs) as of 31st March, 2023 which is valued at net realisable value based on its accounting policy for valuation at lower of cost and net realisable value and impact of the same are included in "Changes in Inventories of Finished Goods and Work-in-Progress" in Statement of Profit and Loss.

Note 8 : Trade Receivables (Unsecured, unless stated otherwise)		
Considered good (Secured)	-	225.71
Considered good (Unsecured)	522.49	1,678.90
Trade Receivables (Credit Impaired)*	1,054.00	1,006.51
Provision for expected credit Loss*	(1,054.00)	(817.00)
	522.49	2,094.12
Trade Receivables from related parties of Rs.0.60 Lakhs (Previous Year Rs. 50.29 Lakhs) as on		
31st March, 2023 (Refer Note No. 50)*Refer Note No. 42		
Note 9 : Cash and Cash Equivalents		
Cash on hand	6.88	1.05
Balances with bank in fixed deposits (includes margin money with bank)	-	8.13
Balances with banks in current accounts	232.48	1,664.93
	239.36	1,674.11
Note 10 : Bank Balances other than Cash and Cash Equivalents		
Balances in dividend accounts	7.67	11.96
Balances with bank in fixed deposits (includes margin money with bank)	170.54	147.12
	178.21	159.08

	31.03.2023 ₹ in lakhs	31.03.2022 ₹ in lakhs
Note 11: Current Loans (Unsecured, considered good) (Net of ECL Provision) Earnest money deposit	0.75	1.20
Other recoverables	2.53	6.90
Note 12 : Other Current Assets	3.28	8.10
Government grants receivable: i) Capital subsidy	543.33	543.33
ii) Interest subsidy -Interest subsidy Less : Provision of Doubtful Receivable (Refer Note no. 52)	1,481.82 1,481.82	1,481.82
-Interest subsidy	-	1,481.72
 iii) Balances with Government Authorities * Less : Provision of Doubtful Receivable (Refer Note no. 52) 	5,073.01 1,792.06	4,854.12
Balances with Government Authorities * (Net) iv) Others (Advance to vendors, Export incentives receivables etc.)	3,280.95 320.40	4,854.12 987.15
Total	4,144.68	7,866.42

* Balances with Government Authorities includes an amount of Rs.3,034 Lakhs (net of rovision of Rs.1792 lakhs) as on March 31, 2023 (Previous Year Rs. 4,362 Lakhs) towards GST input tax credit on account of higher GST on input (specifically on input services) as compared to output. Though Input GST credits are allowed to be carried indefinitely, the utilisation thereof is generally dependent on various factors including volume and value of output in future, rates of tax on output and changes in government policies.

Note 13 : Equity Share Capital Authorised:		
3,65,00,000 (Previous year 3,65,00,000) Equity Shares of ₹ 7/- each	2,555.00 2,555.00	2,555.00 2,555.00
Issued, Subscribed and Paid- up:		
3,63,32,349 (Previous year 3,63,32,349) Equity Shares of Rs. 7/- each fully paid-up	2,543.26	2,543.26
	2,543.26	2,543.26
A) The reconciliation of the number and value of equity shares		
	No. of Shares	₹ in lakhs
Balance as at 31st March, 2022	3,63,32,349	2,543.26
Movement during the year		
Balance as at 31st March, 2023	3,63,32,349	2,543.26
B) Shareholders holding more than 5% of equity shares of the Company Ashok Piramal Group Textile Trust through its trustee, Ms. Urvi A. Piramal		
Number of Shares	2,15,90,112	2,15,90,112
% of holding	59.42	59.42

C) Terms / rights attached to Equity Shares

Each equity share of Company has a par value of Rs. 7/- (Previous Year Rs. 7/-). Each holder of equity share is entitled to one vote per share. All shares rank pari passu with regard to dividend and repayment of capital. In the event of liquidation, the equity shareholders are eligible to receive the remaining assets of the Company after distribution of all preferential amounts, in proportion to their shareholding. **D) Details of the Promotors / Promotors group as at 31st March, 2023** *

As at 31.03.2023 No of Ordinary % Shares Ms. Urvi A. Piramal 0.14 (49,566 (49,566) (0.14) Mr. Harshvardhan A.Piramal 16,522 0.05 (16, 522)(0.05)Mr. Rajiv A.Piramal 0.05 16,522 (0.05) (16,522) Mr. Nandan A. Piramal 16,522 0.05 (16, 522)(0.05)Ms. Kalpana Singhania 5.419 0.01 (5,419)(0.01) Ashok Piramal Group Textiles Trust through its trustee, Ms. Urvi A.Piramal 2,15,90,112 59.42 (2,15,90,112) (59.42 Total 2,16,94,663 59.72 (2,16,94,663) (59.72)

Note :

*There is no change in the shareholding during the year ended 31st March, 2023 and previous year ended 31st March, 2022.

Figures in bracket are for previous year as at 31st March, 2022.

	31.03.2023	31.03.2022
	₹ in lakhs	₹ in lakhs
Note 14 : Other Equity		
a General Reserve		
Opening balance	5,627.91	5,627.91
Movement during the year		
Closing balance (a)	5,627.91	5,627.91
b) Retained Earnings		
Opening balance	(17,489.01)	(8,665.22)
(Loss) for the year	(18,542.21)	(8,811.57)
Other Comprehensive Income for the year	25.83	(12.22)
(Remeasurement of defined benefit obligation - Net of tax)		
Closing balance (b)	(36,005.39)	(17,489.01)
Total (a+ b)	(30,377.48)	(11,861.10)

Nature and Purpose of Reserve:

a) General Reserve

General Reserve has been created on account of the Schemes of Amalgamation, Demerger and Capital Restructuring carried out in the past and transfer of net profit before declaring dividend, pursuant to the earlier provisions of the Companies Act, 1956. Such transfer of net profit to general reserve is not required under the Companies Act, 2013.

b) Retained Earnings

Retained earnings are the profits that the Company has earned/Losses incurred till date, less any transfers to general reserve, dividends or other distributions paid to shareholders.

Note 15 : Non-current Financial Liabilities - Borrowings

				(₹ in lakhs)
Particulars	Non-ci	urrent	Curr	rent
			(Refer Not	e No. 20)
	As at	As at	As at	As at
	31.03.2023	31.03.2022	31.03.2023	31.03.2022
Secured				
Term loan from Banks (Refer sub-note no. A)	-	8,080.33	15,900.60	7,841.82
Term loan from Others (Refer sub-note no. B)			2,831.45	2,857.21
		8,080.33	18,732.05	10,699.03
Unsecured				
Term loan from Others (Refer sub-note no. C)	5,998.96	7,498.70	2,999.48	1,499.74
	5,998.96	7,498.70	2,999.48	1,499.74
Preference Share Capital (Refer sub-note no. D)	-		2,500.00	2,500.00
	-		2,500.00	2,500.00
	5,998.96	15,579.03	24,231.53	14,698.77

Sub-notes to Note no. 15 : Non-current Financial Liabilities - Borrowings

			(₹ in lakhs)
Sr.	Particulars	As at	As at
No.		31.03.2023	31.03.2022
Α.	Term Loan from Banks (Secured)		
a)	Term Loan 1	12,935.36	12,956.91
	Nature of Security:		
	1st pari passu charge on all Property, Plant and Equipment of the Company, both present and		
	future and 2nd pari passu charge on all current assets of the Company, both present and future.		
	Terms of Repayment as per schedule:		
	Repayable in 10 quarterly instalments as at 31st March, 2023		
	Repayable in 14 quarterly instalments as at 31st March, 2022		
	The Company defaulted on repayment of loan Instalment aggregating Rs. 12,935.36 Lakhs		
	(Rs.2425.27 Lakhs Previous Year)		
	future and 2nd pari passu charge on all current assets of the Company, both present and future. Terms of Repayment as per schedule: Repayable in 10 quarterly instalments as at 31st March, 2023 Repayable in 14 quarterly instalments as at 31st March, 2022 The Company defaulted on repayment of loan Instalment aggregating Rs. 12,935.36 Lakhs		

			(₹ in lakhs)
Sr. No.	Particulars	As at 31.03.2023	As at 31.03.2022
b)	Term Loan 2 Funded Interest Term Loan 1st pari passu charge on all Property, Plant and Equipment of the Company, both present and future and 2nd pari passu charge on all current assets of the Company, both present and future. Terms of Repayment as per schedule: The Company defaulted on repayment of Funded Interest Term Loan aggregating Rs. 1,011.53 Lakhs (₹1,011.53 Lakhs Previous Year)	1,011.53	1,011.53
c)	Term Loan 3 Nature of Security: 2nd pari passu charge on all Property, Plant and Equipment and current assets of the Company, both present and future. Terms of Repayment as per schedule: Repayable in: - 4 Monthly instalments as at 31st March, 2023 -8 Monthly instalments as at 31st March, 2022 The Company defaulted on repayment of Ioan Instalment aggregating ₹1,953.71 Lakhs (₹1953.71 Lakhs Previous Year) Current Maturities of above Ioans Subtotal [Term Loan from Banks (Secured)]	1,953.71	1,953.71 (7,841.82) 8,080.33
_			0,000.55
Β.	Term Loan from Others (Secured) Term Loan 1 Nature of Security: 1st pari passu charge on all Property, Plant and Equipment of the Company, both present and future and 2nd pari passu charge on all current assets of the Company, both present and future. Terms of Repayment as per schedule: Repayable in 10 quarterly instalments as at 31st March, 2023 Repayable in 14 quarterly instalments as at 31st March, 2022 The Company defaulted on repayment of Ioan Instalment aggregating ₹2,688.49 Lakhs (₹2714.25 Lakhs Previous Year) Term Loan 2	2,688.49	2,714.25
	Funded Interest Term Loan 1st pari passu charge on all fixed assets of the Company, both present and future and 2nd pari passu charge on all current assets of the Company, both present and future. Terms of Repayment as per schedule: Repayable in 6 monthly instalments as at 31st March, 2023 effective from May 2025 Current Maturities of above Ioan	(2,831.45)	142.96
c.	Subtotal [Term Loan from Others (Secured)] Term Loan from Others (Unsecured)		
	Term Loan Terms of Repayment as per schedule: Repayable in: - 20 Quarterly instalments as at 31st March, 2023 effective from 30th June,2022 - ₹8,998.44 Lakhs - 24 Quarterly instalments as at 31st March, 2022 effective from 30th June,2022 - ₹8,998.44 Lakhs	8,998.44	8,998.44
	Current Maturities of above loan Subtotal [Term Loan from Others (Unsecured)]	(2,999.48) 5,998.96	(1,499.74) 7,498.70

			(₹ in lakhs)
Sr.	Particulars	As at	As at
<u>No.</u>	Details of Preference Shares	31.03.2023	31.03.2022
0.	Authorised :		
	35,00,000 (Previous year 35,00,000) Redeemable Cumulative Non-convertible Preference Shares	3,500.00	3,500.00
	of₹100/- each		
		3,500.00	3,500.00
	Issued, Subscribed and Paid- up:		
	10,00,000 (Previous year 10,00,000)	1,000.00	1,000.00
	5% Redeemable Cumulative Non-convertible Preference Shares of ₹100/- each 15,00,000 (Previous year 15,00,000)	1,500.00	1,500.00
	9% Redeemable Cumulative Non-convertible Preference Shares of ₹100/- each	1,500.00	1,500.00
	Current Maturities of above loan	(2,500.00)	(1,000.00)
			1,500.00
i)	The reconciliation of the number and value of preference shares	No. of Shares	₹. in lakhs
a)	5% Preference Shares	10.00.000	1 000 00
	Balance as at 31st March, 2022	10,00,000	1,000.00
	Movement during the year Balance as at 31st March, 2023	10,00,000	1,000.00
b)	9% Preference Shares	10,00,000	1,000.00
0)	Balance as at 31st March, 2022	15,00,000	1,500.00
	Movement during the year	-	-
	Balance as at 31st March, 2023	15,00,000	1,500.00
ii)	Shareholders holding more than 5% of Preference Shares of the Company		
	a) Ashok Piramal Group Textiles Trust through its trustee, Ms. Urvi A. Piramal		
	Number of Shares	10,00,000	10,00,000
	% of holding	40.00	40.00
	b) Miranda Tools Private Limited	12.05.000	12.05.000
	Number of Shares % of holding	13,95,000 55.80	13,95,000 55.80
;;;)	% of holding Terms / rights attached to Preference Shares	55.80	55.80

iii) Terms / rights attached to Preference Shares

"5% Redeemable Cumulative Non-convertible Preference Shares of Rs.100/- each, were redeemable anytime between 15th November, 2014 and 15th November, 2019 at the option of the Company. However, the Company could not redeemed these preference shares. The Company has approached NCLT under Section 55 of the Companies Act, 2013, for re-issuance of the said preference shares for a further period of 20 years. The approval from preference share holders have already been taken, however, approval from NCLT is awaited.

9% Redeemable Cumulative Non-convertible Preference Shares of Rs.100/- each, are redeemable anytime between 4th June, 2017 and 3rd December, 2020 after period of 18 months from the date of its renewal i.e. 3rd December, 2015, at the option of the Trust. As per Section 55 of the Companies Act, 2013 the Company has an option to further extend the date of redemption of the said Preference Shares (maximum tenure of 20 years). Accordingly during FY 2020-21, the Board had extended its redemption for 2 period of 2 years i.e. till December 3, 2022. Further during the year , the Board has extended the redemption for a further period of 4 (Four) years i.e. from December 3, 2022 to December 3, 2026 with an option for early repayment after 18 months from the date of extension.

The holders of Preference Shares shall not have any right to vote in any manner before the Company at any meeting, except on resolutions placed before the Company at any meeting, which directly affects their rights. "

The effective interest rate on the above borrowings (excluding preference shares) is in the range from 10.45 % to 13.50 % per annum.

		(₹ in lakhs)
Particulars	As at	As at
	31.03.2023	31.03.2022
Note 16 : Non-current Provisions		
Employees benefits (Refer Note no. 33)	551.22	571.79
	551.22	571.79
Note 17 : Deferred Tax Liability/(Assets) (Net)		
Tax due to difference between written down value of fixed assets as per books of accounts	6,139.92	6,139.92
and Income Tax Act, 1961		
Deferred tax assets (Including MAT Credit)	(9,181.34)	(9,181.34)
	(3,041.42)	(3,041.42)
Refer Note no. 34 for components of and movement in deferred tax.		

Particulars	As at 31.03.2023	(₹ in lakhs) As at 31.03.2022
Note 18 : Other Non-current Liabilities	51.05.2025	51.05.2022
Deferred income (Government grant)	1,506.90	1,597.59
	1,506.90	1,597.59
Note 19 : Current Financial Liabilities - Borrowings		
(Repayable on demand)		
Secured		
Cash credit / packing credit from banks*	20,001.60	20,953.66
Unsecured		
Body Corporate	350.00	350.00
Short-term working capital loan from bank**	636.01	939.95
Loan from Director	295.00	-
Current Maturities of Long Term Loan (including recalled term loan)	24,231.53	14,698.78
	45,514.14	36,942.39
*Secured by way of hypothecation of / 1st pari passu charge on Current Assets of the		
Company viz. raw materials, stock-in-process, finished goods, consumables, store and spares,		
book debts, both present and future and secured by 2nd pari passu charge on the Company's		
tangible fixed assets, both present and future.		
**The Company has defaulted on repayment of Instalments aggregating ₹ 636.01 Lakhs		
during the year. (Rs.939.95 Lakhs in Previous year)		
The effective interest rate on the above loans is in the range from 11.75 % to 14.55% per		
annum.		
Note 20 : Lease Liabilities		
Lease Liability	-	19.93
	-	19.93
Note 21 : Trade Payables		
Total Outstanding dues of Micro Enterprises and Small Enterprises (Refer Note no.38)	1,496.35	1,192.98
Total Outstanding dues of creditors other than Micro Enterprises and Small Enterprises	6,532.57	6,486.16
5	8,028.92	7,679.14
"Trade Payable includes dues to related parties of ₹ 354.86 Lakhs as on 31st March, 2023		
(Previous Year ₹ 361.29 Lakhs) (Refer Note no.50)		
Note 22 : Other Current Financial Liabilities		
Trade deposits	53.06	61.37
Interest accrued on borrowings*	15,824.20	9,025.39
Unclaimed dividend	7.67	11.96
	15,884.93	9,098.72

* Interest accrued on borrowings includes Interest default for Axis Bank Limited aggregating Rs. 4,548.93 Lakhs (Previous year Rs. 2,622.90 Lakhs); Indian Bank Limited aggregating Rs. 5,518.12 Lakhs (Previous year Rs. 2,749.90 Lakhs); Tata Capital Financial Services Limited aggregating Rs. 894.76 Lakhs (Previous year Rs. 525.47 Lakhs); Kotak Mahindra Bank Limited aggregating Rs. 1,327.97 Lakhs (Previous year Rs. 742.84 Lakhs); Federal Bank Limited aggregating Rs. 673.97 Lakhs (Previous year Rs. 382.86 Lakhs); Saraswat Cooperative Bank Limited aggregating Rs. 499.12 Lakhs (Previous year Rs. 279.08 Lakhs); IDBI Bank Limited aggregating Rs. 652.71 Lakhs (Previous year Rs. 338.13 Lakhs); ICICI Bank Limited aggregating Rs. 81.87 Lakhs (Previous year Rs. 81.87 Lakhs).

Note 23 : Other Current Liabilities		
Advances from customers	166.52	209.24
Deferred income (Government grant)	90.69	90.69
Statutory liabilities	277.83	193.09
Others	170.46	19.57
	705.50	512.59
Note 24 : Current Provisions		
Employees benefits (Refer Note no. 33)	25.79	29.15
	25.79	29.15

${\color{black} Notes}$ to Standalone Financial Statements for the year ended ${\color{black} 31^{st}}{\color{black} March, 2023}$

Particulars	Year ended 31.03.2023	(Rs. in lakhs) Year ended 31.03.2022
Note 25 : Revenue from Operations		
Revenue from sale of products	19,991.74	26,317.85
Other operating income	694.95	915.34
Note 26 : Other Income	20,686.69	27,233.19
Amortisation of Government grant	90.69	90.69
Interest income	9.78	26.64
Forex Gain	29.08	-
Rent Dividend Received	-	0.20 0.05
	129.55	117.58
Note 27 : Cost of Materials Consumed		
Opening stock (Raw materials)	295.89	183.16
Purchases	8,588.95	11,695.44
Closing stock (Raw materials)	<u> </u>	<u> </u>
Note 28 : Changes in Inventories of Finished Goods, Stock-in-Trade and Work-in-Progress		
Opening Stock		
Work-in-progress	4,081.08	2,679.17
Finished goods	<u> </u>	3,322.10 6,001.27
Closing Stock		0,001.27
Work-in-progress	1,664.14	4,081.08
Finished goods	1,173.89	1,915.87
Changes in Inventories of Finished Goods, Stock-in-Trade and Work-in-Progress	<u>2,838.03</u> 3,158.92	<u>5,996.95</u> 4.32
Note 29 : Manufacturing Expenses		
Power and fuel	4,166.19	4,033.36
Processing charges	1,705.33	2,860.91
Dyes and chemicals	1,762.13	2,028.92
Packing expenses Stores and spares	207.99 523.17	301.39 815.33
Other consumables	81.94	101.13
Repairs and maintenance	224.67	171.20
Rates, taxes and water charges	<u>251.14</u> 8,922.56	<u> </u>
Note 30 : Employee Benefits Expense	0,922.30	10,003.47
Salaries, wages and bonus	3,061.99	2,576.29
Contribution to Provident and other funds (Refer Note no. 33)	245.45	193.50
Staff welfare expenses	72.60	50.79
Note 31 : Administrative, Selling and Other Expenses	3,380.04	2,820.58
Freight outward	118.30	242.26
Legal and professional expenses	321.08	282.77
Rent expenses	50.21	32.79
Travelling expenses Commission	58.40 175.38	28.53 123.38
Remuneration to Auditors (Refer Note no. 37)	23.32	23.19
Provision for doubtful debts / Financial Assets	240.00	145.00
Provision for diminution in Investment	20.20	- 12.54
foreign exchange Loss (Net) Directors' sitting fees	15.00	21.40
EDP expenses	120.60	90.22
Vehicle hiring charges	177.54	158.85
Insurance charges Miscellaneous expenses	175.06 295.79	181.59 271.95
אוואנכוומוובטעא באשבוואבא	1,790.88	1,614.47
Note 32 : Finance Costs		
Interest expenses	7,629.94	6,892.03
	7,629.94 185.00 145.10	6,892.03 185.00 169.29

		(Rs. in lakhs)
Particulars	Year ended	Year ended
	31.03.2023	31.03.2022
33 Employee Benefits		
(A) Defined Contribution Plan		
Employer's contribution to Provident Fund	202.02	163.33
Employer's contribution to Superannuation Fund	1.63	3.05
Employer's contribution to ESIC	41.80	27.12
Total	245.45	193.50

(B) Defined Benefit Plan (Gratuity) and Other Long-term Employee Benefits (Leave Encashment)

The Company provides for gratuity for employees in India as per the payment of Gratuity Act, 1972. Employees who are in continuous service for a period of 5 years are eligible for gratuity. The amount of gratuity payable on retirement / termination is the employees last drawn basic salary per month computed proportionately for 15 days basic salary multiplied by the number of years of service. The gratuity plan is not funded and payout is done by Company on resignation / retirement of employees.

Disclosure as per Valuation Reports of Independent Actuary

a) Changes in Defined Benefit Obligation

Particulars	Gratuity		Leave Encashment	
	Year ended 31.03.2023	Year ended 31.03.2022	Year ended 31.03.2023	Year ended 31.03.2022
Defined benefit obligation at the beginning of the year	623.24	550.86	130.03	135.72
Current service cost	45.18	45.85	24.40	24.89
Interest cost	35.77	36.87	6.14	9.07
Actuarial loss / (gain) due to change in financial assumptions	(14.79)	(15.58)	(2.00)	(2.78)
Actuarial loss / (gain) due to experience adjustments	(11.04)	27.80	(26.02)	(3.72)
Benefits paid	(79.86)	(22.56)	(11.04)	(33.15)
Defined benefit obligation at the end of the year st	598.50	623.24	121.51	130.03

b) Expense Recognised in the Statement of Profit and Loss

Particulars Gratuity Leave Encashment Year ended Year ended Year ended Year ended 31.03.2023 31.03.2022 31.03.2023 31.03.2022 45.18 Current service cost 45.85 24.40 24.89 Interest Cost on Defined Benefit Obligation 35.77 36.87 6.14 9.07 Actuarial loss / (gain) due to change in financial (2.00)(2.78)assumptions Actuarial loss / (gain) due to experience adjustments (26.02)_ (3.72)Amount recognised in profit or loss 80.95 82.72 2.52 27.46 Actuarial loss / (gain) due to change in financial (14.79)(15.58)assumptions Actuarial loss / (gain) due to experience adjustments 27.80 (11.04)Amount recognised in Other Comprehensive Income (25.83)12.22 Total amount recognised in the Statement of Profit and 55.12 94.94 2.52 27.46 Loss

(₹ in lakhs)

(₹ in lakhs)

c) Amount Recognised in the Balance Sheet				(Rs. in lakhs)
Particulars	Grat	uity	Leave End	ashment
	As at	As at	As at	As at
	31.03.2023	31.03.2022	31.03.2023	31.03.2022
Present value of obligation*	598.50	623.24	121.51	130.03
Fair value of plan assets				
Amount recognised in the Balance Sheet	598.50	623.24	121.51	130.03
				(Rs. in lakhs)
Particulars	Grat	uity	Leave Eng	cashment
	As at	As at	As at	As at
	31.03.2023	31.03.2022	31.03.2023	31.03.2022
Current	112.02	135.49	56.75	45.99
Non Current	486.48	487.75	64.76	84.04
Total*	598.50	623.24	121.51	130.03

*includes gratuity payable and leave encashment payable to resigned employees during the year of ₹ 89.59 Lakhs and ₹ 53.41 Lakhs respectively as at 31st March, 2023 (Previous Year ₹ 110.56 Lakhs and ₹ 41.77 Lakhs respectively as at 31st March, 2022).

d) Assumptions

The principal actuarial assumptions used for estimating the Company's defined benefit obligations and other long term employee benefits are set out below:

Particulars	Gra	tuity	Leave En	cashment
	As at	As at	As at	As at
	31.03.2023	31.03.2022	31.03.2023	31.03.2022
Withdrawal rate	3% p.a. at	3% p.a. at	3% p.a. at	3% p.a. at
	younger ages	younger ages	younger ages	younger ages
	reducing to 1%	reducing to 1%	reducing to 1%	reducing to 1%
	at older ages	at older ages	at older ages	at older ages
Normal retirement age	60 years	60 years	60 years	60 years
Discount rate	7.45% p.a.	7.15% p.a.	7.45% p.a.	7.15% p.a.
Salary escalation rate	"0.00% p.a for	"0.00% p.a for	"0.00% p.a for	"0.00% p.a for
	next 1 year &			
	3.50% p.a	3.50% p.a	3.50% p.a	3.50% p.a
	thereafter"	thereafter"	thereafter"	thereafter"

e) Sensitivity Analysis

The sensitivity of the defined benefit obligation to change in the weighted key assumptions is:

				(₹ in lakhs)
Particulars	Grati	Gratuity		ashment
	As at 31.03.2023	As at 31.03.2022	As at 31.03.2023	As at 31.03.2022
Salary escalation rate + 0.5%	624.27	650.39	125.01	134.87
Salary escalation rate - 0.5%	574.19	597.73	118.22	125.50
Withdrawal rate + 10%	600.89	625.69	121.89	130.56
Withdrawal rate - 10%	596.10	620.76	121.12	129.48
Discount rate + 0.5%	575.11	598.65	118.35	125.67
Discount rate - 0.5%	623.48	649.59	124.89	134.72

A description of methods used for sensitivity analysis and its limitations:

Sensitivity analysis is performed by varying a single parameter while keeping all the other parameters unchanged. Sensitivity analysis fails to focus on the interrelationship between underlying parameters. Hence, the results may vary if two or more variables are changed simultaneously.

The method used does not indicate anything about the likelihood of change in any parameter and the extent of the change if any.

	As at	A+		
	713 41	As at	As at	As at
	31.03.2023	31.03.2022	31.03.2023	31.03.2022
Year 1	22.43	24.91	3.35	4.22
Year 2	29.24	25.43	4.43	4.58
Year 3	21.46	28.30	2.36	7.07
Year 4	39.06	21.13	7.22	4.11
Year 5	23.64	37.94	5.47	7.55
Year 6 to Year 10	199.26	181.07	25.42	30.25

Particulars	Gratuity		Leave End	ashment
	As at	As at	As at	As at
	31.03.2023	31.03.2022	31.03.2023	31.03.2022
Best Estimate of Contribution for the Company	22.43	24.91	3.35	4.22

during the next year

h) Average outstanding term of obligations as at valuation date is 10.41 years (Previous Year 10.91 years).

Note : Above disclosures with respect to employee benefits have been made to the extent of availability of data, as per actuarial valuation report.

34 Tax Expense

Amounts Recognised in statement of Profit or Loss A)

Particulars	Year ended 31.03.2023 ₹ in lakhs	Year ended 31.03.2022 ₹ in lakhs
Current Tax	-	-
Tax (Earlier years)	4.62	-
Deferred Tax (Net of MAT Credit Entitlement)	-	-
Total tax expense as per the Statement of Profit and Loss	4.62	

B) Reconciliation of Effective Tax Rate

Particulars	Year ended	Year ended
	31.03.2023	31.03.2022
	₹ in lakhs	₹ in lakhs
(Loss) Before Tax	(18,537.59)	(8,811.57)
Enacted income tax rate in India applicable to the Company	27.82%	27.82%
Tax using the Company's domestic tax rate	(5,157.16)	(2,451.38)
Tax effect of:		
Permanent disallowances	86.09	16.54
Effect due to tax rate difference	-	-
Others / Unabsorbed depreciation and business loss	5,071.07	2,434.84
Tax expense as per the Statement of Profit and Loss		
Effective tax rate		

Movement in Deferred Tax Liability/(Assets) Year ended 31st March, 2023 **C**)

()	Movement in Deferred Tax Liability/(Assets) Year ended 31	st March, 2023			(₹ in lakhs)
	Particulars	As at	Recognised in	Recognised in	As at
		31.03.2022	Profit or Loss	OCI	31.03.2023
	Components of deferred tax liabilities related to:				
	Property, plant and equipment	6,139.92	-	-	6,139.92
	Unamortised processing fees on borrowings	-	-	-	-
	Subtotal (Deferred Tax Liability)	6,139.92	-		6,139.92
	Components of deferred tax assets related to:				
	Unamortised Government grant & Lease liability	508.68	-	-	508.68
	Provision for doubtful debts and employment benefits	377.95	-	-	377.95
	Unabsorbed depreciation / business losses carried forward	5,253.29	-	-	5,253.29
	under Income Tax Act, 1961				
	MAT Credit Entitlement	3,041.42			3,041.42
	Subtotal (Deferred Tax Assets)	9,181.34			9,181.34
	Deferred Tax Liability/(Assets) (Net)	(3,041.42)			(3,041.42)
				Appual Popo	Pt 1111112102

Annual Report 2022-23 | 83

			(₹ in lakhs)
As at	Recognised in	Recognised in	As at
01.04.2021	Profit or Loss	OCI	31.03.2022
6,139.92	-	-	6,139.92
6,139.92		-	6,139.92
508.68	-	-	508.68
377.95	-	-	377.95
5,253.29	-	-	5,253.29
3,041.42	-	-	3,041.42
9,181.34		-	9,181.34
(3,041.42)			(3,041.42)
	01.04.2021 6,139.92 6,139.92 508.68 377.95 5,253.29 3,041.42 9,181.34	01.04.2021 Profit or Loss 6,139.92 - 6,139.92 - 508.68 - 377.95 - 5,253.29 - 3,041.42 - 9,181.34 -	01.04.2021 Profit or Loss OCI 6,139.92 - - 6,139.92 - - 508.68 - - 377.95 - - 5,253.29 - - 3,041.42 - - 9,181.34 - -

34(i) MAT Credit Entitlement of ₹ 3,041 lakhs (Previous Year ₹ 3,041 Lakhs) is based on future performance and expectation of full utilization of MAT Credit within time frame available as projected by the Management of the Company.

34(ii) The Company having opted to continue with old tax regime in view of unabsorbed losses and depreciation and MAT credit and would evaluate in future. Hence, deferred tax assets (including MAT assets) are continuing in financial statements considering old tax regime and management judgment on recoverability utilisation as projected by them.

35 Reconciliation of Liabilities arising from Financing Activities

						(₹ in lakhs)
As at	Cash	Business	Foreign	Fair Value	Others	As at
31.03.2022	Movement	Acquisition/	Exchange	Changes		31.03.2023
		Disposals	Changes			
27,777.81	(123.30)	-	-	-	75.98	27,730.49
2,500.00	-	-	-	-	-	2,500.00
22,243.61	(961.00)					21,282.61
52,521.42	(1,084.30)				75.98	51,513.10
						(₹ in lakhs)
As at	Cash	Business	Foreign	Fair Value	Others	As at
31.03.2021	Movement	Acquisition/	Exchange	Changes		31.03.2022
		Disposals	Changes			
27,246.99	(178.96)	-	-	-	709.78	27,777.81
2,500.00	-	-	-	-	-	2,500.00
<u>21,892.48</u>	351.13					22,243.61
51,639.47	172.17				709.78	52,521.42
	31.03.2022 27,777.81 2,500.00 <u>22,243.61</u> 52,521.42 As at 31.03.2021 27,246.99 2,500.00 <u>21,892.48</u>	31.03.2022 Movement 27,777.81 (123.30) 2,500.00 - 22,243.61 (961.00) 52,521.42 (1,084.30) As at Cash 31.03.2021 Movement 27,246.99 (178.96) 2,500.00 - 21,892.48 351.13	31.03.2022 Movement Acquisition/ Disposals 27,777.81 (123.30) - 2,500.00 - - 2,500.00 - - 22,243.61 (961.00) - 52,521.42 (1,084.30) - As at Cash Business 31.03.2021 Movement Acquisition/ Disposals 27,246.99 (178.96) - 2,500.00 - - 21,892.48 351.13 -	31.03.2022 Movement Acquisition/ Disposals Exchange Changes 27,777.81 (123.30) - - 2,500.00 - - - 22,243.61 (961.00) - 52,521.42 (1,084.30) - As at Cash Business Foreign 31.03.2021 Movement Acquisition/ Exchange 27,246.99 (178.96) - - 2,500.00 - - - 21,892.48 351.13	31.03.2022 Movement Acquisition/ Disposals Exchange Changes Changes 27,777.81 (123.30) - - - 2,500.00 - - - - 22,243.61 (961.00) - - - 52,521.42 (1,084.30) - - - As at Cash Business Foreign Fair Value 31.03.2021 Movement Acquisition/ Exchange Changes 27,246.99 (178.96) - - - 2,500.00 - - - - 21,892.48 351.13 - -	31.03.2022 Movement Acquisition/ Disposals Exchange Changes Changes 27,777.81 (123.30) - - 75.98 2,500.00 - - - - 22,243.61 (961.00) - - - - 52,521.42 (1,084.30) - - - - - As at Cash Business Foreign Fair Value Others 31.03.2021 Movement Acquisition/ Exchange Changes - 27,246.99 (178.96) - - - - 27,500.00 - - - - - 21,892.48 351.13 - - - -

These cash movements are included within the following lines in the Statement of Cash Flows:

i. Repayment of Long-term Borrowings

ii. Increase/ (Decrease) in Short-term Borrowings

36 Contingent Liability and Commitments

			(₹ in lakhs)
	Particulars	As at	As at
		31.03.2023	31.03.2022
A)	Contingent Liability		
(i)	Claims against the Company not acknowledged as debts in respect of:		
	Disputed Excise demands	976.61	1,272.75
	Disputed Sales Tax demands	2.95	2.95
(ii)	Bank guarantees given by Banks on behalf of the Company	442.92	429.95
(iii)	Other Matters	1,344.40	1,344.40
(iv)	The Company had obtained EPCG licenses during FY16 and FY17 from DGFT, Ministry of Commerce and Industry under the Export Promotion Capital Goods Scheme and the company saved Customs duty aggregating ₹ 28.80 Crores against the said licenses.		
	With the adverse export market scenario followed by onset of Covid-19 Pandemic, the Company could not complete the export obligations under the aforesaid licenses. The company has applied / is in the process of applying for Extension of export obligation period.		
	In case even after expiry of extension of period, if there is still any shortfall in meeting export obligations, duty saved may be required to be paid along with interest. The interest liability till 31st March, 2023 against the above said EPCG licenses is ₹3134 lakhs		
B)	Commitments		
(i)	Estimated amount of contracts remaining to be executed on capital accounts and not provided for	-	-

37 Remuneration to Auditors*

		(₹ in lakhs)
Particulars	Year ended	Year ended
	31.03.2023	31.03.2022
Audit Fees (including Consolidation and Limited Review Fees)	18.50	18.50
Tax Audit Fees	3.00	3.00
Certification Fees	1.00	1.00
Out of Pocket Expenses	0.82	0.69
Total	23.32	23.19

* Excludes Goods and Services Tax

38 A) Disclosure under Micro, Small and Medium Enterprises Act, 2006

There are Micro and Small Enterprises, to whom the Company owes dues, which are outstanding for more than 45 days as at 31st March, 2023. This information as required to be disclosed under the Micro, Small and Medium Enterprises Development Act, 2006, has been determined to the extent such parties have been identified on the basis of information available with the Company.

			(₹ in lakhs)
	Particulars	As on 31 03 2023	As on 31.03.2022
(a)	Principal amount due to suppliers registered under the MSMED Act and remaining unpaid as at year end	1,207.05	1,118.84
(b)	Interest due to suppliers registered under the MSMED Act and remaining unpaid as at the year end	289.30	74.14
(c)	The amount of interest paid u/s 16 of this Act, along with the amounts of payments made to the supplier beyond the appointed day during each accounting year	-	-
(d)	The amount of interest due and payable for the period of delay in making payment which have been paid but, beyond the appointed day during the year	-	-
(e)	The amount accrued and remaining unpaid at the end of each accounting period; i.e., principal is paid but interest has remained unpaid	-	-
(f)	The amount of further interest remaining due and payable even in the succeeding years, until such date when the interest dues as above are actually paid to small enterprise, this is required for the purpose of disallowance as a deductible expenditure	-	-

38 B) Tarde Payables

Trade payables ageing schedule for the year ended as on 31st March, 2023 and 31st March, 2022:

Deutieuleue		Outstanding for	f - II	- f ue and all a sheet a	- f	(₹ in lakhs)
Particulars	Outstanding for following periods from due date of payment					
—	Not Due	Less than 1	1-2 years	2-3 years	More than 3	Total
		year			years	
(i) MSME	-	666.28	731.71	94.46	3.90	1,496.35
	-	(971.34)	(205.37)	(11.22)	(5.05)	(1,192.98)
(ii) Others	2,504.32	2,866.49	243.86	233.35	684.35	6,532.57
	(2,325.35)	(2,784.08)	(353.79)	(605.80)	(417.14)	(6,486.16)
(iii) Disputed Dues – MSME	-	-	-	-	-	-
•	(-)	(-)	(-)	(-)	(-)	(-)
(iv) Disputed Dues - Others	-	-	-	-	-	-
	(-)	(-)	(-)	(-)	(-)	(-)
Previous year amounts are in bra						

39 Leases

1 Following are the changes in carrying value of the Right of Use Assets. $($ ₹						(₹ in lakhs)
Particulars	As at 31.03.2023 As at 31.03					
	Motor	Computer	Total	Motor	Computer	Total
	Vehicle	Software/		Vehicle	Software/	
		Computer			Computer	
Gross Carrying Amount						
Opening Gross Carrying Amount	7.10	92.64	99.74	7.10	92.64	99.74
Additions	-	-	-	-	-	-
Disposals and Transfers						
Sub Total	7.10	92.64	99.74	7.10	92.64	99.74
Accumulated Depreciation						
Opening Accumulated Depreciation	7.10	79.21	86.31	4.74	52.80	57.54
Additions	-	13.43	13.43	2.36	26.41	28.77
Disposals and Transfers						
Sub Total	7.10	92.64	99.74	7.10	79.21	86.31
Net Total	-	-	-		13.43	13.43

2 Following are the changes in carrying value of lease liability		(₹ in lakhs)
Particulars	As at	As at
	31.03.2023	31.03.2022
Opening Balance	19.93	49.49
Additions	-	-
Finance cost accrued during the year	0.67	3.70
Payment of Lease Liability	(20.60)	(33.26)
Closing Balance		19.93
Non Current Balance	-	-
Current Balance		19.93

3. Lease payments recognised in the Statement of Profit and Loss is ₹ 50.21 Lakhs (Previous Year ₹ 32.79 Lakhs) excluding amortisation of Right of Use.

4. Future minimum lease rentals payable under non - cancellable operating lease agreements, in respect of assets taken on operating low value lease:

	(₹ in lakhs)
As at	As at
31.03.2023	31.03.2022
31.73	52.89
19.04	50.77
50.77	103.66
	31.03.2023 31.73 19.04

General Terms of Lease Rentals:

- i. Lease rentals are charged on the basis of agreed terms.
- ii. Assets are taken on lease for a period ranging between 11 months to 5 years.

iii. The lease agreements can be renewed on mutually agreed terms with the lessee.

40 Interest in Other Entities

Particulars	Country of Incorporation	Principal Activity	Proportion of Intere	
			As at	As at
			31.03.2023	31.03.2022
Morarjee Castiglioni (India) Private Limited (Joint Venture)	India	Trading	50%	50%

41 Capital Management

a) Risk Management

The Company's policy is to maintain a strong capital base so as to maintain investor, creditor and market confidence and to sustain future development of the business. Management monitors the return on capital as well as the level of dividends to ordinary shareholders.

The Board of Directors seeks to maintain a balance between the higher returns that might be possible with higher levels of borrowings and the advantages and security afforded by a sound capital position.

The Company monitors capital using a ratio of 'adjusted net debt' to 'adjusted equity'. For this purpose, adjusted net debt is defined as total liabilities, comprising interest-bearing loans and borrowings less cash and cash equivalents.

		(₹ in lakhs)
Particulars	As at	As at
	31.03.2023	31.03.2022
Total borrowings	51,513.10	52,521.42
Less : Cash and cash equivalents	239.36	1,674.11
Adjusted net debt	51,273.74	50,847.31
Total equity	(27,834.22)	(9,317.84)
Less : Hedging reserve	-	-
Adjusted equity	(27,834.22)	(9,317.84)
Adjusted net debt to adjusted equity ratio	(1.84)	(5.46)

b) During the year, the Company has not declared any dividend to Preference shareholders and equity shareholders.

42 Financial Risk Management Risk Management Framework

The Company's Board of Directors has overall responsibility for the establishment and oversight of the Company's risk management framework. The Company's risk management policies are established to identify and analyse the risks faced by the Company, to set appropriate risk limits and controls and to monitor risks and adherence to limits. Risk management policies and systems are reviewed regularly to reflect changes in market conditions and the Company's activities. The Company, through its training and management standards and procedures, aims to maintain a disciplined and constructive control environment in which all employees understand their roles and obligations.

A. Credit risk

Credit risk arises from the possibility that the counter party may not be able to settle their obligations as agreed. To manage this, the Company periodically assesses financial reliability of customers and other counter parties, taking into account the financial condition, current economic trends, and analysis of historical bad debts and ageing of financial assets. Individual risk limits are set and periodically reviewed on the basis of such information.

The Company considers the probability of default upon initial recognition of asset and whether there has been a significant increase in credit risk on an ongoing basis through each reporting period. To assess whether there is a significant increase in credit risk, the Company compares the risk of default occurring on asset as at the reporting date with the risk of default as at the date of initial recognition.

The Company measures the expected credit loss of trade receivables from individual customers based on historical trend, industry practices and the business environment in which the entity operates. Loss rates are based on actual credit loss experience and past trends.

i Trade Receivables

a. Trade receivables ageing schedule as at March 31, 2023 and March 31, 2022:

							(₹ in lakhs)
Particulars		Outstanding	g for followin	g periods fro	m due date	of payment	
	Not Due	Less than 6 Months	6 Months -1 year	1-2 years	2-3 years	More than 3 years	Total
Undisputed Trade Receivables - Considered	322.26	146.35	38.29	15.59	-	-	522.49
Good	(1,037.22)	(779.94)	(29.88)	(57.57)	-	-	(1,904.61)
Undisputed Trade Receivables - Which have significant increase in credit risk	-	-	-	-	-	-	-
	(-)	(-)	(-)	(-)	(-)	(-)	(-)
Undisputed Trade Receivables - Credit Impaired	-	14.51	-	38.87	47.84	486.10	587.32
	(-)	(-)	(-)	(-)	(285.78)	(254.05)	(539.83)
Disputed Trade Receivables - Considered	-	-	-	-	-	-	-
Good	(-)	(-)	(-)	(-)	(-)	(-)	(-)
Disputed Trade Receivables - Which have	-	-	-	-	-	-	-
significant increase in credit risk	(-)	(-)	(-)	(-)	(-)	(-)	(-)
Disputed Trade Receivables - Credit	-	-	-	-	34.27	432.41	466.68
impaired	(-)	(-)	(-)	(34.27)	-	(432.41)	(466.68)
Total Trade Receivables	322.26	160.86	38.29	54.46	82.11	918.51	1,576.49
	(1,037.22)	(779.94)	(29.88)	(91.84)	(281.78)	(686.46)	(2,911.12)
Provision for Doubtful debts							1,054.00
							(817.00)
Net Trade Receivables							522.49
							(2,094.12)

Previous year amounts are in brackets.

Financial Assets are considered to be of good quality and there is no significant increase in credit risk.

b. Movement in Expected Credit Loss on Trade receivable.

	(₹ in lakhs)
Year ended	Year ended
31.03.2023	31.03.2022
817.00	672.00
237.00	145.00
-	-
1,054.00	817.00
	31.03.2023 817.00 237.00 - -

During the year, the Company has created provision for expected credit loss of Rs. 3 lakhs (Previous year Rs. Nil) on other financial assets. ii Investments other than Investments in Joint Venture

There is investment of ₹ 0.89 Lakh (₹ 0.89 Lakh as at 31st March, 2022) and no impairment has been recognised on such investments.

iii Cash and Bank Balances

The Company held cash and bank balance with credit worthy banks of ₹417.57 Lakhs at March 31, 2023 (March 31, 2022 ₹1,833.19 Lakhs), includes Fixed deposits marked under lien with banks of ₹170.54 Lakhs at March 31, 2023 (March 31, 2022 ₹155.25 Lakhs). The credit risk on cash and cash equivalents is limited as the Company generally invests in deposits with banks where credit risk is largely perceived to be extremely insignificant

iv Loans

No impairment in respect of loans was ne2cessary during the current as well as previous year.

B. Liquidity Risk

Liquidity risk is the risk that the Company will encounter difficulty in meeting the obligations associated with its financial liabilities that are settled by delivering cash or another financial asset. The Company's approach to managing liquidity is to ensure, as far as possible, that it will have sufficient liquidity to meet its liabilities when they are due, under both normal and stressed conditions, without incurring unacceptable losses or risking damage to the Company's reputation.

Management monitors rolling forecasts of the Company's liquidity position on the basis of expected cash flows. The Company manages its liquidity risk by preparing periodic cash flow projections to monitor liquidity requirements. In addition, the Company monitors the Balance Sheet liquidity ratios against internal and external regulatory requirements and maintains debt financing plans.

Maturity Pattern of Financial Liabilities

The following are the remaining contractual maturities of financial liabilities at the reporting date.

Ac at 21 at March 20222

As at 31st March, 20223					(₹ in lakhs)
Particulars	Carrying	0-1 year	1-5 years	Beyond	Total
	Amount			5 years	
Long-term borrowings (including current maturities of long-term debt)	30,230.49	24,231.53	5,998.96		30,230.49
Short-term borrowings	21,282.61	21,282.61	-	-	21,282.61
Interest accrued on borrowings	15,824.22	15,824.22	-	-	15,824.22
Trade payables	8,028.92	8,028.92	-		8,028.92
Other current financial liabilities	60.73	60.73	-	-	60.73
As at 31st March, 2022					(₹ in lakhs)
Particulars	Carrying	0-1 year	1-5 years	Beyond	Total
	Amount	ŗ	,	5 years	
Long-term borrowings (including current maturities of long-term debt)	30,277.81	13,763.46	16,514.50		30,277.96
Short-term borrowings	22,243.61	22,243.61	-	-	22,243.61
Interest accrued on borrowings	9,025.39	9,025.39	-	-	9,025.39
Trade payables	7,679.14	7,679.14	-		7,679.14
Other current financial liabilities	73.33	73.33	-	-	73.33

C. Market Risk

Market risk is the risk of loss of future earnings, fair values or future cash flows that may result from a change in the price of a financial instrument. The value of a financial instrument may change as a result of changes in the interest rates, foreign currency exchange rates, equity prices and other market changes that affect market risk sensitive instruments. Market risk is attributable to all market risk sensitive financial instruments including investments and deposits, foreign currency receivables, payables and loans and borrowings.

i) Currency Risk

The Company operates internationally and portion of the business is transacted in several currencies and consequently the Company is exposed to foreign exchange risk through its sales to overseas customers and purchases from overseas suppliers in various foreign currencies. Foreign currency exchange rate exposure is partly balanced by purchasing of goods in the respective currencies.

(a) Derivative Instruments

	(Foreigr	n currency in lakhs)
Particulars	As at 31.03.2023	
Forward contracts to sell USD	-	-

Derivative financial instruments such as foreign exchange forward contracts are used for hedging purposes and not as trading or speculative instruments.

(b) Foreign Currency Exposures*

ls at 31st March, 2023				(Foreign curre	ncy in lakhs)
Particulars	USD	EURO	GBP	CHF	JPY
Trade receivable	7.95	0.47	-	-	-
Trade payables	-	-		0.01	7.20
Ac at 21 at March 2022				-	
As at 31st March, 2022				(Foreign curre	ncy in lakhs)
Particulars	USD	EURO	GBP	(Foreign currei CHF	ncy in lakhs) JPY
	USD 10.10	EURO 1.70	GBP -	`	

* Advance Received in foreign currency are not considered for discloure purpose

(c) Details of Hedged and Unhedged Foreign Currency Exposure

As at 31st March 2023

As at 31st March, 2023				(Foreign curren	icy in lakhs)
Particulars	USD	EURO	GBP	CHF	JPY
Trade receivables	7.95	0.47	-	-	-
Less: Foreign currency forward contracts (Sell)	-	-	-	-	-
Unhedged receivable	7.95	0.47	-	-	-
Trade payables	-	-	-	0.01	7.20
Less: Foreign currency forward contracts (Buy)	-	-	-	-	-
Unhedged payable	-	-	-	0.01	7.20
As at 31st March, 2022				(Foreign curren	icy in lakhs)
Particulars	USD	EURO	GBP	CHF	JPY
Trade receivables	10.10	1.70	-	-	-
Less: Foreign currency forward contracts (Sell)	-	-	-	-	-
Unhedged receivable	10.10	1.70	-	-	-
Trade payables	-	-	-	0.01	7.20

(d) Foreign Currency Risk Sensitivity

Unhedged payable

Less: Foreign currency forward contracts (Buy)

A change of 1% in foreign currency exchange rate applied on net foreign exposure (i.e. net unhedged payable / receivable) would have following Impact on profit before tax: /~ · · · · · ·

-

-

0.01

-

7.20

				(₹ in lakhs)
Particulars	iculars Year ended 31.03.2023			1.03.2022
	1% Increase	1% decrease	1% Increase	1% decrease
USD	6.53	(6.53)	7.66	(7.66)
EURO	0.42	(0.42)	1.44	(1.44)
CHF	(0.01)	0.01	(0.01)	0.01
JPY	(0.04)	0.04	(0.04)	0.04
Increase / (decrease) in profit or loss	6.90	(6.90)	9.05	(9.05)

ii **Interest Rate Risk**

Interest rate risk can be either fair value interest rate risk or cash flow interest rate risk. Fair value interest rate risk is the risk of changes in fair values of fixed interest bearing investments because of fluctuations in the interest rates. Cash flow interest rate risk is the risk that the future cash flows of floating interest bearing investments will fluctuate because of fluctuations in the interest rates.

Exposure to Interest Rate Risk

In order to optimise the Company's position with regards to interest income and interest expenses and to manage the

interest rate risk, the Company performs a comprehensive corporate interest rate risk management by balancing the proportion of fixed rate and floating rate financial instruments in its total portfolio. According to the Company, interest rate risk exposure is only for floating rate borrowings. The interest rate profile of the Company's interest-bearing financial instruments as reported to the Management of the Company is as follows.

		(₹ in lakhs)
Particulars	Year ended	Year ended
	31.03.2023	31.03.2022
Borrowings bearing fixed rate of interest	5,734.71	5,743.65
Borrowings bearing floating rate of interest	45,778.39	46,777.76
Total Borrowings	51,513.10	52,521.41

Interest Rate Sensitivity

a) Fair Value Sensitivity Analysis for Fixed-rate Instruments

The Company does not account for any fixed-rate financial assets or financial liabilities at fair value through profit or loss. Therefore, a change in interest rates at the reporting date would not affect profit or loss.

b) Cash Flow Sensitivity Analysis for Variable-rate Instruments

A reasonably possible change of 25 basis points in interest rates at the reporting date would have increased (decreased) equity and profit or loss by the amounts shown below. This analysis assumes that all other variables in particular foreign currency exchange rates remain constant.

A change of 25 bps in interest rates would have following impact on profit before tax.

	(₹ in lak	khs)
Particulars	Year ended Year end	beb
	31.03.2023 31.03.20)22
25 bp decrease	114.45 116.	.94
25 bp increase	(114.45) (116.9	94)

43 Fair Value Measurement

A) Accounting Classification and Fair Values

As at 31st March, 2023					(₹ in lakhs
Particulars	FVTPL	FVTOCI	Amortised	Total	Fair Value
			Cost	Carrying	
				Amount	
Non-current Financial Assets					
Investments	-	0.25	0.64	0.89	0.89
Other Financial Assets			44.24	44.24	44.24
Total	-	0.25	44.88	45.13	45.13
Current Financial Assets					
Trade receivables	-	-	522.49	522.49	522.49
Cash and cash equivalents	-	-	239.36	239.36	239.36
Other bank balances	-	-	178.19	178.19	178.19
Loans	<u> </u>		3.28	3.28	3.28
Total	-	-	943.32	943.32	943.32
Non-current Financial Liabilities					
Borrowings	-	-	5,998.96	5,998.96	5,998.96
Lease Liability					
Total	-	-	5,998.96	5,998.96	5,998.96
Current Financial Liabilities					
Borrowings	-	-	45,514.14	45,514.14	45,514.14
Trade payables	-	-	8,028.92	8,028.92	8,028.92
Other financial liabilities	<u> </u>		15,884.95	15,884.95	15,884.95
Total	-	-	69,428.01	69,428.01	69,428.01

As at 31st March, 2022					(₹ in lakhs
Particulars	FVTPL	FVTOCI	Amortised	Total	Fair Value
			Cost	Carrying	
				Amount	
Non-current Financial Assets					
Investments	-	0.25	0.64	0.89	0.89
Other Financial Assets		-	55.57	55.57	55.57
Total	-	0.25	56.21	56.46	56.46
Current Financial Assets					
Trade receivables	-	-	2,094.12	2,094.12	2,094.12
Cash and cash equivalents	-	-	1,674.11	1,674.11	1,674.11
Other bank balances	-	-	159.08	159.08	159.08
Loans			8.10	8.10	8.10
Total	-	-	3,935.41	3,935.41	3,935.41
Non-current Financial Liabilities					
Borrowings	-	-	15,579.03	15,579.03	15,579.03
Total	-	-	15,579.03	15,579.03	15,579.03
Current Financial Liabilities					
Borrowings	-	-	36,942.39	36,942.39	36,942.39
Lease Liability	-	-	19.93	19.93	19.93
Trade payables	-	-	7,679.14	7,679.14	7,679.14
Other financial liabilities	-	-	9,098.72	9,098.72	9,098.72
Total		_	53,740.18	53,740.18	53,740.18

B) Fair Value Hierarchy

Fair values of all financial instruments mentioned in Note no. 43(A) above belong to Level 3 Fair Value Hierarchy.

Carrying amounts of financial instruments such as cash and cash equivalents, other bank balances, trade receivables, loans, borrowings, trade payables and other financial assets and liabilities at 31st March 2023 and 31st March 2022 reasonably approximate their respective fair values.

44 Segment Reporting

Based on the "management approach" as defined in Ind AS 108 – Operating Segments, the Chief Operating Decision Maker (CODM) evaluates the Company's performance and allocates resources based on an analysis of various performance indicators of business, the segment/s in which the Company operates. The Company is primarily engaged in the business of Textile Products which the Management and CODM recognise as the sole business segment. Hence, disclosure of segment-wise information is not required and accordingly not provided.

45 Corporate Social Responsibility Expenditure (CSR)

Disclosure as required under Section 135 of Companies Act, 2013, read with Companies (Corporate Social Policy) Rules, 2014 is as under:

- a) Gross amount required to be spent by the Company during the year ₹ Nil Lakhs (Previous year ₹ Nil Lakhs)
- b) CSR expenditure incurred during the year:

				(₹ in lakhs)
Particulars		In cash	Yet to be paid in cash	
	Year ended 31.03.2023	Year ended 31.03.2022	Year ended 31.03.2023	Year ended 31.03.2022
(i) On construction/acquisition of any asset	-	-	-	
(ii) On purposes other than (i) above (refer footnote)	-	-	-	-

The Company undertakes its Corporate Social Responsibility (CSR) activities through Conservation Wildlands Trust. The foundation operates in areas of health, vocational skill training, environment and education. The Company has contributed ₹ Nil Lakhs (Previous year ₹ Nil Lakhs) to the foundation for undertaking CSR activities as defined under CSR rules.

The Compay has incurred losses in three preceeding finanial years and therefore the Compay is not required to contribute towards Corporate Social Responsibility.

46 i) The Company has incurred net loss including cash losses during the quarter and year as also in previous years, owing to high input and finance cost, coupled with sub-optimal utilization of the manufacturing facilities due to severe working capital constraints. The net worth has completely eroded and current liabilities are in excess of current assets. During the beginning of the financial year and subsequently, the workers at plant resorted to strike and operations of the Company have been adversely affected. There have been continuous delays and defaults in repayment of debt obligations as well as delay in other payments. The loan account of the Company is classified as NPA by lenders and some of the lenders have served notice for recall / taken legal recourse against the Company, requiring repayment of the loan. One of the financial creditor has filed an application before National Company Law Tribunal ("NCLT"), Mumbai under Section 7 of Insolvency and Bankruptcy Code, 2016 for initiating Corporate Insolvency Resolution Process against the Company. Further, two of the operational creditors have also submitted applications under Section 9 of Insolvency and Bankruptcy Code, 2016 before NCLT, Mumbai. All the applications' are pending before NCLT.

The Management is in discussions with lenders and creditors to amicably resolve the matter.

ii) Further, the Company has, after obtaining the approval of Preference Shareholders, approached NCLT under Section 55 of the Companies Act 2013 for issue of further Redeemable Cumulative Non-Convertible Preference Shares against the existing Preference Shares of ₹ 10 Crores which were due for redemption on November 15, 2019 for a further period of 20 years. The approval of NCLT is awaited. These events / conditions indicate the existence of material uncertainty on the Company's ability to continue as a going concern. Though the management has been making sincere efforts for finding a solution for debt resolution in the interest of all stakeholders, including identifying strategic investor for one time settlement with lenders, it is yet to receive a definitive proposal.

The Company's product is well accepted in market and with resolution; the Company would be able to cater to its customers.

In the circumstances mentioned above, the standalone financial results have been prepared on a going concern basis and does not include any adjustment to the carrying value of assets and liabilities.

47 The operations of the Company were affected due to strike by workers union at the plant at Nagpur during the quarter ended June 30, 2022, due to pendency of revision of long term wage agreement which expired in the earlier year. After continuous discussions by the management, the strike was called off and work resumed w.e.f. May 02, 2022.

Further, the workers have again resorted to strike from April 17, 2023 putting forth various demands including wage revision etc. This has resulted in majority of the operations at the Plant being adversely impacted. The management is in discussions with the Workers to amicably resolve the same.

48 Financial Ratios

The ratios as per the latest amendment to Schedule III are as below:

Sr.	Ratios	Year ended	Year ended	Variance	Reason for variance for (+/- 25%)
No.		31.03.2023	31.03.2022	%	
1	Current Ratio (in times)	0.2	0.5	(61)	Reduction in Ratio due to increase in
	(Current Assets - Current Liabilities excluding				liabilities
	current borrowings)				
2	Debt Equity Ratio (in times)	-	-	-	Ratio is not calculated as Net worth of the
2	(Total Borrowings / Total Equity)	(2.0)	2.1	242	Company is Negative
3	Debt Service Coverage Ratio (in times)	(2.9)	2.1	242	Reduction in Ratio due to significant increase
	(Earnings available for debt service / Debt Service) (Earnings available for debt service = Net				in loss
	profit after tax + Depreciation + Finance cost +				
	Exceptional Item + provision for doubtful debts/				
	allowances + any non cash item				
	Debt Service - Interest Payments + Principal				
	Payment				
4	Return on Equity Ratio %	-	-	-	Ratio is not calculated as Net worth of the
	(Net Profit / (Loss) / Total Equity				Company is Negative
5	Inventory Turnover Ratio (in times)	4.2	4.2	0	Not Applicable
	(Revenue from Operations /Average Inventory)				
6	Trade Receivable - Turnover Ratio (in Times)	15.8	9.7	64	Ratio has improved as the Company was
	(Revenue from Operations /Average Trade				able to secure faster realisation of Trade
	Receivable)				Receivable
7	Trade Payable - Turnover Ratio (in Times)	3.2	3.3	(1)	Not Applicable
	(Expenses /Average Trade Payable)				
	(Expenses : Total Expenses - Finance cost -				
	Depreciation and Amortisation Expenses - Other				
	Expenses with respect to Rates & Taxes, Provision				
	for Doubtful Debt - Loss on foreign exchange				
8	fluctuation Net Capital Turnover Ratio (in times)	(0.3)	(0.8)	(56)	Decrease in Revenue from opeations and
0	Net Capital fulliover Natio (in times)	(0.3)	(0.0)	(50)	Increase in liability has resulted in lower
					Ratio
	(Revenue from Operations /Current Assets - Current				hato
	Liabilities)				
9	Net Profit Ratio (%)	(89.6)	(32.4)	177	Higher Expenses over Revenue from
					Operations has
10	(Loss after tax / Revenue from Operations)	(20.0)		754	resulted in decrease in Ratio.
10	Return on Capital Employed (%)	(30.8)	(3.6)	751	Increase in losses and reduction in capital
	(EBIT / Capital Employed = (Total Equity + Total				employed resulted in decrease in Ratio
	Debt)				
11	Return on Investment	_	-	-	Not Applicable
	(Income generated from invested funds/ treasury				
	investments)				

49 Additional regulatory information required by schedule III to the Companies Act, 2013

- I. The Company has not traded or invested in crypto currency or virtual currency during the year.
- II. The Company does not have any benami property held in its name. No proceedings have been initiated on or are pending against the Company for holding benami property under the Benami Transactions (Prohibition) Act, 1988 (45 of 1988) and Rules made thereunder.
- III. There is no income surrendered or disclosed as income during the year in tax assessments under the Income Tax Act, 1961 (such as search or survey), that has not been recorded in the books of account.
- IV. The Company does not have any charges or satisfaction of charges which is yet to be registered with Registrar of Companies beyond the statutory period.
- V. The Company has not advanced or loaned or invested funds to any other person(s) or entity(ies), including foreign entities (Intermediaries) with the understanding that the Intermediary shall:

(a) Directly or indirectly lend or invest in other persons or entities identified in any manner whatsoever by or on behalf of the Company (Ultimate Beneficiaries) or

(b) Provide any guarantee, security or the like to or on behalf of the ultimate beneficiaries.

- VI. The Company has not received any fund from any person(s) or entity(ies), including foreign entities (Funding Party) with the understanding (whether recorded in writing or otherwise) that the Company shall:
 - (a) directly or indirectly lend or invest in other persons or entities identified in any manner whatsoever by or on behalf of the Funding Party (Ultimate Beneficiaries) or
 - (b) provide any guarantee, security or the like on behalf of the ultimate beneficiaries
- VII. The Company has not been declared wilful defaulter by any banks / financial institution or government or any government authority.
- VIII. The Company has not revalued its property, plant and equipment (including right of use assets) or intangible assets during the current year or previous year.
- IX. The Company has complied with the number of layers prescribed under clause (87) of section 2 of the Companies Act 2013 read with Companies (Restrictions on number of Layers) Rules, 2017.
- X. The Company has not obtained any new sanctioned working capital limit during the year, from banks and/or financial institution, on the basis of security of current assets. However, based on stock and debtors statement submitted to banks on quarterly basis for facilities obtained, the difference is not material as compared to value of stock and debtors with books of account.
- XI. The Company has not obtained any term loans from banks and financial institution during the year.
- XII. The Company did not have any material transactions with companies struck off under Section 248 of the Companies Act, 2013 or Section 560 of Companies Act, 1956 during the financial year.

50 Related Party Disclosure

i List of Related Parties

A. Joint Ventures

Morarjee Castiglioni (India) Private Limited

B. Key Management Personnel Ms. Urvi A. Piramal - Chairperson

Ms. UrVi A. Piramai - Chairperson Mr. Harshvardhan A. Piramai - Executive Vice Chairman Mr. Amresh Narayan Chief Executive Officer (w.e.f. 04.08.21) and Whole Time Director (w.e.f. 02.09.2021) Mr. R. K. Rewari - Managing Director (up to 31.08.2021) Mr. Mahesh S. Gupta - Director Lt. Gen. A. K. Singh (Retd.) - Director Ms. Alpana Samir Chinai - Director Mr. Archit Jayakar - Director Mr. Devesh Dadheech - Director Mr. S. C. Kashimpuria - Chief Finance Officer (up to 31.10.2021) Mr. Naveen Kumar Dadi- VP Finance & Accounts (w.e.f. 18.10.2021) and Chief Finance Officer (w.e.f. 01.11.2021 Ms. Nishthi H Dharmani - Company Secretary

C. Enterprises over which Key Management Personnel exercise significant influence with whom transactions were entered into during the year

Peninsula Land Limited Ashok Piramal Management Corporation Limited Ashok G. Piramal Trust Urvi Ashok Piramal Foundation Conservation Wildlands Trust Miranda Tools Private Limited (Formerly know as PMP Auto Components Private Limited) Integra Garments and Textiles Limited (upto 07.08.2021) Argento Home Products LLP Shrikrishna Finvest & Capital Management Pvt Ltd Piramal Nextgen Industries Private Limited

ii. Details of Transactions are as follows:

			(₹ in lakh:
	Particulars	Year ended	Year ended
A	Sales of Products / Assets*	31.03.2023	31.03.2022
	Enterprises over which Key Management Personnel exercise significant		
	influence		
	Argento Home Products LLP	24.20	0.84
	Shrikrishna Finvest & Capital Management Pvt Ltd	24.20	97.87
	Urvi Ashok Piramal Foundation		0.17
	Piramal Nextgen Industries Private Limited	-	0.60
B	Charges for Services Rendered by*		
	Enterprises over which Key Management Personnel exercise significant		
	influence		
	Ashok Piramal Management Corporation Limited	97.35	5.90
С	Remuneration and Sitting Fees		
	Key Management Personnel		
	Remuneration		
	Mr. R. K. Rewari #	-	138.69
	Mr. Amresh Narayan	95.17	61.63
	Mr. S. C. Kashimpuria #	-	87.02
	Mr. Naveen Kumar Dadi	48.11	21.8
	Ms. Nishthi H Dharmani	19.19	13.74
	# Includes Gratuity and Leave encashment etc.payable on resignation / retirement.		
	Sitting Fees		
	Ms. Urvi A. Piramal	1.70	3.40
	Mr. Mahesh S. Gupta	2.00	3.0
	Lt. Gen. A. K. Singh (Retd.)	3.40	4.8
	Ms. Alpana Samir Chinai	2.35	2.50
	Mr. Archit Jayakar	2.35	3.20
	Mr. Devesh Dadheech	3.20	4.4
	* Inclusive Goods and Services Tax		
D	Loan Received from Director		
	Ms. Urvi A. Piramal	295.00	

			(₹ in lakhs)
	Particulars	Year ended	Year ended
		31.03.2023	31.03.2022
Е	Outstanding Balances		
a.	Payable		
	Joint Venture		
	Morarjee Castiglioni (India) Private Limited	62.33	69.03
	Enterprises over which Key Management Personnel exercise significant influence		
	Peninsula Land Limited	292.26	292.26
	Shrikrishna Finvest & Capital Management Pvt Ltd	0.27	-
	Loan Received from Director		
	Ms. Urvi A. Piramal	295.00	-
b.	Receivable		
	Enterprises over which Key Management Personnel exercise significant influence		
	Shrikrishna Finvest & Capital Management Pvt Ltd	-	49.52
	Urvi Ashok Piramal Foundation	-	0.17
	Piramal Nextgen Industries Private Limited	0.60	0.60
с.	Security Deposit Receivables		
	Enterprises over which Key Management Personnel exercise significant influence		
	Peninsula Land Limited	12.00	12.00

51 Earnings Per Share

		(Rs. in lakhs, unless stated otherw		
	Particulars	Year ended 31.03.2023	Year ended 31.03.2022	
(a)	Loss attributable to Equity shareholders of the Company	(18,542.21)	(8,811.57)	
(b)	Weighted average number of ordinary shares (No.)	36,332,349	36,332,349	
(c)	Earnings per share - Basic and Diluted (Rs.)	(51.03)	(24.25)	
(d)	Face value of an equity share (Rs.)	7	7	

52 Exceptional items for the Year Ended March 31, 2023 represents:

- (A) provisioning of ₹1,792.06 lakhs on account of uncertainty of full utilisation of accumulated Goods and Services Tax (GST);
- (B) provisioning of Rs.1,481.82 lakhs on account of long outstanding subsidies receivable;
- 53 Previous year figures have been regrouped / reclassified wherever necessary to conform to current year's classification.

As per our attached report of even	en date	For and on behalf of Board of Directors				
For Haribhakti & Co. LLPUrvi A. PiramalChartered Accountants(DIN 00044954)ICAI FRN : 103523W / W100048Chairperson		Harshvardhan A. Piramal (DIN 00044972) Executive Vice Chairman	I Amresh Narayan (DIN - 09302625) Whole time Director & CEO		Lt.Gen.A.K.Singh (Retd.) (DIN 07698288) Director	
Sumant Sakhardande Partner Membership No. 034828 Mumbai : 29th May,2023	Alpana Chinai (DIN 00136144) Director	Archit Jayakar (DIN 01904013) Director	Devesh Dadheech (DIN - 01656629) Director	Naveen Kur Chief Financi		Nishthi H. Darmani Company Secretary

Standalone Statement of Cash Flows

for the year ended 31st March, 2023

	Particulars	31st Marc	h, 2023	31st Marcl	h, 2022
		₹ in lakhs	₹ in lakhs	₹ in lakhs	₹ in lakh
Α.	CASH FLOW FROM OPERATING ACTIVITIES				
	Loss before Tax		(18,537.59)		(8,811.57
	Adjustments for :				
	Depreciation and amortisation	2,233.00		2,288.47	
	Finance costs	7,960.04		7,246.32	
	Provision for expected credit loss on trade receivables and other financial assets	240.00		145.00	
	Provision for Diminuition in Investment in Joint venturs	20.20		-	
	Provision for GST Receivable and Interest subsidy	3,273.88		-	
	Deferred income	(90.69)		(90.69)	
	Interest income	(9.78)		(26.64)	
			13,626.65		9,562.4
	Operating Loss before Working Capital Changes		(4,910.94)		750.89
	Adjustments for Changes in Working Capital				
	(Increase)/ Decrease in trade and other receivables	1,788.58		2,007.80	
	(Increase) /Decrease in inventories	3,392.18		(245.91)	
	Increase/(Decrease) in trade payables and other liabilities	515.69		(710.53)	
			5,696.45		1,051.3
	Cash Generated From Operations		785.51		1,802.2
	Taxes paid		(35.96)		(17.39
	Net Cash Flow from Operating Activities (A)		749.55		1,784.80
В.	CASH FLOW FROM INVESTING ACTIVITIES				
	Purchase of PPE (Including Capital Advances)	(8.83)		(29.61)	
	Interest received	8.62		25.92	
	Maturity of / (Investment in) fixed deposit with banks	(15.21)		(6.42)	
	Net Cash Used in Investing Activities (B)		(15.42)		(10.11
С.	CASH FLOW FROM FINANCING ACTIVITIES				
	Repayment of long-term borrowings	(123.30)		(178.96)	
	Increase/ (Decrease) in short-term borrowings	(961.00)		351.13	
	Interest paid	(1,084.58)		(761.70)	
	Net Cash Flow from / (Used in) Financing Activities (C)		(2,168.88)		(589.53
	Net Increase / (Decrease) in Cash and Cash Equivalents (A)+(B)+(C)		(1,434.75)		1,185.22
	Cash and Cash Equivalents (Refer Note no. 9) :-				
	- At the beginning of the year		1,674.11		488.89
	- At the end of the year		239.36		1,674.1
	1. The Statement of Cash Flows is prepared in accordance with Ind AS 7	as notified by M	inistry of Corpo	orate Affairs.	

1. The Statement of Cash Flows is prepared in accordance with Ind AS 7 as notified by Ministry of Corporate Affairs.

2. In Part A of the Statement of Cash Flows, figures in brackets indicate deduction made from net profit/ addition to net loss for deriving the net cash flow from operating activities. In Part B and Part C, figures in brackets indicate cash outflows.

3. Refer Note no. 35 for reconciliation of liabilities arising from Financing Activities.

As per our attached report of even	en date	For and on behalf of Board of Directors					
For Haribhakti & Co. LLP Urvi A. Piramal		Harshvardhan A. Piramal	Amresh Narayan		Lt.Gen./	Lt.Gen.A.K.Singh (Retd.)	
Chartered Accountants	(DIN 00044954)	(DIN 00044972)	(DIN - 09302625)		(DIN 076	98288)	
ICAI FRN : 103523W / W100048	Chairperson	Executive Vice Chairman	Whole time Director & CEO		Director		
Sumant Sakhardande	Alpana Chinai	Archit Jayakar	Devesh Dadheech	Naveen Kui	mar Dadi	Nishthi H. Darmani	
Partner	(DIN 00136144)	(DIN 01904013)	(DIN - 01656629)	Chief Financ	ial Officer	Company Secretary	
Membership No. 034828	Director	Director	Director				
Mumbai : 29th May,2023							

98 | Morarjee Textiles Limited

Independent Auditor's Report

To the Members of

Morarjee Textiles Limited

Report on the Audit of the Consolidated Ind AS Financial Statements

Qualified Opinion

We have audited the accompanying consolidated Ind AS financial statements of Morarjee Textiles Limited (hereinafter referred to as "the Holding Company") and its joint venture, comprising of the Consolidated Balance Sheet as at March 31, 2023, the Consolidated Statement of Profit and Loss (including Other Comprehensive Income), the Consolidated Statement of Changes in Equity and the Consolidated Statement of Cash Flows for the year then ended, and notes to the consolidated Ind AS financial statements including a summary of the significant accounting policies and other explanatory information (hereinafter referred to as "consolidated Ind AS financial statements").

In our opinion and to the best of our information and according to the explanations given to us and based on the consideration of report of other auditor on separate Ind AS financial statements and on the other financial information of the joint venture, except for the possible effects of the matter described in the Basis for Qualified Opinion section of our report, the aforesaid consolidated Ind AS financial statements give the information required by the Companies Act, 2013 ("the Act") in the manner so required and give a true and fair view in conformity with the accounting principles generally accepted in India including the Indian Accounting Standards ("Ind AS") prescribed under section 133 of the Act, read with the Companies (Indian Accounting Standards) Rules, 2015, as amended, of the consolidated state of affairs of the Holding Company and its joint venture as at March 31, 2023, their consolidated loss (including other comprehensive income), their consolidated changes in equity and their consolidated cash flows for the year ended on that date.

Basis for Qualified Opinion

We draw attention to Note 4 in the consolidated Ind AS financial Statements, which indicates that the Holding Company has incurred a net loss after tax of Rs. 18,525 lakhs, including cash losses during the year ended March 31, 2023 and as of that date, the Holding Company's accumulated losses amount to Rs. 30,377 lakhs resulting in complete erosion of its net worth and its current liabilities are in excess of current assets. Further, there have been continuous delays and defaults in repayment of debt obligations leading to classification of Holding Company's debt as non performing by the lenders and some of the lenders creditors have served notice for recall / taken legal recourse against the Holding Company. Also one

of the financial creditor and certain operational creditors have filed an application before National Company Law Tribunal for initiating CIRP against the Holding Company, which are pending. The annual consolidated Ind AS financial statements, however for the reason stated in the aforesaid note have been prepared by the Management on going concern basis. The Holding Company's ability to continue as Going Concern is dependent on debt resolution including identifying strategic investor for one time settlement with lenders, though it is yet to receive a definitive proposal. These conditions along with other matters as set forth in the said note indicates that a material uncertainty exists that may cast significant doubt on the Holding Company's ability to continue as a going concern and therefore the Holding Company may not be able to realise its assets and meet with liabilities in the normal course of business. The consolidated Ind AS financial statements does not include any adjustment in this respect

Emphasis of Matters

We draw attention to the following matters in the notes to the consolidated Ind AS financial statements:

- 1. Note 47 to the consolidated Ind AS financial statements, regarding strike at Nagpur Plant, due to pending revision of long term wage agreement for which the management is in discussion with the workers, and impact if any, is not presently ascertainable;
- 2. Note 12 to the consolidated Ind AS financial statements, regarding Carry forward of GST input tax credit amounting to Rs. 3,034 lakhs (Net of provision of Rs. 1,792.06 lakhs) as on March 31, 2023 for the reasons stated in the note; and
- 3. Note 34 to the consolidated Ind AS financial statements, regarding MAT Credit Entitlement amounting to Rs 3,041 lakhs as on March 31, 2023 which is carried based on the judgment of the management that the MAT credit would be fully utilised

Our opinion is not modified in respect of these matters.

Key Audit Matters

Key audit matters are those matters that, in our professional judgment, were of most significance in our audit of the consolidated Ind AS financial statements of the current year. These matters were addressed in the context of our audit of the consolidated Ind AS financial statements as a whole, and in forming our opinion thereon, and we do not provide a separate opinion on these matters. In addition to the matter described in the Basis for Qualified Opinion Section above,

we have determined the matter described below to be the key audit matter to be communicated in our report.

Sr. No.	Key audit matter(s)	How our audit addressed the key audit matter
1.	Valuation of Inventory(Refer Note 7 to Consolidated	Our audit procedures in respect of this area included but not limited :
	Ind AS Financial Statement):	
	Total Inventory Valuation as on 31st March 2023	We understood and tested the design and operating effectiveness of
	is Rs.3,251.84 lakhs (March 31, 2022: Rs.6,644.02	controls as established by the management for valuation of inventory
	lakhs)	and identifying slow moving inventory and determination of net
	Inventory of Holding Company comprises of	realizable value of inventory as on date.
	finished goods, Work in Progress (WIP), Raw	We observed the physical inventory verification procedures carried out
	Material and Consumables. As described in Note	by the management as at the year end.
	7 to the consolidated Ind AS financial statements,	We performed year end cut-off procedures to validate the actual stocks
	cost of Inventory represents the costs of materials,	carried in the inventory as at year end.
	conversion cost and related production costs at	We tested the adequacy of the key assumptions and estimates used to
	each stage till date. It is held at the lower of cost	determine cost allocation at each stage of production and consistency
	and net realisable value (NRV). Some of the finished	in such allocation including mathematical accuracy of the calculations.
	goods and WIP (Grey Cloth) are slow moving.	We performed NRV testing by comparing subsequent sale/order value.
	Considering the materiality of the amount involved	We also evaluated judgment used by the management for arriving at
	and degree of management judgment in valuation,	the diminution in value of slow moving inventory.
	we have identified valuation of inventory as a key	The above audit procedures enabled us to conclude on the valuation
	audit matter for the current year audit.	of inventory held by the Holding Company as on the date of Balance
		Sheet.

Other Information

The Holding Company's Board of Directors is responsible for the other information. The other information comprises the information included in the Holding Company's Management Discussion and Analysis, Corporate Governance and Director's Report, but does not include the standalone Ind AS financial statements, consolidated Ind AS financial statements and our auditor's report thereon.

Our opinion on the consolidated Ind AS financial statements does not cover the other information and we do not express any form of assurance conclusion thereon.

In connection with our audit of the consolidated Ind AS financial statements, our responsibility is to read the other information and, in doing so, consider whether the other information is materially inconsistent with the consolidated Ind AS financial statements or our knowledge obtained in the audit or otherwise appears to be materially misstated.

If, based on the work we have performed and the report of other auditor, we conclude that there is a material misstatement of this other information, we are required to report that fact. We have nothing to report in this regard.

Responsibilities of Management and Those Charged with Governance for the Consolidated Ind AS Financial Statements

The Holding Company's Board of Directors is responsible for the preparation and presentation of these consolidated Ind AS financial statements in terms of the requirements of the Act that give a true and fair view of the consolidated financial position, consolidated financial performance (including other comprehensive income), consolidated changes in equity and consolidated cash flows of the Holding Company and its joint venture in accordance with the accounting principles generally accepted in India, including Ind AS prescribed under section 133 of the Act, read with the Companies (Indian Accounting Standards) Rules, 2015, as amended. The respective Board of Directors of the Holding company and its joint venture are responsible for maintenance of adequate accounting records in accordance with the provisions of the Act for safeguarding the assets of the Holding Company and its joint venture and for preventing and detecting frauds and other irregularities; the selection and application of appropriate accounting policies; making judgments and estimates that are reasonable and prudent; and design, implementation and maintenance of adequate internal financial controls, that were operating effectively for ensuring the accuracy and completeness of the accounting records, relevant to the preparation and presentation of the Ind AS financial statements that give a true and fair view and are free from material misstatement, whether due to fraud or error, which have been used for the purpose of preparation of the consolidated Ind AS financial statements by the Directors of the Holding Company, as aforesaid.

In preparing the consolidated Ind AS financial statements, the respective Board of Directors of the Holding Company and its joint venture are responsible for assessing the ability of the Holding Company and its joint venture to continue as a going concern, disclosing, as applicable, matters related to going concern and using the going concern basis of accounting unless management either intends to liquidate the Holding Company and its joint venture or to cease operations, or has no realistic alternative but to do so.

The respective Board of Directors of Holding Company and its joint venture are responsible for overseeing the financial reporting process of the Holding Company and its joint venture.

Auditor's Responsibilities for the Audit of the Consolidated Ind AS Financial Statements

Our objectives are to obtain reasonable assurance about whether the consolidated Ind AS financial statements as a whole are free from material misstatement, whether due to fraud or error, and to issue an auditor's report that includes our opinion. Reasonable assurance is a high level of assurance, but is not a guarantee that an audit conducted in accordance with SAs will always detect a material misstatement when it exists. Misstatements can arise from fraud or error and are considered material if, individually or in the aggregate, they could reasonably be expected to influence the economic decisions of users taken on the basis of these consolidated Ind AS financial statements. As part of an audit in accordance with SAs, we exercise professional judgment and maintain professional skepticism throughout the audit. We also:

- Identify and assess the risks of material misstatement of the consolidated Ind AS financial statements, whether due to fraud or error, design and perform audit procedures responsive to those risks, and obtain audit evidence that is sufficient and appropriate to provide a basis for our opinion. The risk of not detecting a material misstatement resulting from fraud is higher than for one resulting from error, as fraud may involve collusion, forgery, intentional omissions, misrepresentations, or the override of internal control.
- Obtain an understanding of internal control relevant to the audit in order to design audit procedures that are appropriate in the circumstances. Under section 143(3)
 (i) of the Act, we are also responsible for expressing our opinion on whether the Holding Company and its joint venture company, which are companies incorporated in India, have adequate internal financial controls with reference to financial statements in place and the operating effectiveness of such controls.
- Evaluate the appropriateness of accounting policies used and the reasonableness of accounting estimates and related disclosures made by management.
- Conclude on the appropriateness of management's use of the going concern basis of accounting and, based on the audit evidence obtained, whether a material uncertainty exists related to events or conditions that may cast

significant doubt on the ability of the Holding Company and its joint venture to continue as a going concern. If we conclude that a material uncertainty exists, we are required to draw attention in our auditor's report to the related disclosures in the consolidated Ind AS financial statements or, if such disclosures are inadequate, to modify our opinion. Our conclusions are based on the audit evidence obtained up to the date of our auditor's report. However, future events or conditions may cause the Holding Company and its joint venture to cease to continue as a going concern.

- Evaluate the overall presentation, structure and content of the consolidated Ind AS financial statements, including the disclosures, and whether the consolidated Ind AS financial statements represent the underlying transactions and events in a manner that achieves fair presentation.
- Obtain sufficient appropriate audit evidence regarding the financial information of the Holding Company of which we are the independent auditor, to express an opinion on the consolidated Ind AS financial statements. We are responsible for the direction, supervision and performance of the audit of the Ind AS financial statements of such entity included in the consolidated Ind AS financial statements of which we are the independent auditor. For the other entity included in the consolidated Ind AS financial statements, which have been audited by other auditor, such other auditor remain responsible for the direction, supervision and performance of the audits carried out by them. We remain solely responsible for our audit opinion.

We communicate with those charged with governance of the Holding Company of which we are the independent auditor regarding, among other matters, the planned scope and timing of the audit and significant audit findings, including any significant deficiencies in internal control that we identify during our audit.

We also provide those charged with governance with a statement that we have complied with relevant ethical requirements regarding independence, and to communicate with them all relationships and other matters that may reasonably be thought to bear on our independence, and where applicable, related safeguards.

From the matters communicated with those charged with governance, we determine those matters that were of most significance in the audit of the consolidated Ind AS financial statements of the current year and are therefore the key audit matters. We describe these matters in our auditor's report unless law or regulation precludes public disclosure about the matter or when, in extremely rare circumstances, we determine that a matter should not be communicated in our report because the adverse consequences of doing so would reasonably be expected to outweigh the public interest benefits of such communication.

Other Matters

The consolidated Ind AS financial statements include Holding Company's share of net loss (including other comprehensive income) of Rs. 2.61 lakhs for the year ended March 31, 2023, as considered in the consolidated Ind AS financial statements, in respect of one joint venture, whose Ind AS financial statements have not been audited by us. These Ind AS financial statements have been audited by other auditor whose report has been furnished to us by the management and our opinion on the consolidated Ind AS financial statements, in so far as it relates to the amounts and disclosures included in respect of this joint venture, and our report in terms of section 143(3) of the Act, in so far as it relates to the aforesaid joint venture, is based solely on the report of the other auditor.

Our opinion on the consolidated Ind AS financial statements and our report on Other Legal and Regulatory Requirements below, is not modified in respect of the above matter with respect to our reliance on the work done and the report of the other auditor.

Report on Other Legal and Regulatory Requirements

- (1) With respect to the matters specified in paragraphs 3(xxi) and 4 of the Companies (Auditor's Report) Order, 2020 (the "Order"/"CARO") issued by the Central Government in terms of section 143(11) of the Act, to be included in the Auditor's report, according to the information and explanations given to us, and based on the CARO report issued by us for the Holding Company and taking into consideration the report of other auditor on separate Ind AS financial statements of joint venture, included in the consolidated Ind AS financial statements of the Holding Company, to which reporting under CARO is applicable, we report in "Annexure 1" the details of the qualifications or adverse remarks reported in the aforesaid CARO reports.
- (2) As required by section 143(3) of the Act, based on our audit and on the consideration of report of the other auditor on separate Ind AS financial statements and the other financial information of joint venture, as noted in the Other Matters section above we report, to the extent applicable, that:
 - a. We have sought and, except for the possible effects of the matter described in the Basis for Qualified Opinion section above, obtained all the information and explanations which to the best of our knowledge and belief were necessary for the purposes of our

audit of the aforesaid consolidated Ind AS financial statements;

- b. Except for the possible effects of the matter described in the Basis for Qualified Opinion section above, in our opinion, proper books of account as required by law relating to preparation of the aforesaid consolidated Ind AS financial statements have been kept so far as it appears from our examination of those books and the report of the other auditor;
- c. The Consolidated Balance Sheet, the Consolidated Statement of Profit and Loss (including Other Comprehensive Income), the Consolidated Statement of Changes in Equity and the Consolidated Statement of Cash Flows dealt with by this report are in agreement with the relevant books of account maintained for the purpose of preparation of the consolidated Ind AS financial statements;
- d. In our opinion, except for the possible effects of the matter described in the Basis for Qualified Opinion section above, the aforesaid consolidated Ind AS financial statements comply with the Ind AS prescribed under section 133 of the Act read with the Companies (Indian Accounting Standards) Rules, 2015, as amended;
- e. The matter described under the Basis for Qualified Opinion section and Emphasis of matters section above, in our opinion, may have an adverse effect on the functioning of the Holding Company;
- f. On the basis of the written representations received from the directors of the Holding Company as on March 31, 2023 and taken on record by the Board of Directors of the Holding Company and the reports of the statutory auditor of its joint venture company, incorporated in India, none of the directors of the Holding Company and joint venture company, incorporated in India, is disqualified as on March 31, 2023 from being appointed as a director in terms of section 164(2) of the Act;
- g. With respect to the adequacy of the internal financial controls with reference to financial statements of the Holding Company and its joint venture company incorporated in India and the operating effectiveness of such controls, refer to our separate report in "Annexure 2";
- h. With respect to the other matters to be included in the Auditor's Report in accordance with the requirements of section 197(16) of the Act, as amended:

In our opinion and to the best of our information and according to the explanations given to us by the Holding

Company and the report of the statutory auditor of its joint venture company incorporated in India, the remuneration paid/ provided to their directors during the year by the Holding Company, and its joint venture company incorporated in India is in accordance with the provisions of section 197 of the Act;

- i. With respect to the other matters to be included in the Auditor's Report in accordance with Rule 11 of the Companies (Audit and Auditors) Rules, 2014, as amended, in our opinion and to the best of our information and according to the explanations given to us:
- The consolidated Ind AS financial statements disclose the impact of pending litigations on the consolidated financial position of the Holding Company and its joint venture – Refer Note 37 to the consolidated Ind AS financial statements;
- (ii) The Holding Company and its joint venture company did not have any material foreseeable losses on long term contracts including derivative contracts;
- (iii) There has been no delay in transferring amounts, required to be transferred, to the Investor Education and Protection Fund by the Holding Company and its joint venture company incorporated in India.
- (iv) (a) Based on our audit report on separate Ind AS financial statements of the Holding Company incorporated in India, and consideration of report of the other auditor on separate Ind AS financial statements of its joint venture company, incorporated in India, whose financial statements have been audited under the Act, the management of the Holding Company and its joint venture, have represented that, to the best of their knowledge and belief, other than as disclosed in the notes to the accounts of the consolidated Ind AS financial statements, no funds have been advanced or loaned or invested (either from borrowed funds or share premium or any other sources or kind of funds) by the Holding Company and its joint venture to or in any other person(s) or entity(ies), including foreign entities ("Intermediaries"), with the understanding, whether recorded in writing or otherwise, that the Intermediary shall, whether, directly or indirectly lend or invest in other persons or entities identified in any manner whatsoever by or on behalf of the Holding Company and its joint venture ("Ultimate Beneficiaries") or provide any guarantee, security or the like on behalf of the Ultimate Beneficiaries;
- (iv) (b) Based on our audit report on separate Ind AS financial statements of the Holding Company, incorporated in India, and consideration of report of the other auditor on separate Ind AS financial statements of its joint venture company, incorporated in India, whose financial statements have been audited under the Act, the management of the Holding Company and its joint venture, have represented that, to the best of their knowledge and belief, other than as disclosed in the notes to consolidated Ind AS financial statements, no funds have been received by the Holding Company and its joint venture from any person(s) or entity(ies), including foreign entities ("Funding Parties"), with the understanding, whether recorded in writing or otherwise, that the Holding Company and its joint venture shall, whether, directly or indirectly, lend or invest in other persons or entities identified in any manner whatsoever by or on behalf of the Funding Party ("Ultimate Beneficiaries") or provide any guarantee, security or the like on behalf of the Ultimate Beneficiaries;
- (iv) (c) Based on the audit procedures that are considered reasonable and appropriate in the circumstances, and consideration of report of the other auditor on separate Ind AS financial statements of the joint venture company, incorporated in India, whose financial statements have been audited under the Act, nothing has come to our notice that has caused us to believe that the representations under sub-clause (i) and (ii) of Rule 11(e), as provided under (a) and (b) above, contain any material misstatement.
- (v) The Holding Company and based on the audit report of the joint venture company, incorporated in India, has not declared nor paid any dividend during the year. Hence, reporting the compliance with section 123 of the Act is not applicable.

For **Haribhakti & Co. LLP** Chartered Accountants ICAI Firm Registration No.103523W / W100048

> Sumant Sakhardande Partner Membership No.034828 UDIN: 23034828BGWUEN1556

Place: Mumbai

Date: May 29, 2023

ANNEXURE 1 TO THE INDEPENDENT AUDITOR'S REPORT

[Referred to in paragraph 1 under 'Report on Other Legal and Regulatory Requirements' section in the Independent Auditor's Report of even date to the members of Morarjee Textiles Limited on the consolidated Ind AS financial statements for the year ended March 31, 2023

According to the information and explanations given to us, and based on the report issued under the Order by us for the Holding Company and the report of the auditor of joint venture, included in the consolidated Ind AS financial statements of the Company, to which reporting under the Order is applicable, the details of certain remarks are as below:

Sr. No.	Name	CIN	Holding Company / Subsidiary /Associate / Joint Venture	Clause number of the CARO report which is qualified or adverse
1	Morarjee Textiles Limited	L52322MH1995PLC090643	Holding Company	Clause i(b), vii(a), vii(b), ix(a), xiv(a), xvii and xix
2	Morarjee Castiglioni India Private Limited	U17110MH1997PTC110278	Joint Venture	Clause xvii

For Haribhakti & Co. LLP

Chartered Accountants ICAI Firm Registration No. 103523W / W100048

> Sumant Sakhardande Partner Membership No. 034828 UDIN: 23034828BGWUEN1556

Place: Mumbai Date: May 29, 2023

z

ANNEXURE TO THE INDEPENDENT AUDITOR'S REPORT

[Referred to in paragraph 2(g) under 'Report on Other Legal and Regulatory Requirements' section in our Independent Auditor's Report of even date to the members of Morarjee Textiles limited on the consolidated Ind AS financial statements for the year ended March 31, 2023]

Report on the Internal Financial Controls with reference to Financial Statements under clause (i) of sub-section 3 of section 143 of the Companies Act, 2013 ("the Act")

In conjunction with our audit of the consolidated Ind AS financial statements of Morarjee Textiles Limited ("Holding Company") as of and for the year ended March 31, 2023, we have audited the internal financial controls with reference to consolidated Ind AS financial statements of the Holding Company and its joint venture company, which are companies incorporated in India, as of that date.

Management's Responsibility for Internal Financial Controls

The respective Board of Directors of the Holding Company and its joint venture company, which are companies incorporated in India, are responsible for establishing and maintaining 104 | Morarjee Textiles Limited internal financial controls based on the internal control with reference to financial statements criteria established by the Holding Company considering the essential components of internal control stated in the Guidance Note on Audit of Internal Financial Controls Over Financial Reporting (the "Guidance Note") issued by the Institute of Chartered Accountants of India ("ICAI"). These responsibilities include the design, implementation and maintenance of adequate internal financial controls that were operating effectively for ensuring the orderly and efficient conduct of its business, including adherence to the respective company's policies, the safeguarding of its assets, the prevention and detection of frauds and errors, the accuracy and completeness of the accounting records, and the timely preparation of reliable financial information, as required under the Act.

Auditor's Responsibility

Our responsibility is to express an opinion on the internal financial controls with reference to consolidated Ind AS financial statements of Holding Company, based on our audit. We conducted our audit in accordance with the Guidance Note and the Standards on Auditing specified under section 143(10) of the Act, to the extent applicable to an audit of internal financial controls, both issued by the ICAI. Those Standards and the Guidance Note require that we comply with ethical requirements and plan and perform the audit to obtain reasonable assurance about whether adequate internal financial controls with reference to financial statements was established and maintained and if such controls operated effectively in all material respects.

Our audit involves performing procedures to obtain audit evidence about the adequacy of the internal financial controls with reference to financial statements and their operating effectiveness. Our audit of internal financial controls with reference to financial statements included obtaining an understanding of internal financial controls with reference to financial statements, assessing the risk that a material weakness exists, and testing and evaluating the design and operating effectiveness of internal control based on the assessed risk. The procedures selected depend on the auditor's judgement, including the assessment of the risks of material misstatement of the financial statements, whether due to fraud or error.

We believe that the audit evidence we have obtained and the audit evidence obtained by the other auditor, in terms of their report referred to in the Other Matter paragraph below, is sufficient and appropriate to provide a basis for our audit opinion on the internal financial controls with reference to consolidated Ind AS financial statements of Holding Company.

Meaning of Internal Financial Controls with reference to Financial Statements

A company's internal financial control with reference to financial statements is a process designed to provide reasonable assurance regarding the reliability of financial reporting and the preparation of financial statements for external purposes in accordance with generally accepted accounting principles. A company's internal financial control with reference to financial statements includes those policies and procedures that (1) pertain to the maintenance of records that, in reasonable detail, accurately and fairly reflect the transactions and dispositions of the assets of the company; (2) provide reasonable assurance that transactions are recorded as necessary to permit preparation of financial statements in accordance with generally accepted accounting principles, and that receipts and expenditures of the company are being made only in accordance with authorisations of management and directors of the company; and (3) provide reasonable assurance regarding prevention or timely detection of unauthorised acquisition, use, or disposition of the company's assets that could have a material effect on the financial statements.

Inherent Limitations of Internal Financial Controls with reference to Financial Statements

Because of the inherent limitations of internal financial controls with reference to financial statements, including the possibility of collusion or improper management override of controls, material misstatements due to error or fraud may occur and not be detected. Also, projections of any evaluation of the internal financial controls with reference to financial statements to future periods are subject to the risk that the internal financial control with reference to financial statements may become inadequate because of changes in conditions, or that the degree of compliance with the policies or procedures may deteriorate.

Opinion

In our opinion and to the best of our information and according to the explanations given to us and based on consideration of report of other auditor as mentioned in Other Matter paragraph below, the Holding Company and its joint venture company, which are companies incorporated in India, have, in all material respects, adequate internal financial controls with reference to financial statements and such internal financial controls with reference to financial statements were operating effectively as at March 31, 2023, based on the internal control with reference to financial statements criteria established by the respective companies considering the essential components of internal control stated in the Guidance Note issued by the ICAI.

Other Matters

Our report under section 143(3)(i) of the Act on the adequacy and operating effectiveness of the internal financial controls with reference to financial statements in so far as it relates to one joint venture company, which is a Company incorporated in India, is based on the corresponding report of the auditor of such company incorporated in India.

For Haribhakti & Co. LLP

Chartered Accountants ICAI Firm Registration No. 103523W / W100048

> Sumant Sakhardande Partner Membership No. 034828 UDIN: 23034828BGWUEN1556

Place: Mumbai Date: May 29, 2023

Consolidated Balance Sheet

as at 31st March, 2023

			Note	31.03.2023 ₹ in lakhs	
ASSETS					
1. Non-current Assets					
a) Property, Plant and Ed	quipment		2	38,679.17	
b) Right of use Assets			2		- 13.43
c) Intangible Assets			2	72.76	
d) Investment in Joint V	enture		3	43.90	49.30
e) Financial Assets			4	0.00	0.00
a) Investmentsb) Other Financial As:			4	0.89	
f) Deferred Tax Assets (1			4 17	44.24 3,041.42	
g) Non-current Tax Asse			5	108.90	,
h) Other Non-current As			6	51.00	
ny other non current A	5005		0	42,042.28	
2. Current Assets					
a) Inventories			7	3,251.84	6,644.02
b) Financial Assets					
i) Trade Receivables			8	522.49	,
ii) Cash and Cash Equ			9	239.36	.,
iii) Bank Balances oth	er than (II) above		10	178.21	
iv) Loans c) Other Current Assets			11 12	3.28	
c) Other Current Assets			12	4,144.68	
Total Assets				50,382.14	
EQUITY AND LIABILITIES					
1. Equity					
a) Equity Share Capital			13	2,543.26	
b) Other Equity			14	(30,377.48) (27,834.22)	
2. Liabilities Non-current Liabilities a) Financial Liabilities			15		
Borrowings			15	5,998.96	,
b) Provisionsc) Other Non-current Lia	abilitias		16 18	551.22	
c) Other Non-current Li	abilities		10	1,506.90 8057.08	
Current Liabilities				0057.00	, 17,740.41
a) Financial Liabilities			19	45 514 14	26.042.20
i) Borrowings ii) Lease Liabilities			20	45,514.14	- 36,942.39 - 19.93
iii) Trade Payables			20		- 19.95
	dues of Micro Ent	erprises and Small Enterp		1,496.35	1,192.98
		other than Micro Enterpris		6,532.57	
Small Enterprises				0,002107	0,100110
iv) Other Financial Lia	bilities		22	15,884.93	9,098.72
b) Other Current Liabilit			23	705.50	,
c) Provisions			24	25.79	29.15
				70,159.28	54,281.92
Total Equity and Liabilties				50,382.14	62,697.69
Significant Accounting Polic Notes forming part of the St		al statements	1 34-53		
As per our attached report of eve	en date	For and o	n behalf of Board of Dired	ctors	
or Haribhakti & Co. LLP	Urvi A. Piramal	Harshvardhan A. Piramal	Amresh Narayan	Lt.Gen.A	.K.Singh (Retd.)
Chartered Accountants	(DIN 00044954)	(DIN 00044972)	(DIN - 09302625)	(DIN 0769	-
CAI FRN : 103523W / W100048	Chairperson	Executive Vice Chairman	Whole time Directo	·	·
Sumant Sakhardande Partner	Alpana Chinai (DIN 00136144)	Archit Jayakar (DIN 01904013)	Devesh Dadheech	Naveen Kumar Dadi Thief Financial Officer	Nishthi H. Darmani Company Secretary
Mambarchin No. 024828	(DIN 00130144)	(DIN 01904013)	(DIN-01030029) C		company secretary

106 | Morarjee Textiles Limited

Director

Director

Director

Membership No. 034828

Mumbai: 29th May,2023

Consolidated Statement of Profit & Loss for the year ended 31st March, 2023

	Note	₹ in lakhs	31.03.2023 ₹ in lakhs	₹ in lakhs	31.03.2022 ₹ in lakbs
INCOME					₹ in lakhs
Revenue from Operations	25	20,686.69		27,233.19	
Other Income	26	129.55		117.58	
Total Income			20,816.24		27,350.77
EXPENSES					
Cost of Materials Consumed	27	8,634.51		11,582.71	
Changes in Inventories of Finished Goods, Stock in Trade and Work-in-Progress	28	3,158.92		4.32	
Manufacturing Expenses	29	8,922.56		10,605.47	
Employee Benefits Expense	30	3,380.04		2,820.58	
Administrative, Selling and Other Expenses	31	1,773.47		1,614.47	
Finance Costs	32	7,960.04		7,246.32	
Depreciation and Amortisation Expenses	2	2,233.00		2,288.47	
Total Expenses			36,062.54		36,162.34
Loss before Tax and Exceptional item			(15,246.30)		(8,811.57)
Exceptional Item (Refer Note 52)	35		3,273.88		-
Loss before Tax			(18,520.18)		(8,811.57)
Tax Expense	34				
- Current Tax			-		-
- Deferred Tax (Net of MAT Credit Entitlement)			-		-
- Tax (earlier years)			4.62		
Total Tax Expense			4.62		-
Loss for the year			(18,524.80)		(8,811.57)
Share in Loss of Joint Venture			(2.61		(2.39)
Loss for the year			(18,527.41)		(8,813.96)
Other Comprehensive Income					
(i) Items that will not be reclassified to profit or loss	22		25.83		(12.22)
Remeasurement of Defined Benefit Obligation	33 34		25.83		(12.22)
(ii) Income Tax relating to items that will not be reclassified to profit or loss	34		-		-
Total Other Comprehensive Income			25.83		(12.22)
Total Comprehensive Income for the year			(18,501.58)		(8,826.18)
Earning Per Equity Share - Basic and Diluted (₹) (Face value ₹ 7/-each)	51		(50.99)		(24.26)
Significant Accounting Policies	1				
Notes forming part of the Standalone financial statements	34-53				

As per our attached report of e	even date	For and o	n behalf of Board of	Directors		
For Haribhakti & Co. LLP	Urvi A. Piramal	Harshvardhan A. Piramal	Amresh Naraya	n	Lt.Gen.A	.K.Singh (Retd.)
Chartered Accountants	(DIN 00044954)	(DIN 00044972)	(DIN - 09302625)	(DIN 076	98288)
ICAI FRN : 103523W / W100048	Chairperson	Executive Vice Chairman	Whole time Dire	ctor & CEO	Director	
Sumant Sakhardande	Alpana Chinai	Archit Jayakar	Devesh Dadheech	Naveen Ku	mar Dadi	Nishthi H. Darmani
Partner	(DIN 00136144)	(DIN 01904013)	(DIN - 01656629)	Chief Financ	ial Officer	Company Secretary
Membership No. 034828	Director	Director	Director			
Mumbai : 29th May,2023						

Consolidated Statement of Changes in Equity for the year ended 31st March, 2023

(a) Equity Share Capital (Refer Note no. 13)

		₹ in lakhs
Particulars	Year ended 31.03.2023	Year ended 31.03.2022
Balance at the beginning of the year	2,543.26	2,543.26
Changes in equity share capital during the year	-	-
Balance at the end of the year	2,543.26	2,543.26

(b) Other Equity (Refer Note no. 14)

			₹ in lakhs
Particulars	Reserve & S	Surplus	Total
	General Reserve	Retained Earnings	
Balance as at 1st April, 2021	5,627.91	(8,677.63)	(3,049.72)
Loss for the year	-	(8,813.96)	(8,813.96)
Other Comprehensive Income for the year (Remeasurement of Defined Benefit Obligation - Net of Tax)	-	(12.22)	(12.22)
Balance as at 31st March, 2022	5,627.91	(17,503.81)	(11,875.90)
Loss for the year	-	(18,527.42)	(18,527.42)
Other Comprehensive Income for the year (Remeasurement of Defined Benefit Obligation - Net of Tax)	-	25.83	25.83
Balance as at 31st March, 2023	5,627.91	(36,005.39)	(30,377.48)

As per our attached report of even date

For and on behalf of Board of Directors

For Haribhakti & Co. LLP Chartered Accountants ICAI FRN : 103523W / W100048	Urvi A. Piramal (DIN 00044954) Chairperson	Harshvardhan A. Piramal (DIN 00044972) Executive Vice Chairman	Amresh Naraya (DIN - 09302625 Whole time Dire)	Lt.Gen.A (DIN 076) Director	.K.Singh (Retd.) 98288)
Sumant Sakhardande Partner Membership No. 034828 Mumbai : 29th May,2023	Alpana Chinai (DIN 00136144) Director	Archit Jayakar (DIN 01904013) Director	Devesh Dadheech (DIN - 01656629) Director	Naveen Kun Chief Financi	nar Dadi	Nishthi H. Darmani Company Secretary

Company Overview

Morarjee Textiles Limited ("the Company") is a public limited company, incorporated and domiciled in India which mainly deals in manufacture of yarn and fabric. The registered office of the Company is located at, Peninsula Corporate Park, Unit 5, Ground Floor, Peninsula Tower-1, Wing B, Ganpatrao Kadam Marg, Lower Parel, Mumbai – 400013. The Company is listed on the Bombay Stock Exchange (BSE) and the National Stock Exchange (NSE).

The standalone financial statements for the year ended 31 st March, 2023 were approved by the Board of Directors and authorized for issue on 29 th May, 2023.

Note 1: Significant Accounting Policies

The accounting policies set out below have been applied consistently to the periods presented in these Ind AS financial statements except where a newly-issued accounting standard is initially adopted or a revision to an existing accounting standard requires a change in the accounting policy.

(a) Basis of Preparation of Financial Statements

(i) Statement of Compliance with Indian Accounting Standards (Ind AS)

These financial statements comply, in all material respects, with Ind AS notified under section 133 of the Companies Act, 2013 ("the Act"), Companies (Indian Accounting Standards) Rules, 2015 (as amended) and other relevant provisions of the Act and other accounting principles generally accepted in India. The financial statements are prepared on accrual and going concern basis.

(ii) Historical Cost Convention

The financial statements have been prepared on a historical cost basis, except for the following assets and liabilities:

- a) Certain financial assets and liabilities that are measured at fair value
- b) Derivative financial instruments

(iii) Functional and Presentation Currency

These financial statements are presented in Indian Rupees, which is also the functional currency of the Company. All financial information presented in Indian Rupees has been rounded off to two decimals in lakhs.

(iv) Current and Non-current Classification

All assets and liabilities have been classified as current and non-current as per the Company's normal operating cycle (Twelve months) and other criteria set out in Schedule III to the Act.

(b) Property, Plant and Equipment (PPE) and Depreciation

All items of PPE are stated at cost less depreciation and impairment, if any. Historical cost includes expenditure that is directly attributable to the acquisition of the items. Cost includes its purchase price including non-refundable taxes and duties, directly attributable costs of bringing the asset to its present location and condition and initial estimate of costs of dismantling and removing the item and restoring the site on which it is located.

Subsequent costs are included in the carrying amount of PPE or recognised as a separate PPE, as appropriate, only when it is probable that future economic benefits associated with the item will flow to the Company and the cost of the item can be measured reliably.

The carrying amount of any component accounted for as a separate asset is derecognised when replaced. All other repairs and maintenance are charged to the Statement of Profit and Loss during the reporting period in which they are incurred.

Machinery spares and servicing equipment are recognised as PPE when they meet the definition of PPE. Otherwise, such items are classified as inventory.

Capital work- in- progress includes cost of PPE under installation / under development as at the Balance Sheet date.

The Company depreciates its PPE over the useful life in the manner prescribed under Part C of Schedule II to the Act. Depreciation commences when the assets are ready for their intended use and is computed on pro-rata basis from the date of installation/ acquisition till the date of sale/ disposal. Management believes that useful life of assets are same as those prescribed in Schedule II to the Act, except for machinery spares wherein based on technical evaluation, useful life has been estimated to be different from that prescribed in Schedule II of the Act Useful life considered for calculation of depreciation for machinery spares varies from 2 to 10 years.

Individual assets acquired for less than Rs. 5,000 are entirely depreciated in the year of acquisition.

Lease hold PPE are amortised over the period of lease or useful life, whichever is lower. Leasehold land (under Finance Lease) is amortised over the period of lease.

Gains and losses on disposals are determined by comparing net disposal proceeds with carrying amount. These are included in the Statement of Profit and Loss.

(c) Intangible Assets and Amortisation

Intangible assets that are acquired by the Company, which have finite useful lives are measured at cost less amortisation and impairment, if any. Historical cost includes expenditure that is directly attributable to the acquisition of the items. Cost includes its purchase price including non-refundable taxes and duties, directly attributable costs of bringing the asset toits present location and condition.

Intangible assets are amortised on straight line basis over the estimated useful life.

Useful life considered for amortisation of intangible assets being computer Software is 10 years.

Gains and losses on disposals are determined by comparing net disposal proceeds with carrying amount. These are included in the Statement of Profit and Loss.

(d) Leases

At inception of a contract, company shall assess whether the contract is, or contains, a lease. A contract is, or contains, a lease if the contract conveys the right to control the use of an identified asset for a period of time in exchange for consideration.

Where the Company is Lessee

At the Inception, lessee shall recognise and measure Right-of-use asset and lease liability at cost. Right of use assets shall comprise initial measurement of lease liability, any lease payments made at or before the commencement date less any lease incentives received, any initial direct costs incurred by the lessee; and an estimate of costs to be incurred by the lessee in dismantling and removing the underlying asset, restoring the site on which it is located or restoring the underlying asset to the condition required by the terms and conditions of the lease, unless those costs are incurred to produce inventories.

Lease liability is the present value of the lease payments that are not paid. These lease payments shall be discounted using the interest rate implicit in the lease (if readily determined) otherwise should be discounted at lessee's incremental borrowing rate.

If the lease contract transfers ownership of the underlying asset, at the end of the lease term or if, the cost of the rightof-use asset reflects that the lessee will exercise a purchase option, then depreciate the right-of-use asset over the useful life of the underlying asset. Otherwise, depreciate the right-of-use asset till the end of the useful life of the right-of-use asset or the end of the lease term, whichever is earlier.

The lease term as the non-cancellable period of a lease, together with both: (a) periods covered by an option to extend the lease if the lessee is reasonably certain to exercise that option; and (b) periods covered by an option to terminate the lease if the lessee is reasonably certain not to exercise that option.

Subsequently, lessee shall measure the right-of-use asset applying a cost model.

(e) Borrowing Cost

Borrowing costs are interest and other costs that the Company incurs in connection with the borrowing of funds and is measured with reference to the effective interest rate applicable to the respective borrowing.

General and specific borrowing costs that are directly attributable to the acquisition, construction or production of a qualifying asset are capitalised during the period of time that is required to complete and prepare the asset for its intended use. Qualifying assets are assets that necessarily take a substantial period of time to get ready for their intended use. Other borrowing costs are expensed in the period in which they are incurred.

(f) Government Grants

Grants from the government are recognised at their fair value where there is reasonable assurance that the grant will be received and the Company will comply with all attached conditions.

Government grants relating to the purchase of PPE are included in non-financial liabilities as deferred income and are credited to the Statement of Profit and Loss on straight line basis over the expected lives of related assets and presented within other income.

Government grants relating to an expense item are recognised in the Statement of Profit and Loss by way of a deduction to the related expense on a systematic basis over the periods that the related costs, for which it is intended to compensate, are expensed.

(g) Financial instruments

(i) Financial Assets

Initial Recognition and Measurement

All financial assets are recognised initially at fair value plus, in the case of financial assets not recorded at fair value through profit or loss, transaction costs that are attributable to the acquisition of the financial asset.

Subsequent Measurement

The Company classifies financial assets as subsequently measured at amortised cost, fair value through other comprehensive income (FVTOCI) or fair value through profit or loss (FVTPL) on the basis of its business model for managing the financial assets and the contractual cash flow characteristics of the financial asset, as per Ind AS 109.

a. Subsequent Measurement - Equity Instruments

All equity investments other than investments in subsidiaries, joint ventures and associates are measured at fair value. Equity investments which are held for trading are classified as FVTPL. For all other equity investments, the Company decides to classify the same either at FVTOCI or FVTPL. The Company makes such election on an instrument by instrument basis. The classification is made on initial recognition and is irrevocable.

Investment in equity instruments of subsidiaries, joint ventures and associates are measured at cost.

b. Subsequent Measurement - Debt Instruments

A financial asset being debt instrument that meets the following 2 conditions is measured at amortised cost (net off any write down for impairment) unless the asset is designated at fair value through profit or loss under the fair value option.

Business Model Test: the objective of the Company's model is to hold the financial asset to collect the contractual cash flows (rather than to sell the instrument prior to its contractual maturity to realise its fair value changes).

Cash Flow Characteristics Test: The contractual terms of the financial asset give rise on specified dates to cash flows that are solely payment of principal and interest on the principal amount outstanding.

A financial asset that meets the following 2 conditions is measured at fair value through other comprehensive income unless the asset is designated at fair value through profit or loss under the fair value option. Business Model Test: the financial asset is held within a business model whose objective is achieved both by collecting contractual cash flows and selling the financial assets.

Cash Flow Characteristics Test: The contractual terms of the financial asset give rise on specified dates to cash flows that are solely payment of principal and interest on the principal amount outstanding.

Even if an instrument meets the two requirements to be measured at amortised cost or fair value through other comprehensive income, a financial asset is measured at fair value through profit or loss if doing so eliminates or significantly reduces a measurement or recognition inconsistency (sometimes referred to as an 'accounting mismatch') that would otherwise arise from measuring assets or liabilities or recognising the gains or losses on them on different basis.

All other debt instruments are measured at fair value through profit or loss.

Derecognition of Financial Assets

The Company de-recognises a financial asset only when the contractual rights to the cash flows from the asset expire, or it transfers the financial asset and substantially all risks and rewards of ownership of the asset, to another entity.

Impairment of Financial Assets

Loss allowance for expected credit losses is recognised for financial assets measured at amortised cost and FVTOCI. For financial assets other than trade receivables, whose credit risk has not significantly increased since initial recognition, loss allowance equal to twelve months expected credit losses is recognised. Loss allowance equal to the lifetime expected credit losses is recognised if the credit risk on the financial instruments has significantly increased since initial recognition. The Company follows 'simplified approach' for recognition of impairment loss allowance on trade receivables, considering historical trend, industry practices and the business environment in which the Company operates or any other appropriate basis.

The impairment losses and reversals are recognised in Statement of Profit and Loss.

(ii) Equity and Financial Liabilities

Debt and equity instruments issued by an entity are classified as either financial liabilities or as equity in accordance with the substance of the contractual arrangements and the definitions of a financial liability and an equity instrument.

a. Equity Instruments

An equity instrument is any contract that evidences a residual interest in the assets of an entity after deducting all of its liabilities. Equity instruments issued by the Company are recognised at the proceeds received, net of direct issue costs.

b. Financial Liabilities

Initial Recognition and Measurement

Financial liabilities are initially recognised at fair value plus any transaction costs that are attributable to the acquisition of the financial liabilities, except for the financial liabilities at FVTPL which are initially measured at fair value.

Subsequent Measurement

The financial liabilities are classified for subsequent measurement either at amortised cost or at fair value through Profit and Loss (FVTPL). Amortised cost for financial liabilities represents amount at which financial liability is measured at initial recognition minus the principal repayments, plus or minus the cumulative amortisation using the effective interest method of any difference between that initial amount and the maturity amount.

Derecognition of Financial Liabilities

A financial liability is removed from the Balance Sheet when the obligation is discharged, or is cancelled, or expires. When an existing financial liability is replaced by another from the same lender on substantially different terms, or the terms of an existing liability are substantially modified, such an exchange or modification is treated as the derecognition of the original liability and the recognition of a new liability. The difference in the respective carrying amounts is recognised in the Statement of Profit and Loss.

Derivative Financial Instruments

Derivative financial instruments such as forward contracts are taken by the Company to hedge its foreign currency risks, are initially recognised at fair value on the date a derivative contract is entered into and are subsequently re-measured at their fair value with changes in fair value recognised in the Statement of Profit and Loss in the period when they arise (other than in case of hedge accounting).

Offsetting of Financial Instruments

Financials assets and financial liabilities are offset and the net amount is reported in the Balance Sheet if there is a currently enforceable legal right to offset the recognised amounts and there is an intention to settle on a net basis, or to realize the assets and settle the liabilities simultaneously.

(h) Fair Value Measurement

Fair value is the price that would be received to sell an asset or paid to transfer a liability in an orderly transaction between market participants at the measurement date. The fair value measurement is based on the presumption that the transaction to sell the asset or transfer the liability takes place either:

- In the principal market for the asset or liability, or
- In the absence of a principal market, in the most advantageous market for the asset or liability.

All assets and liabilities for which fair value is measured or disclosed in the financial statements are categorised within the fair value hierarchy, described as follows, based on the lowest level input that is significant to the fair value measurement as a whole:

- Level 1 Quoted prices in active markets for identical assets or liabilities
- Level 2 Inputs other than quoted prices included in Level 1 that are observable for the asset or liability, either directly (i.e. as prices) or indirectly (i.e. derived from prices)
- Level 3 Inputs for the asset or liability that are not based on observable market data.

(i) Inventories

Inventories are stated at the lower of cost and net realisable value. Costs comprise direct materials and, where applicable, direct labour costs and those overheads that have been incurred in bringing the inventories to their present location and condition. Net realisable value represents the estimated selling price for inventories less all estimated costs of completion and costs necessary to make the sale. The cost formula used for determination of cost is 'Weighted Average Cost'.

Machinery spares, stand-by equipment and servicing equipment are recognised as inventory when the useful life is less than one year and the same are charged to the Statement of Profit and Loss as and when issued for consumption.

(j) Income Tax

The income tax expense or credit for the period is the tax payable on the current period's taxable income based on the applicable income tax rate adjusted by changes in deferred tax assets and liabilities attributable to temporary differences and to unused tax losses.

The Company's liability for current tax is calculated using the Indian tax rates and laws that have been enacted by the reporting date. The Company periodically evaluates positions taken in the tax returns with respect to situations in which applicable tax regulations are subject to interpretations and provisions where appropriate.

Deferred income tax is provided in full, using the liability method on temporary differences arising between the tax bases of assets and liabilities and their carrying amount in the financial statements. Deferred income tax is determined using tax rates (and laws) that have been enacted or substantively enacted by the end of the reporting period and are expected to apply when the related deferred income tax assets is realised or the deferred income tax liability is settled.

Deferred tax assets are recognised for all deductible temporary differences and unused tax losses, only if, it is probable that future taxable amounts will be available to utilise those temporary differences and losses.

Deferred tax assets and liabilities are offset when there is a legally enforceable right to offset current tax assets and current tax liabilities and when the deferred tax balances relate to the same taxation authority. Current tax assets and tax liabilities are offset where the Company has a legally enforceable right to offset and intends either to settle on a net basis, or to realize the asset and settle the liability simultaneously.

Current and deferred tax is recognised in the Statement of Profit and Loss, except to the extent that it relates to items recognised in other comprehensive income or directly in equity. In this case, the tax is also recognised in other comprehensive income or directly in equity, respectively.

Minimum Alternate Tax (MAT) credit is recognised as deferred tax asset only when and to the extent there is convincing evidence that the Company will pay normal income tax during the specified period. Such asset is reviewed at each Balance Sheet date and the carrying amount of the MAT credit asset is written down to the extent there is no longer a convincing evidence to the effect that the Company will pay normal income tax during the specified period.

(k) Provisions and Contingencies

Provisions

A provision is recognised when the Company has a present obligation (legal or constructive) as a result of past event, it is probable that an outflow of resources embodying economic benefits will be required to settle the obligation and a reliable estimate can be made of the amount of the obligation. These estimates are reviewed at each reporting date and adjusted to reflect the current best estimates.

If the effect of the time value of money is material, provisions are discounted using a current pre-tax rate that reflects, when appropriate, the risks specific to the liability. When discounting is used, the increase in the provision due to the passage of time is recognised as a finance cost.

Contingent Liabilities and Contingent Assets

A contingent liability is a possible obligation that arises from past events whose existence will be confirmed by the occurrence or non-occurrence of one or more uncertain future events beyond the control of the Company or a present obligation that is not recognised because it is not probable that an outflow of resources will be required to settle the obligation. A contingent liability also arises in extremely rare cases, where there is a liability that cannot be recognised because it cannot be measured reliably. The Company does not recognize a contingent liability but discloses its existence in the financial statements unless the probability of outflow of resources is remote.

Contingent assets are not recognised in the financial statements. If the inflow of economic benefits is probable, then it is disclosed in the financial statements.

Provisions, contingent liabilities, contingent assets and commitments are reviewed at each

Balance Sheet date.

(I) Employee Benefits

(i) Short-term Obligations

Liabilities for wages and salaries, including non-monetary benefits that are expected to be settled wholly within 12 months after the end of the period in which the employees render the related service are recognised in respect of employees' services up to the end of the reporting period and are measured at the amounts expected to be paid when the liabilities are settled.

(ii) Post-employment Obligations

The Company operates the following post-employment schemes:

- (a) Defined benefit plan (Gratuity), and
- (b) Defined contribution plans such as superannuation scheme, provident fund.

Defined Benefit Plan

The liability or asset recognised in the Balance Sheet in respect of defined benefit gratuity plan is the present value of the defined benefit obligation at the end of the reporting period. The defined benefit obligation is calculated annually on the basis of actuarial valuation using the Projected Unit Credit method.

The present value of the defined benefit obligation is determined by discounting the estimated future cash outflows by reference to market yields at the end of the reporting period on government bonds that have terms approximating to the terms of the related obligation.

The interest cost is calculated by applying the discount rate to the balance of the defined benefit obligation. This cost is included in employee benefits expense in the Statement of Profit and Loss.

Re-measurement gains and losses arising from experience adjustments and changes in actuarial assumptions are recognised in the period in which they occur, directly in other comprehensive income.

Defined Contribution Plans

Defined Contribution Plans such as superannuation scheme, provident fund and ESIC are charged to the Statement of Profit and Loss as an expense, when an employee renders the related services.

(iii) Other Long-term Employee Benefits

The liabilities for compensated absences that are not expected to be settled wholly within 12 months are measured as the present value of expected future payments to be made in respect of services provided by employees up to the end of the reporting period using the Projected Unit Credit method. Re-measurements as a result of experience adjustments and changes in actuarial assumptions are recognised in the Statement of Profit and Loss.

The obligations are presented as current liabilities in the Balance Sheet if the entity does not have any unconditional right to defer settlement for at least 12 months after the end of the reporting period, regardless of when the actual settlement is expected to occur.

(m) Segment Reporting

Operating segments are reported in a manner consistent with the internal reporting provided to the Chief Operating Decision Maker (CODM). The CODM monitors the operating results of its business segments separately for the purpose of making decision about the resources allocation and performance assessment. The operating segments have been identified on the basis of the nature of products/ services.

The Board of Directors of the Company has appointed the Chief Executive Officer & amp; Additional Director as the Chief Operating Decision Maker (CODM) who is assessing the financial performance and position of the Company, and makes strategic decisions.

(n) Cash and Cash Equivalents

For the purpose of presentation in the Statement of Cash Flows as well as the Balance Sheet, cash and cash equivalents include cash on hand, demand deposits with banks, other short-term highly liquid investments with original maturities of three months or less that are readily convertible to known amounts of cash and which are subject to an insignificant risk of changes in value.

(o) Earnings per Share (EPS)

Basic earnings per share are computed by dividing the profit / (loss) after tax by the weighted average number of equity shares outstanding during the year. The weighted average number of equity shares outstanding during the year is adjusted for the events for bonus issue, bonus element in a rights issue to existing shareholders, share split and reverse share split (consolidation of shares).

Diluted earnings per share is computed by dividing the profit / (loss) after tax as adjusted for dividend, interest and other charges to expense or income (net off any attributable taxes) relating to the dilutive potential equity shares, by the weighted average number of equity shares considered for deriving basic earnings per share and the weighted average number of equity shares which could have been issued on conversion of all dilutive potential equity shares.

(p) Non-current Assets Held for Sale

The Company classifies non-current assets as held sale if their carrying amounts will be recovered principally through a sale rather than through continuing use. Such non-current assets classified as held for sale are measured at the lower of their carrying amount and fair value less costs to sell. Any expected loss is recognised immediately in the Statement of Profit and Loss.

The criteria for held for sale classification are regarded as met only when the sale is highly probable i.e. an active program to locate a buyer to complete the plan has been initiated and the asset is available for immediate sale in its present condition and the assets must have been actively marketed for sale at a price that is reasonable in relation to its current fair value. Actions required to complete the sale should indicate that it is unlikely that significant changes to that plan to sale these assets will be made. Management must be committed to the sale, which should be expected to qualify for recognition as a completed sale within one year from the date of classification.

PPE and intangible assets once classified as held for sale are not depreciated or amortised. Assets and liabilities classified as held for sale are presented separately as current items in the Balance Sheet.

(q) Dividend Distribution to Equity Shareholders

Dividend distributed to Equity shareholders is recognised as distribution to owners of capital in the Statement of Changes in Equity, in the period in which it is paid. Dividend proposed by the Board of Directors, subject to the approval of shareholders, is disclosed in the notes to financial statements.

(r) Foreign Currency Transactions

Transactions in foreign currencies are recognised at the prevailing exchange rates on the transaction dates. Realised gains and losses on settlement of foreign currency transactions are recognised in the Statement of Profit and Loss.

Monetary foreign currency assets and liabilities at the year-end are translated at the year-end exchange rates and the resultant exchange differences are recognised in the Statement of Profit and Loss.

(s) Revenue Recognition

The Company derives revenues primarily from sale of manufactured goods. Revenue is recognised to the extent that it is probable that the economic benefits will flow to the Company and the revenue can be reliably measured, regardless of when the payment is being made. Revenue is measured at the fair value of the consideration received or receivable net of discounts, returns and rebates taking into account contractually defined terms and excluding taxes or duties collected on behalf of the government.

Sale of Products

Sales are recognised at a point in time when control of the goods is transferred to the customer, generally on delivery of the goods. The normal credit term is 0 to 180 days on delivery. In determining the transaction price for sale of goods, the company considers the effect of variable consideration, the existence of significant financial components and consideration payable to the customer (if any).

The company provides volume rebates to certain customers once the quantity of product purchased during the period exceeds a threshold limit specified in the contract. The company does not adjust consideration for the effect of a significant financial component, if it expects, at contract inception, that customer pays for those goods within one year. No revenue is recognised if there are significant uncertainties regarding recovery of the amount due, associated costs or the possible return of goods.

Duty Drawback Scheme/MEIS Scheme

Export benefits under Duty Drawback/MEIS/RODTEP Scheme is estimated and accounted in the year of export.

Interest Income

Interest income is accrued on a time proportion basis, by reference to the principal outstanding and the applicable effective interest rate.

Dividend Income

Dividend income from investments is recognised when the shareholder's rights to receive payment have been established.

Income from Services

Income from services is recognised (net of taxes as applicable) as they are rendered, based on agreement/arrangement with the concerned customers.

(t) Significant Accounting Estimates, Judgements and Assumptions:

The preparation of the Company's financial statements in conformity with Ind AS requires Management to make judgements, estimates and assumptions that affect the reported amounts of revenues, expenses, assets and liabilities and the accompanying disclosures, and the disclosure of contingent liabilities. Uncertainty about these assumptions and estimates could result in outcomes that require a material adjustment to the carrying amount of assets or liabilities affected in future periods. The estimates and associated assumptions are based on historical experience and various other factors that are believed to be reasonable under the circumstances existing when the financial statements were prepared. The estimates and underlying assumptions are reviewed on an ongoing basis. Revision to accounting estimates is recognised in the year in which the estimates are revised and in any future year affected.

In the process of applying the Company's accounting policies, Management has made the following judgements which have significant effect on the amounts recognised in the financial statements:

- i. Useful Lives of Property, Plant and Equipment: Determination of the estimated useful life of tangible assets and the assessment as to which components of the cost may be capitalised. Useful life of tangible assets is based on the life specified in Schedule II of the Act and also as per Management estimate for certain category of assets. Assumption also needs to be made, when the Company assesses, whether as asset may be capitalised and which components of the cost of the assets may be capitalised.
- **ii. Fair Value Measurement of Financial Instruments:** When the fair values of financial assets and financial liabilities recorded in the Balance Sheet cannot be measured based on quoted prices in active markets, their fair value is measured using appropriate valuation techniques. The inputs for these valuations are taken from observable sources where possible, but where this is not feasible, a degree of judgement is required in establishing fair values. Judgements include considerations of various inputs including liquidity risk, credit risk, volatility etc. Changes in assumptions/ judgements about these factors could affect the reported fair value of financial instruments.
- **iii. Measurement of Defined Benefit Plan:** The cost of the defined benefit gratuity plan and other post-employment benefits and the present value of the gratuity obligation are determined using actuarial valuations. An actuarial valuation involves making various assumptions that may differ from actual developments in the future. These include the determination of the discount rate, future salary increases and mortality rates. Due to the complexities involved in the valuation and its long term nature, a defined benefit obligation is highly sensitive to changes in these assumptions. All assumptions are reviewed at each reporting date.

- iv. Impairment of Financial Assets: Trade receivables are stated at their normal value as reduced by appropriate allowances for estimated irrecoverable amounts. Individual trade receivables are written off when Management deems them not collectable. Impairment is made on the expected credit loss model, which is the present value of the cash shortfall over the expected life of the financial assets. The impairment provisions for financial assets are based on assumption about the risk of default and expected loss rates. Judgement in making these assumptions and selecting the inputs to the impairment calculation are based on past history, existing market condition as well as forward looking estimates at the end of each reporting period.
- v. Impairment of Non-financial Assets: The Company assesses at each reporting date whether there is an indication that an asset may be impaired. If any indication exists, the Company estimates the asset's recoverable amount. The company expects to recover full amount related to government subsidies related to interest and capitalisation. Further company also expects to recover/ adjust input tax credit related to GST in future.
- vi. Contingencies: Management judgement is required for estimating the possible outflow of resources, if any, in respect of contingencies/ claim/ litigation against the Company as it is not possible to predict the outcome of pending matters with accuracy.
- vii. Net Realisable Value for Inventory Valuation: The Company assesses net realisable value considering subsequent realisation, ageing and obsolescence for the purpose of valuation of inventories lower of cost or net realisable value.

1.1 Recent Pronouncements

Ministry of Corporate Affairs ("MCA") notifies new standard or amendments to the existing standards under Companies (Indian Accounting Standards) Rules as issued from time to time. On March 31, 2023, MCA amended the Companies (Indian Accounting Standards) Rules, 2015 by issuing the Companies (Indian Accounting Standards) Amendment Rules, 2023, applicable from April 1, 2023, as below:

i. Ind AS 1 – Presentation of Financial Statements

The amendments require companies to disclose their material accounting policies rather than their significant accounting policies. Accounting policy information, together with other information, is material when it can reasonably be expected to influence decisions of primary users of general purpose financial statements. The Company does not expect this amendment to have any significant impact in its standalone Ind AS financial statements.

ii. Ind AS 12 – Income Taxes

The amendments clarify how companies account for deferred tax on transactions such as leases and decommissioning obligations. The amendments narrowed the scope of the recognition exemption in paragraphs 15 and 24 of Ind AS 12 (recognition exemption) so that it no longer applies to transactions that, on initial recognition, give rise to equal taxable and deductible temporary differences. The Company does not expect this amendment to have any significant impact in its standalone Ind AS financial statements.

iii . Ind AS 8 – Accounting Policies, Changes in Accounting Estimates and Errors

The amendments will help entities to distinguish between accounting policies and accounting estimates. The definition of a change in accounting estimates has been replaced with a definition of accounting estimates. Under the new definition, accounting estimates are "monetary amounts in financial statements that are subject to measurement uncertainty". Entities develop accounting estimates if accounting policies require items in financial statements to be measured in a way that involves measurement uncertainty. The Company does not expect this amendment to have any significant impact in its standalone Ind AS financial statements.

₹ in lakhs

		Gross Block	Block		Accum	ulated Deprecia	Accumulated Depreciation and Amortisation	ation	Net Block
Particulars	Balance as at 01.04.2022	Additions	Deletion / Adjustments	Balance as at 31.03.2023	Balance as at 01.04.2022	For the year	Deletion / Adjustments	Balance as at 31.03.2023	Balance as at 31.03.2023
Property, Plant and Equipment *									
Land - Leasehold	7,159.10	1	ı	7,159.10	595.06	96.08	I	691.14	6,467.96
Buildings	13,505.13	ı	I	13,505.13	3,206.54	548.15	I	3,754.69	9,750.44
Plant and Machinery	32,908.39	0.37	ı	32,908.76	9,001.23	1,503.40	I	10,504.63	22,404.13
Computers	49.68	7.76	I	57.44	45.19	3.18	I	48.37	9.07
Furniture & Fixture	112.77	0.06	ı	112.83	69.28	10.48	I	79.76	33.07
Office Equipment	86.09	0.64		86.73	77.43	2.81	I	80.24	6.49
Motor Vehicles	241.90	'	ı	241.90	203.81	30.08	1	233.89	8.01
Total - Property, Plant and Equipment (A)	54,063.06	8.83		54,071.89	13,198.54	2,194.18		15,392.72	38,679.17
Right of Use Assets									
Right of Use Assets	99.74	I	99.74	I	86.31	13.43	99.74	I	T
Total - Right of Use Assets (B)	99.74	'	99.74	•	86.31	13.43	99.74	•	•
Intangible Assets									
Computer Software	291.05	1	I	291.05	192.90	25.39	I	218.29	72.76
Total - Intangible Assets (C)	291.05	'		291.05	192.90	25.39		218.29	72.76
Grand Total (A+B+C)	54,453.85	8.83	99.74	54,362.94	13,477.75	2,233.00	99.74	15,611.01	38,751.93
* Charged against borrowings of the Company (Refer Note no. 15 and 20)	pany (Refer Note no	o. 15 and 20)							

2 5 ñ 5 ž

		Gross Block	Block		Accum	ulated Deprecia	Accumulated Depreciation and Amortisation	ation	Net Block
Particulars	Balance as at 01.04.2021	Additions	Deletion / Adjustments	Balance as at 31.03.2022	Balance as at 01.04.2021	For the year	Deletion / Adjustments	Balance as at 31.03.2022	Balance as at 31.03.2022
Property, Plant and Equipment *									
Land - Leasehold	7,159.10	I	I	7,159.10	498.98	96.08	1	595.06	6,564.04
Buildings	13,503.39	1.74	I	13,505.13	2,658.43	548.11	1	3,206.54	10,298.59
Plant and Machinery	32,897.44	10.95	I	32,908.39	7,469.84	1,531.39	1	9,001.23	23,907.16
Computers	45.15	4.53	I	49.68	39.79	5.40	'	45.19	4.49
Furniture & Fixture	110.43	2.34	I	112.77	59.00	10.28	1	69.28	43.49
Office Equipment	81.02	5.07	I	86.09	69.95	7.48	'	77.43	8.66
Motor Vehicles	241.90	I	I	241.90	170.22	33.59	1	203.81	38.09
Total - Property, Plant and Equipment (A)	54,038.43	24.63		54,063.06	10,966.21	2,232.33	'	13,198.54	40,864.52
Right of Use Assets									
Right of Use Assets	99.74	I	I	99.74	57.54	28.77	1	86.31	13.43
Total - Right of Use Assets (B)	99.74	•	•	99.74	57.54	28.77	•	86.31	13.43
Intangible Assets									
Computer Software	286.07	4.98	I	291.05	165.53	27.37	I	192.90	98.15
Total - Intangible Assets (C)	286.07	4.98		291.05	165.53	27.37		192.90	98.15
Grand Total (A+B+C)	54,424.24	29.61		54,453.85	11,189.28	2,288.47		13,477.75	40,976.10

* Charged against borrowings of the Company (Refer Note no. 15 and 20)

	31.03.2023 ₹ in lakhs	31.03.2022 ₹ in lakhs
Note 3 : Investments in Joint Venture Investment in Equity Instruments (Unquoted - at Cost)		
Morarjee Castiglioni (India) Private Limited	43.90	49.30
10,00,000 (Previous year 10,00,000) Equity Shares of Rs.10 each fully paid-up	43.90	49.30
Aggregate amount of quoted investments Aggregate amount of unquoted investments		-
Aggregate amount of impairment in value of investments	43.90 20.20	49.30
Note 4 : Non-current Financial Assets		
a) Investments i) Investments in Equity Instruments		
(Unguoted - At fair value through Other Comprehensive Income)		
Saraswat Bank	0.25	0.25
2,500 (Previous year 2,500) Equity Shares of ₹10 each fully paid-up ii) Investment in Government Securities	0.64	0.64
(Unquoted - at Amortised Cost)		
Aggregate amount of quoted investments		0.89
Aggregate amount of unquoted investments Aggregate amount of impairment in value of investments	0.89	0.89
b) Other Financial Assets		
Security deposits	44.24	47.36
Balances with bank in fixed deposits (includes margin money with bank) having maturity more than 12 months	-	8.21
	44.24	55.57
Note 5 : Non-current Tax Assets		
Advance Income tax and Tax Deducted at Source	<u> </u>	77.56
Note 6 : Other Non-current Assets	108.90	
Deposits with Government Authorities	51.00	51.00
Note 7 : Inventories	51.00	51.00
Raw materials	250.33	295.89
Work-in-progress Finished goods	1,664.14 1,173.89	4,081.08 1,915.87
[Includes Stock-in-transit of ₹372.87 Lakhs (Previous Year ₹565.95 Lakhs]		1,213.07
Consumable, stores, spares, etc.	163.48	351.18
	3,251.84	6,644.02

Total Inventory includes, an amounting ₹ 682.26 Lakhs (Previous Year ₹ 1,295.32 Lakhs) as of 31st March, 2023 which is valued at net realisable value based on its accounting policy for valuation at lower of cost and net realisable value and impact of the same are included in "Changes in Inventories of Finished Goods and Work-in-Progress" in Statement of Profit and Loss.

Note 8 : Trade Receivables (Unsecured, unless stated otherwise) Considered good (Secured)		225.71
5	-	
Considered good (Unsecured)	522.49	1,678.90
Trade Receivables (Credit Impaired)*	1,054.00	1,006.51
Provision for expected credit Loss*	(1,054.00)	(817.00)
	522.49	2,094.12
Trade Receivables from related parties of Rs.0.60 Lakhs (Previous Year Rs. 50.29 Lakhs) as on		
31st March, 2023 (Refer Note No. 50)*Refer Note No. 42		
5151 March, 2025 (Refer Note No. 50) Refer Note No. 42		
Note 9 : Cash and Cash Equivalents		
Cash on hand	6.88	1.05
	0.00	
Balances with bank in fixed deposits (includes margin money with bank)	-	8.13
Balances with banks in current accounts	232.48	1,664.93
	239.36	1,674.11
Note 10 : Bank Balances other than Cash and Cash Equivalents		
Balances in dividend accounts	7.67	11.96
Balances with bank in fixed deposits (includes margin money with bank)	170.54	147.12
	178.21	159.08

	31.03.2023 ₹ in lakhs	31.03.2022 ₹ in lakhs
Note 11 : Current Loans (Unsecured, considered good) (Net of ECL Provision) Earnest money deposit	0.75	1.20
Other recoverables	2.53	6.90
	3.28	8.10
Note 12 : Other Current Assets Government grants receivable:		
i) Capital subsidy	543.33	543.33
ii) Interest subsidy	1 401 00	1 401 00
-Interest subsidy Less : Provision of Doubtful Receivable (Refer Note no. 52)	1,481.82 1,481.82	1,481.82
-Interest subsidy	-	1,481.72
iii) Balances with Government Authorities *	5,073.01	4,854.12
Less : Provision of Doubtful Receivable (Refer Note no. 52) Balances with Government Authorities * (Net)	<u>1,792.06</u> <u>3,280.95</u>	4,854,12
iv) Others (Advance to vendors, Export incentives receivables etc.)	320.40	987.15
Total	4,144.68	7,866.42

* Balances with Government Authorities includes an amount of Rs.3,034 Lakhs (net of rovision of Rs.1792 lakhs) as on March 31, 2023 (Previous Year Rs. 4,362 Lakhs) towards GST input tax credit on account of higher GST on input (specifically on input services) as compared to output. Though Input GST credits are allowed to be carried indefinitely, the utilisation thereof is generally dependent on various factors including volume and value of output in future, rates of tax on output and changes in government policies.

Note 13 : Equity Share Capital Authorised:		
3,65,00,000 (Previous year 3,65,00,000) Equity Shares of ₹ 7/- each	2,555.00 2,555.00	2,555.00 2,555.00
Issued, Subscribed and Paid- up:		
3,63,32,349 (Previous year 3,63,32,349) Equity Shares of Rs. 7/- each fully paid-up	2,543.26	2,543.26
	2,543.26	2,543.26
A) The reconciliation of the number and value of equity shares		
	No. of Shares	₹ in lakhs
Balance as at 31st March, 2022	3,63,32,349	2,543.26
Movement during the year		
Balance as at 31st March, 2023	3,63,32,349	2,543.26
B) Shareholders holding more than 5% of equity shares of the Company Ashok Piramal Group Textile Trust through its trustee, Ms. Urvi A. Piramal		
Number of Shares	2,15,90,112	2,15,90,112
% of holding	59.42	59.42

C) Terms / rights attached to Equity Shares

Each equity share of Company has a par value of Rs. 7/- (Previous Year Rs. 7/-). Each holder of equity share is entitled to one vote per share. All shares rank pari passu with regard to dividend and repayment of capital. In the event of liquidation, the equity shareholders are eligible to receive the remaining assets of the Company after distribution of all preferential amounts, in proportion to their shareholding. **D) Details of the Promotors / Promotors group as at 31st March, 2023** *

As at 31.03.2023 No of Ordinary % Shares Ms. Urvi A. Piramal 0.14 (49,566 (49,566) (0.14)Mr. Harshvardhan A.Piramal 16,522 0.05 (16, 522)(0.05)Mr. Rajiv A.Piramal 0.05 16,522 (0.05) (16,522) Mr. Nandan A. Piramal 16,522 0.05 (16, 522)(0.05)Ms. Kalpana Singhania 5.419 0.01 (5,419)(0.01) Ashok Piramal Group Textiles Trust through its trustee, Ms. Urvi A.Piramal 2,15,90,112 59.42 (2,15,90,112) (59.42 Total 2,16,94,663 59.72 (2,16,94,663) (59.72)

Note :

*There is no change in the shareholding during the year ended 31st March, 2023 and previous year ended 31st March, 2022.

Figures in bracket are for previous year as at 31st March, 2022.

	31.03.2023	31.03.2022
	₹ in lakhs	₹ in lakhs
Note 14 : Other Equity		
a General Reserve		
Opening balance	5,627.91	5,627.91
Movement during the year		
Closing balance (a)	5,627.91	5,627.91
b) Retained Earnings		
Opening balance	(17,503.81)	(8,677.63)
(Loss) for the year	(18,527.41)	(8,813.96)
Other Comprehensive Income for the year	25.83	(12.22)
(Remeasurement of defined benefit obligation - Net of tax)		
Closing balance (b)	(36,005.39)	(17,503.81)
Total (a+ b)	(30,377.48)	(11,875.90)

Nature and Purpose of Reserve:

a) General Reserve

General Reserve has been created on account of the Schemes of Amalgamation, Demerger and Capital Restructuring carried out in the past and transfer of net profit before declaring dividend, pursuant to the earlier provisions of the Companies Act, 1956. Such transfer of net profit to general reserve is not required under the Companies Act, 2013.

b) Retained Earnings

Retained earnings are the profits that the Company has earned/Losses incurred till date, less any transfers to general reserve, dividends or other distributions paid to shareholders.

Note 15: Non-current Financial Liabilities - Borrowings

				(₹ in lakhs)
Particulars	Non-ci	Non-current		ent
			(Refer Not	e No. 20)
	As at	As at	As at	As at
	31.03.2023	31.03.2022	31.03.2023	31.03.2022
Secured				
Term loan from Banks (Refer sub-note no. A)	0.00	8,080.33	15,900.60	7,841.82
Term loan from Others (Refer sub-note no. B)		-	2,831.45	2,857.21
	0.00	8,080.33	18,732.05	10,699.03
Unsecured				
Term loan from Others (Refer sub-note no. C)	5,998.96	7,498.70	2,999.48	1,499.74
	5,998.96	7,498.70	2,999.48	1,499.74
Preference Share Capital (Refer sub-note no. D)	-		2,500.00	2,500.00
	-		2,500.00	2,500.00
	5,998.96	15,579.03	24,231.53	14,698.77

Sub-notes to Note no. 15 : Non-current Financial Liabilities - Borrowings

			(₹ in lakhs)
Sr.	Particulars	As at	As at
No.		31.03.2023	31.03.2022
Α.	Term Loan from Banks (Secured)		
a)	Term Loan 1	12,935.36	12,956.91
	Nature of Security:		
	1st pari passu charge on all Property, Plant and Equipment of the Company, both present and		
	future and 2nd pari passu charge on all current assets of the Company, both present and future.		
	Terms of Repayment as per schedule:		
	Repayable in 10 quarterly instalments as at 31st March, 2023		
	Repayable in 14 quarterly instalments as at 31st March, 2022		
	The Company defaulted on repayment of loan Instalment aggregating ₹ 12,935.36 Lakhs		
	(₹2425.27 Lakhs Previous Year)		
b)	Term Loan 2	1.011.53	1.011.53
,	Funded Interest Term Loan	.,	.,
	1st pari passu charge on all Property, Plant and Equipment of the Company, both present and		
	future and 2nd pari passu charge on all current assets of the Company, both present and future.		
	rate and the part passe charge of an earlene assets of the company, both present and rate		

			(₹ in lakhs)
Sr. No.	Particulars	As at 31.03.2023	As at 31.03.2022
	Terms of Repayment as per schedule: The Company defaulted on repayment of Funded Interest Term Loan aggregating Rs. 1,011.53 Lakhs (₹1,011.53 Lakhs Previous Year) [The company has availed morotorium for Interest for the period April 2020 to August, 2020.]]		
c)	Term Loan 3 Nature of Security: 2nd pari passu charge on all Property, Plant and Equipment and current assets of the Company, both present and future. Terms of Repayment as per schedule: Repayable in: - 4 Monthly instalments as at 31st March, 2023	1,953.71	1,953.71
В.	-8 Monthly instalments as at 31st March, 2022 The Company defaulted on repayment of Ioan Instalment aggregating ₹1,953.71 Lakhs (₹1953.71 Lakhs Previous Year) Current Maturities of above Ioans Subtotal [Term Loan from Banks (Secured)] Term Loan from Others (Secured)	(15,900.60)	<u>(7,841.82)</u> <u>8,080.33</u>
	Term Loan 1 Nature of Security: 1st pari passu charge on all Property, Plant and Equipment of the Company, both present and future and 2nd pari passu charge on all current assets of the Company, both present and future. Terms of Repayment as per schedule: Repayable in 10 quarterly instalments as at 31st March, 2023	2,688.49	2,714.25
	Repayable in 14 quarterly instalments as at 31st March, 2022 The Company defaulted on repayment of Ioan Instalment aggregating ₹2,688.49 Lakhs (₹2714.25 Lakhs Previous Year) Term Loan 2 Funded Interest Term Loan 1st pari passu charge on all fixed assets of the Company, both present and future and 2nd pari passu charge on all current assets of the Company, both present and future. Terms of Repayment as per schedule: Repayable in 6 monthly instalments as at 31st March, 2022 effective from May 2025 The company has availed morotorium for Installment/Interest for the period April 2020 to	142.96	142.96
	August, 2020. Current Maturities of above loan Subtotal [Term Loan from Others (Secured)]	(2,831.45) 	(2,857.21)
C.	Term Loan from Others (Unsecured) Term Loan Terms of Repayment as per schedule: Repayable in:	8,998.44	8,998.44
D.	- 24 Quarterly instalments as at 31st March, 2023 effective from 30th June,2022 - ₹8,998.44 Lakhs - 24 Quarterly instalments as at 31st March, 2022 effective from 30th June,2022- ₹8,398.67 Lakhs Current Maturities of above Ioan Subtotal [Term Loan from Others (Unsecured)] Details of Preference Shares	(2,999.48) 5,998.96	(1,499.74) 7,498.70
2.	Authorised : 35,00,000 (Previous year 35,00,000) Redeemable Cumulative Non-convertible Preference Shares of ₹ 100/- each	3,500.00	3,500.00
	Issued, Subscribed and Paid- up: 10,00,000 (Previous year 10,00,000)	<u> </u>	3,500.00
	5% Redeemable Cumulative Non-convertible Preference Shares of ₹100/- each 15,00,000 (Previous year 15,00,000)	1,500.00	1,500.00
	9% Redeemable Cumulative Non-convertible Preference Shares of ₹100/- each Current Maturities of above Ioan	(2,500.00)	(2,500.00)

			(₹ in lakhs)
Sr.	Particulars	As at	As at
No.		31.03.2023	31.03.2022
i)	The reconciliation of the number and value of preference shares	No. of Shares	₹. in lakhs
a)	5% Preference Shares		
	Balance as at 31st March, 2022	10,00,000	1,000.00
	Movement during the year	-	-
	Balance as at 31st March, 2023	10,00,000	1,000.00
b)	9% Preference Shares		
	Balance as at 31st March, 2022	15,00,000	1,500.00
	Movement during the year	-	-
	Balance as at 31st March, 2023	15,00,000	1,500.00
ii)	Shareholders holding more than 5% of Preference Shares of the Company		
	a) Ashok Piramal Group Textiles Trust through its trustee, Ms. Urvi A. Piramal		
	Number of Shares	10,00,000	10,00,000
	% of holding	40.00	40.00
	b) Miranda Tools Private Limited		
	Number of Shares	13,95,000	13,95,000
	% of holding	55.80	55.80
iii)	Terms / rights attached to Preference Shares		

5% Redeemable Cumulative Non-convertible Preference Shares of ₹100/- each, were redeemable anytime between 15th November, 2014 and 15th November, 2019 at the option of the Company. However, the Company could not redeemed these preference shares. The Company has approached NCLT under Section 55 of the Companies Act, 2013, for re-issuance of the said preference shares for a further period of 20 years. The approval from preference share holders have already been taken, however, approval from NCLT is awaited.

9% Redeemable Cumulative Non-convertible Preference Shares of ₹100/- each, are redeemable anytime between 4th June, 2017 and 3rd December, 2020 after period of 18 months from the date of its renewal i.e. 3rd December, 2015, at the option of the Trust. However, based on the confirmation received from the trust, the trust will not exercise their redemption rights before maturity date i.e 3rd December, 2020. As per Section 55 of the Companies Act, 2013 the Company has an option to further extend the date of redemption of the said Preference Shares (maximum tenure of 20 years). Accordingly Board has decided to extend the redemption for a further period of 2 (Two) years from December 3, 2020 to December 3, 2022. The holders of Preference Shares shall not have any right to vote in any manner before the Company at any meeting, except on resolutions placed before the Company at any meeting, which directly affects their rights.

The effective interest rate on the above borrowings (excluding preference shares) is in the range from 10.45 % to 13.50 % per annum..

		(₹ in lakhs)
Particulars	As at	As at
	31.03.2022	31.03.2021
Note 16 : Non-current Provisions		
Employees benefits (Refer Note no. 33)	551.22	571.79
	551.22	571.79
Note 17 : Deferred Tax Liability/(Assets) (Net)		
Tax due to difference between written down value of fixed assets as per books of accounts and	6,139.92	6,139.92
Income Tax Act, 1961		
Deferred tax assets (Including MAT Credit)	(9,181.34)	(9,181.34)
-	(3,041.42)	(3,041.42)
Refer Note no. 34 for components of and movement in deferred tax.		
Note 18 : Other Non-current Liabilities		
Deferred income (Government grant)	1,506.90	1,597.59
	1,506.90	1,597.59
Note 19 : Current Financial Liabilities - Borrowings		
(Repayable on demand)		
Secured		

		(₹ in lakhs)		
Particulars	As at	As at		
	31.03.2022	31.03.2021		
Cash credit / packing credit from banks*	20,001.60	20,953.66		
Unsecured				
Body Corporate	350.00	350.00		
Short-term working capital loan from bank**	636.01	939.95		
Loan from Director	295.00	-		
Current Maturities of Long Term Loan (including recalled term loan)	24,231.53	14,698.78		
	45,514.14	36,942.39		
*Secured by way of hypothecation of / 1st pari passu charge on Current Assets of the Company viz.				
raw materials, stock-in-process, finished goods, consumables, store and spares, book debts, both				
present and future and secured by 2nd pari passu charge on the Company's tangible fixed assets, both present and future.				
**The Company has defaulted on repayment of Instalments aggregating ₹ 636.01 Lakhs during the year. (Rs.939.95 Lakhs in Previous year)				
The effective interest rate on the above loans is in the range from 11.75 % to 14.55% per annum.				
Note 20 : Lease Liabilities				
Lease Liability	_	19.93		
		19.93		
Note 21 : Trade Payables				
Total Outstanding dues of Micro Enterprises and Small Enterprises (Refer Note no.38)	1,496.35	1,192.98		
Total Outstanding dues of creditors other than Micro Enterprises and Small Enterprises	6,532.57	6,486.16		
	8,028.92	7,679.14		
"Trade Payable includes dues to related parties of ₹ 354.86 Lakhs as on 31st March, 2023 (Previous				
Year ₹ 361.29 Lakhs) (Refer Note no.50)				
Note 22 : Other Current Financial Liabilities				
Trade deposits	53.06	61.37		
Interest accrued on borrowings*	15,824.20	9,025.39		
Unclaimed dividend	7.67	11.96		
	15,884.93	9,098.72		
* Interest accrued on borrowings includes Interest default for Axis Bank Limited aggregating Rs. 4,548.9	3 Lakhs (Previous			
Lakhs): Indian Bank Limited aggregating Rs. 5.518.12 Lakhs (Previous year Rs. 2.749.90 Lakhs): Tata Capital Financial Services Limited				

Lakhs); Indian Bank Limited aggregating Rs. 5,518.12 Lakhs (Previous year Rs. 2,749.90 Lakhs); Tata Capital Financial Services Limited aggregating Rs. 894.76 Lakhs (Previous year Rs. 525.47 Lakhs); Kotak Mahindra Bank Limited aggregating Rs. 1,327.97 Lakhs (Previous year Rs. 742.84 Lakhs); Federal Bank Limited aggregating Rs. 673.97 Lakhs (Previous year Rs. 382.86 Lakhs); Saraswat Co-operative Bank Limited aggregating Rs. 499.12 Lakhs (Previous year Rs. 279.08 Lakhs); IDBI Bank Limited aggregating Rs. 652.71 Lakhs (Previous year Rs. 338.13 Lakhs); ICICI Bank Limited aggregating Rs. 384.64 Lakhs (Previous year Rs. 259.21 Lakhs); and Mayra Mall Management Company Private Limited aggregating Rs. 81.87 Lakhs (Previous year Rs. 81.87 Lakhs).

Note 23 : Other Current Liabilities		
Advances from customers	166.52	209.24
Deferred income (Government grant)	90.69	90.69
Statutory liabilities	277.83	193.09
Others	170.46	19.57
	705.50	512.59
Note 24 : Current Provisions		
Employees benefits (Refer Note no. 33)	25.79	29.15
	25.79	29.15

Note 25: Revenue from Operations Revenue from sale of products1999174 26.3 20.686.9527.3 20.686.95Note 26: Other Income Amortisation of Government grant Interest income Forex Gain90.69 92.7877.3Note 26: Other Income Amortisation of Government grant Interest income Porex Gain90.69 92.7877.3Note 27: Cost of Materials Consumed Opening stock (Raw materials) Purchases129.5511.Note 28: Changes in Inventories of Finished Goods, Stock-in-Trade and Work-in-Progress Inshed goods1.915873.Note 28: Changes in Inventories of Finished Goods, Stock-in-Trade and Work-in-Progress Inshed goods1.915873.Obsing Stock Finished Goods, Stock-in-Trade and Work-in-Progress Inshed goods1.915873.Changes in Inventories of Finished Goods, Stock-in-Trade and Work-in-Progress Prosessing darges1.915873.Changes in Inventories of Finished Goods, Stock-in-Trade and Work-in-Progress3.188929.Changes in Inventories of Finished Goods, Stock-in-Trade and Work-in-Progress3.188929.Charles in Amadacturing Expenses3.380.041.9.Porcessing darges3.3176.9. <t< th=""><th>Particulars</th><th>Year ended</th><th>(Rs. in lakhs) Year ended</th></t<>	Particulars	Year ended	(Rs. in lakhs) Year ended
Revenue from sale of products 19991.74 26.3 Other operating income 20.686.69 27.2 Note 26: Other Income 97.8 Amortisation of Government grant 97.8 Interest income 97.8 Rent 20.988 Dividend Received 20.585.9 Note 27: Cost of Materials Consumed 29.88 Opening stock (Raw materials) 29.55.9 Note 28: Changes in Inventories of Finished Goods, Stock-in-Trade and Work-in-Progress 8.63451 Opening stock (Raw materials) 29.58.9 Vork-in-progress 4.081.08 Finished goods 1.915.87 Closing stock 2.283.03 Work-in-progress 1.664.14 Finished goods 1.173.89 Changes in Inventories of Finished Goods, Stock-in-Trade and Work-in-Progress 3.18.922 Changes in Inventories of Finished Goods, Stock-in-Trade and Work-in-Progress 3.18.92 Changes in Inventories of Finished Goods, Stock-in-Trade and Work-in-Progress 3.18.92 Changes in Inventories of Finished Goods, Stock-in-Trade and Work-in-Progress 3.28.21 Changes in Inventories of Finished Goods, Stock-in-Trade and Work-in-Progress 3.18.92 Changes in Inventories of Finished Goods, Stock-in-Trade and Work-in-Progress 3.18.92 Changes in Inventories of Finished Goods,	Particulars		31.03.2022
Revenue from sale of products 19991.74 26.3 Other operating income 20.686.69 27.2 Note 26 : Other Income 90.69 27.2 Amortisation of Government grant 97.8 97.8 Interest income 97.8 97.8 Rent 20.988.5 11. Dividend Received 129.55 1 Opening stock (Raw materials) 29.5.89 1 Opening stock (Raw materials) 29.35.89 1 Opening stock (Raw materials) 29.35.85 11. Opening stock (Raw materials) 29.35.85 16.64.14 4.0 Finished goods 1.915.87 2.28.83.95 1.6 Closing stock 1.664.14 4.0 4.0 Printing grass 1.664.14 4.0 4.0 Finished Goods 1.17.8.3 1.5 2.28.8.3 Changes in Inventories of Finished Goods, Stock-in-Trade and Work-in-Progress 3.16.9.2 2.28.8.9.5 Changes in Inventories of Finished Goods, Stock-in-Trade and Work-in-Progress 3.16.9.2 2.28.8.9.5 Chore 2	Note 25 · Revenue from Operations		
Other operating income 20495 52 Note 26: Other Income 90.60 Amortisation of Government grant 90.60 Interest income 9.78 Forex Gain 29.08 Rent 29.58 Dividend Received		19,991,74	26,317.85
Note 26 : Other Income9069Interest income9069Porex Gain2908Rent2908Port Mathematic Science2908Rent129:55Dividend Received129:55Opening stock (Raw materials)295.89Closing stock (Raw materials)250.33Opening stock8.858.95Utots 27 : Cost of Materials Consumed250.33Opening Stock8.634.51Work-in-progress4.081.08Finished Goods, Stock-in-Trade and Work-in-ProgressFinished goods1.151.87Closing Stock5.996.95Work-in-progress1.664.14Vork 29 : Manufacturing Expenses3.158.92Note 29 : Manufacturing Expenses3.158.92Note 29 : Manufacturing Expenses3.158.92Note 29 : Manufacturing Expenses2.079.93Stores and Sparses523.17Changes in Inventories of Finished Goods, Stock-in-Trade and Work-in-Progress1.166.194.066.194.066.19Changes in Inventories of Finished Stock-in-Trade and Work-in-Progress3.158.92Note 29 : Manufacturing Expenses523.17Stores and Sparses523.17Core 30 : Employce Benefits Expense3.380.04Construction to Provident and other funds (Refer Note no. 33)245.45Staff welfare expenses50.21Torelling expenses50.21Contribution to Provident and other funds (Refer Note no. 33)245.45Staff welfare expenses50.21Torelling repenses50.21 <tr< td=""><td></td><td></td><td>915.34</td></tr<>			915.34
Amortisation of Government grant Interest income Park Gain Rent Dividend Received Note 27 : Cost of Materials Consumed Opening stock (Raw materials) Note 23 : Changes in Inventories of Finished Goods, Stock-in-Trade and Work-in-Progress Closing stock (Raw materials) Note 23 : Changes in Inventories of Finished Goods, Stock-in-Trade and Work-in-Progress Closing stock Vork-in-progress Finished goods Closing Stock Vork-in-progress Closing Stock Vork-in-progress Stores and spares Stores and spares Store and		20,686.69	27,233.19
Interest income 978 Prever Gain 2008 Pent 1 Dividend Received 2 Dividend Received 2 Develop stock (Raw materials) 2055 1 Rote 27 : Cost of Materials Consumed 2558 9 Develop stock (Raw materials) 2558 9 Thote 28 : Changes in Inventories of Finished Goods, Stock-in-Trade and Work-in-Progress 4,081.08 2,26 Finished goods 1,215,87 3,3 Closing Stock 25596,56 Closing Stock 2559,57,57 Closing Stock 252,97 Processing charges 2,1,762,13 Stores and spares 252,17 Stores and spares 252,17 Store and spares 252			
Forex Gain Rent Dividend Received Dividend Divi	5		90.69
Nent			26.64
Dividend Received 12955 1 Note 27 : Cost of Materials Consumed 295.89 1 Opening stock (Raw materials) 205.89 1 Purchases 8,588.95 11,6 250.33 2 Note 28 : Changes in Inventories of Finished Goods, Stock-in-Trade and Work-in-Progress 40,081.08 2,0 Finished goods 1915.87 3,3 Closing Stock 40,081.08 2,0 Work-in-progress 7 Finished goods 1915.87 3,3 Closing Stock 11,73.89 10,58 Closing Stock 29: Manufacturing Expenses 20,59 Note 29: Manufacturing Expenses 20,58 Note 20: Manufacturing Expenses 20,58 Note 20: Manufacturing Expenses 20,58 Note 20: Manufacturing Expenses 20,58 Note 20: Manufacturing Expenses 20,58 Note 30: Employee Benefits Expense 20,58 Startes, wages and bonus 20,59 Startes, wages and water charges 20,50 Startes, wages and bonus 20,50 Startes wages and bonus 20,50 Contribution to Provident and other funds (Refer Note no. 33) 2454.54 11,52 Staff welfare expenses 20,20 Note 31: Administrative, Selling and Other Expenses 20,21 Freight outward 22,60 Even staff welfare expenses 20,21 Freight outward 22,60 Even staff welfare expenses 20,21 Freight outward 22,60 Divercions water charges 20,21 Even staff welfare expenses 20,21 Freight outward 22,60 Even staff welfare expenses 20,21 Freight outward 24,65 Even expenses 20,21 Freight outward 24,65 Even expenses 20,21 Freight outward 24,65 Even expenses 20,21 Freight outburd debts (Neter Note no. 37) 22,55 Even expenses 20,21 Freight outburd debts (Neter Note no. 37) 22,55 Even expenses 20,21 Freight outburd debts (Neter Note no. 37) 22,55 Even expenses 20,22 Even expenses 20,		29.00	0.20
Note 27 : Cost of Materials Consumed255.89Durcing stock (Raw materials)255.89Note 28 : Changes in Inventories of Finished Goods, Stock-in-Trade and Work-in-Progress8,634.51Finished goods1,915.87Work-in-progress4,081.08Zinsing stock2,996.95Closing Stock1,915.87Work-in-progress1,664.14York-in-progress1,664.14York-in-progress1,664.14York-in-progress1,664.14York-in-progress1,664.14York-in-progress1,664.14York-in-progress1,664.14York-in-progress1,664.14York-in-progress1,723.93Power and fuel4,166.19Processing charges2,07.99Yore and chemicals1,765.13Yore and chemicals1,765.13Yore and charges221.14Yore and charges221.14Yore and spares221.14Yore and spares221.14Yore and charges221.14Yore 30: Employee Benefits Expense3300.04Starles, xazes and shares3330.04Starler wages and borus3330.04Contribution to Provident and other funds (Refer Note no. 33)245.45Yore 31: Administrative, Selling and Other Expenses3330.04Freight outward2330.04Legal and professional expenses330.04Yoreigh coultrud (Meter Note no. 37)233.2Provision for duptuful dottor (Refer Note no. 37)233.2Provision for duptuful dottor (Refer Note no. 3			0.05
Opening stock (Raw materials)295.8911.6Purchases8,588.9511.6Closing stock (Raw materials)2,503.311.5Note 28: Changes in Inventories of Finished Goods, Stock-in-Trade and Work-in-Progress8,634.5111.5Opening Stock1,915.873.32.6Store 28: Changes in Inventories of Finished Goods, Stock-in-Trade and Work-in-Progress1,664.144.0Finished goods1,173.891.55.5Changes in Inventories of Finished Goods, Stock-in-Trade and Work-in-Progress3,158.925.5Changes in Inventories of Finished Goods, Stock-in-Trade and Work-in-Progress3,158.925.5Changes in Inventories of Finished Goods, Stock-in-Trade and Work-in-Progress3,158.925.5Changes in Inventories of Finished Goods, Stock-in-Trade and Work-in-Progress3,158.925.5Change spenses2,07.9932.6Crocessing charges2,27.9932.6Charge spenses2,24.6712.6Charles water charges2,21.142.22.2Charles water sand water charges3,061.992.52.6Contribution to Provident and other funds (Refer Note no. 33)245.451Charles waters and professional expenses3,380.042.26Charles waters3,380.042.62.6Charles waters3,380.042.62.6Charles waters3,380.042.62.6Charles water sand barles3,380.042.6Charles water sand barles3,380.04 <td></td> <td>129.55</td> <td>117.58</td>		129.55	117.58
Purchases (Closing stock (Raw materials) 25.00 (Closing stock (Raw materials) 25.00 (Closing stock (Raw materials) 25.00 (Closing stock Work-in-progress 4.081.08 (Closing stock 4.081.08 (Closing sto		205 80	183.16
Closing stock (Raw materials)250.3322Note 28 : Changes in Inventories of Finished Goods, Stock-in-Trade and Work-in-Progress4,081.08Opening Stock1,915.873.3Work-in-progress1,664.144,0Finished goods1,173.891.5Changes in Inventories of Finished Goods, Stock-in-Trade and Work-in-Progress1,664.144,0Finished goods1,173.891.5Changes in Inventories of Finished Goods, Stock-in-Trade and Work-in-Progress3,158.925.5Changes in Inventories of Finished Goods, Stock-in-Trade and Work-in-Progress3,158.925.5Note 29 : Manufacturing Expenses1,065.132.6Power and fuel4,166.194.04.0Processing charges1,075.332.6Dyes and chemicals1,762.132.6Acting expenses207.993Stores and spares224.671Other consumables81.941Repairs and maintenance8.922.5610.0Rates, taxes and bonus3,061.992.5Ontribution to Provident and other funds (Refer Note no. 33)345.451Staff welfare expenses3,380.042.82.8Provision for doubful debts / Financial Assets2.40.001Provision for doubful debts / Financial Assets2.00.01Provision for doubful debts / Financial Assets2.00.01Provision for doubful debts / Financial Assets2.00.01Provision for doubful debts / Financial Assets2.00.01 </td <td></td> <td></td> <td>11,695.44</td>			11,695.44
Note 28 : Changes in Inventories of Finished Goods, Stock-in-Trade and Work-in-Progress8.634.5111.5Opening Stock4.081.082.2Work-in-progress1.915.873.3Finished goods1.664.144.0Work-in-progress1.664.144.0Finished goods1.173.895.960.99Changes in Inventories of Finished Goods, Stock-in-Trade and Work-in-Progress3.158.92Changes in Inventories of Finished Goods, Stock-in-Trade and Work-in-Progress3.158.92Note 29 : Manufacturing Expenses1.706.13Porcessing charges1.706.213Oper and fuel1.706.213Porcessing charges207.99Other consumables81.94Repairs and maintenance81.94Rates, taxes and water charges251.14Note 30 : Employee Benefits Expense3.061.99Safarles, wages and bonus3.061.99Contribution to Provident and other funds (Refer Note no. 33)245.454Staff welfare expenses3.300.04Zegal and profesional expenses3.300.04Provision for doubful debts / Financial Assets2.4000Provision for doubful debts / Financial Assets2.4000Provision for dubtury (Refer Note no. 37)1.75.38Provision for dubtury (Refer Note no. 37)1.75.36Provision for dubtury (Refer Note no. 37)1.75.36Provision for dubturg (Refer Note no. 37)1.75.36Provision for dubturg (Refer Note no. 37)1.75.36Provision for dubturg (Refer Note no. 37)1.75.36Provision for d			295.89
Opening Stock4,081.082Work-in-progress1,915.873,3Finished goods1,915.873,3Closing Stock1,664.144,00Work-in-progress1,173.891,5Finished goods2,838.035,55Note 29: Manufacturing Expenses3,158.921Porcessing Charges1,173.332,6Porcessing Charges1,170.332,6Porcessing Charges2,07.993Stores and spares2,07.993Stores and spares2,21.142,0Stores and spares2,21.142,0Stores and spares2,21.142,0Stores and spares2,21.142,0Stores and spares2,21.142,0Stores and spares2,21.142,0Stores and spares3,061.992,5Contribution to Provident and other funds (Refer Note no. 33)245.4511Staff welfare expenses3,360.992,5Staff welfare expenses3,321.082Provision for doubful debts / Financial Assets3,321.082Provision for doubful debts / Financial Assets3,321.082Provision for doubful debts / Financial Assets2,240.001Provision for doubful debts / Financial Assets2,240.001Provision for doubful debts / Financial Assets2,240.001Provision for doubful debts / Financial Assets2,25.792Director's sitting fees11,05.061DP expenses120.601<			11,582.71
Work-in-progress4,081.082,26Finished goods1,915.873.3Closing Stock1,664.144,0Work-in-progress1,166.4.144,0Finished goods1,173.891,5Changes in Inventories of Finished Goods, Stock-in-Trade and Work-in-Progress3,158.92Power and fuel4,166.194,0Processing charges1,705.332,28Power and fuel4,166.194,0Processing charges1,705.332,28Dyes and chemicals1,705.332,28Stores and Spares523.1786Charge spares523.1786Stores and Spares225.142Other consumables81.941Rates, taxes and water charges251.142Staff welfare expenses22.46710,66Staff welfare expenses72.602Note 30 : Employee Benefits Expense3,380.042,8Staff welfare expenses3,380.042,8Staff welfare expenses3,21.082Provision for doubful debt / Financial Assets2,21.082Provision for doubful debts / Financial Assets2,40.001Provision for doubful debt / Financial Assets2,20.001Provision for doubful debt / Financial Assets2,20.001Pro			
Finished goods1,915.873.3Closing Stock5,996.956.0Work-In-progress1,664.144.0Finished goods1,173.891,5Schanges in Inventories of Finished Goods, Stock-in-Trade and Work-in-Progress3,158.92Note 29 : Manufacturing Expenses4,166.194,0Processing Charges1,705.332,26Note 29 : Manufacturing Expenses1,705.332,0Porcessing Charges1,705.332,0Porcessing Charges1,705.332,0Other consumables81.941Repairs and maintenance81.941Rates, taxes and water charges224.671Staff welfare expenses3,061.992,5Contribution to Provident and other funds (Refer Note no. 33)245.451Staff welfare expenses3,20.692,26Note 31 : Administrative, Selling and Other Expenses3,21.082Rent expenses3,21.0822Provision for doubtful debts / Financial Assets24.001Provision for doubtful debts / Financial Assets24.001Provision for doubtful debts / Financial Assets24.001Provision for doubtful debts / Financial Assets20.001Provision for doubtful debts / Financial Assets2.001Provision for doubtful debts / Financial Assets2.001Provision for doubtful debts / Financial Assets2.001Provision for doubtful debts / Financial Assets2.001Provisio		4 0 9 1 0 9	2 6 70 1
Cosing Stock5,996.956,00Work-in-progress1,664.144,00Finished goods1,173.891,5Changes in Inventories of Finished Goods, Stock-in-Trade and Work-in-Progress3,158.92Note 29 : Manufacturing Expenses3,158.92Note 29 : Manufacturing Expenses4,166.19Qower and fuel4,166.19Processing charges1,705.33Dyes and chemicals1,762.13Zotras207.99Stores and spares523.17Other consumables8,94Other consumables8,922.56Other consumables8,922.56Staff welfare expenses224.67Staff welfare expenses3,061.99Staff welfare expenses3,380.04Zest22.60Trayelling and Other Expenses3,380.04Trayelling expenses321.08Staff welfare expenses321.08Provision for doubtful debts / Financial Assets240.00Travelling expenses58.40Commission175.38Remuneration to Auditors (Refer Note no. 37)23.32Provision for doubtful debts / Financial Assets240.00Provision for doubtful debts / Financial Assets15.00EDP expenses15.00EDP expenses15.00EDP expenses15.00EDP expenses15.00EDP expenses15.00EDP expenses15.00EDP expenses175.36Insurance charges175.36Insurance charges175.36Insurance			2,679.17 3,322.10
Closing StockImage: Closing StockWork-in-progress1,664.144,0Finished goods1,173.891,5Changes in Inventories of Finished Goods, Stock-in-Trade and Work-in-Progress2,838.035,5Note 29 : Manufacturing Expenses3,158.921Processing Charges1,705.332,6Dycossing Charges1,705.332,6Dycossing Charges1,762.132,0Dys and chemicals207.993Stores and spares523.178Other consumables81.941Repairs and maintenance224.671Rates, taxes and water charges251.142Salaries, wages and bonus3,061.992,5Contribution to Provident and other funds (Refer Note no. 33)245.451Staff welfare expenses72.602,6Note 31 : Administrative, Selling and Other Expenses33.380.042,2Provision for doubtful debts / Financial Assets240.001Provision for doubtful debts / Financial Assets240.001Provision for doubtful debts / Financial Assets240.001Provision for doubtful debts / Financial Assets120.601Director's 'itting feas175.561Director's 'itting feas175.661Director's 'itting feas175.661Director's 'itting feas175.661Director's 'itting feas175.661Director's 'itting feas175.661Director's 'itting feas175.			6,001.27
Finished goods1.173.891.5Changes in Inventories of Finished Goods, Stock-in-Trade and Work-in-Progress3.158.92Note 29 : Manufacturing Expenses4,166.19Power and fuel4,166.19Processing charges1.705.33Dyes and chemicals1.705.33Packing expenses207.99Stores and spares523.17Other consumables81.94Repairs and maintenance224.67Rates, taxes and water charges224.67Stores and spares3.061.99Contribution to Provident and other funds (Refer Note no. 33)245.45Staff welfare expenses3.380.04Staff welfare expenses3.380.04Contribution to Provident and other funds (Refer Note no. 33)245.45Staff welfare expenses3.380.04Provision for doubful debts / Financial Assets3.321.08Provision for diminution in Investment2.79Provision for diminution in Investment2.79Provision for diminution in Investment2.79Provision for diminution in Investment2.79Order Sting fees15.00EDP expenses120.06Vehicle hiring charges120.06Vehicle hiring charges127.54Insurance charges127.56Insurance charges127.56Miscellaneous expenses2.25.79Director's 'stifting fees127.54EDP expenses127.56Insurance charges127.56Miscellaneous expenses127.56Dividend on redeemable preference	Closing Stock		
2838.0355Changes in Inventories of Finished Goods, Stock-in-Trade and Work-in-Progress3,158.92Note 29: Manufacturing Expenses4,166.19Power and fuel1,705.33Processing charges1,705.13Oyes and chemicals1,705.13Packing expenses207.99Stores and spares207.99Other consumables81.94Repairs and maintenance224.67Rates, taxes and water charges8,922.56Note 30: Employee Benefits Expense8,922.56Staff welfare expenses3,061.99Staff welfare expenses72.60Note 31: Administrative, Selling and Other Expenses3,380.04Provision for doubful debts / Financial Assets72.60Provision for dubitution in Investment2.79Provision for dubituditors (Refer Note no. 37)175.38Provision for dubituditors (Refer Note no. 37)175.38Provision for dubituditors (Refer Note no. 37)15.00Director's sitting fees15.00EDP expenses120.60Vehicle hiring charges120.60Vehicle hiring charges127.54Insurance charges125.00Miscellaneous expenses125.00Interest expenses125.00Interest expenses125.00Interest expenses126.00Dividend on redeemable preference shares7,629.94Octo 22.5726.50Dividend on redeemable preference shares7,629.94Ote 32.5185.00Dividend on redeemable preference shares			4,081.08
Changes in Inventories of Finished Goods, Stock-in-Trade and Work-in-Progress3,158.92Note 29 : Manufacturing Expenses4,166.194,0Processing charges1,705.332,8Dyes and chemicals2,07.993Stores and spares2,23.178Other consumables81.941Repairs and maintenance2,24.671Rates, taxes and water charges2,51.142Stores and spares2,25.142Oct 30 : Employee Benefits Expense3,30.01.992,5Staries, wages and bonus3,061.992,5Contribution to Provident and other funds (Refer Note no. 33)245.451Staff welfare expenses7,2.603380.042,8Travelling expenses3,31.0822Provision for discional expenses50.2112Travelling expenses58.40121Travelling expenses58.40121Provision for diminution in Investment2,79121Provision for diminution in Investment2,79111Director's sitting fees15.001111EDP expenses120.601221Travelling charges175.061111Insurance charges175.061111Director's sitting fees111111Director's sitting fees1111 <t< td=""><td>Finished goods</td><td></td><td>1,915.82</td></t<>	Finished goods		1,915.82
Note 29 : Manufacturing Expenses4,166.19Power and fuel4,166.19Processing charges1,705.33Dyes and chemicals1,762.13Packing expenses207.99Stores and spares203.17Other consumables81.94Repairs and maintenance224.67Rates, taxes and water charges251.14Salaries, wages and bonus3,061.99Contribution to Provident and other funds (Refer Note no. 33)245.45Staff welfare expenses3,300.49Staff welfare expenses3,380.04Contribution to Provident and other funds (Refer Note no. 33)245.45Staff welfare expenses3,380.04Preight outward118.30Legal and professional expenses50.21Travelling expenses58.40Commission175.38Remuneration to Auditors (Refer Note no. 37)72.32Provision for diminution in Investment2.79foreign excharge Loss (Net)-Directors' sitting fees15.00EDP expenses120.60Vehicle hiring charges177.54Insurance charges175.06Miscellaneous expenses295.79Note 32 : Finance Costs177.54Interest expenses7,629.94Okielaneous expenses295.79Dividend on redeemable preference shares7,629.94Okielaneous expenses7,629.94Dividend on redeemable preference shares7,629.94Okielaneous expenses7,629.94Dividend on redeemable preference sh	Changes in Inventories of Finished Coods, Stack in Trade and Work in Drogress		5,996.95
Power and fuel 4,166,19 4,0 Processing charges 1,705,33 2,2 Processing charges 1,762,13 2,00 Dyes and chemicals 1,762,13 2,00 Packing expenses 523,17 8 Other consumables 81.94 1 Repairs and maintenance 224,67 1 Rates, taxes and water charges 251.14 22 Salaries, wages and bonus 3,061.99 2,5 Contribution to Provident and other funds (Refer Note no. 33) 245.45 1 Staff welfare expenses 72.60 - Freight outward 3,380.04 2,6 Legal and professional expenses 321.08 2 Rent expenses 50.21 - Travelling expenses 50.21 - Remuneration to Auditors (Refer Note no. 37) 23.32 - Provision for doubtful debts / Financial Assets 240.00 1 Provision for doubtful debts / Financial Assets 2.79 - Directors' sitting fees 120.60 -			4.52
Processing charges 1,705.33 2.8 Dyes and chemicals 1,762.13 2.0 Packing expenses 207.99 3 Stores and spares 523.17 8 Other consumables 81.94 1 Repairs and maintenance 224.67 1 Rates, taxes and water charges 251.14 2 Salaries, wages and bonus 8,022.56 10.0 Contribution to Provident and other funds (Refer Note no. 33) 245.45 1 Staff welfare expenses 72.60 21.08 2 Freight outward 118.30 2 2 2 Legal and professional expenses 50.21 1 2 2 2 Freight outward 118.30 2<		4 166 19	4,033.36
Dyes and chemicals 1,762.13 2,0 Packing expenses 207.99 3 Stores and spares 81.94 1 Repairs and maintenance 81.94 1 Rates, taxes and water charges 224.67 1 Note 30 : Employee Benefits Expense 8,922.56 10,6 Salaries, wages and bonus 3,061.99 2,5 Contribution to Provident and other funds (Refer Note no. 33) 245.45 1 Staff welfare expenses 72.60 3380.04 2,8 Preight outward 118.30 2 2 Legal and professional expenses 50.21 1 175.38 1 Remuneration to Auditors (Refer Note no. 37) 23.32 1 1 1 1 2 Provision for doubtful debts / Financial Assets 240.00 1 <td></td> <td></td> <td>2,860.91</td>			2,860.91
Stores and spares523.178Other consumables81.941Repairs and maintenance224.671Rates, taxes and water charges251.142Note 30 : Employee Benefits Expense8,922.5610,6Salaries, wages and bonus3,061.992,5Contribution to Provident and other funds (Refer Note no. 33)245.451Staff welfare expenses72.6072.60Note 31 : Administrative, Selling and Other Expenses3,380.042,8Freight outward118.302Legal and professional expenses30.21.82Commission175.381Remueration to Auditors (Refer Note no. 37)23.321Provision for doubtful debts / Financial Assets24.001Provision for doubtful debts / Financial Assets20.601Vehicle hiring charges120.601Vehicle hiring charges127.541Insurance charges127.561Miscellaneous expenses22.572Directors' sitting fees120.601Vehicle hiring charges127.561Insurance charges22.572Interest expenses22.572Interest expenses177.541Interest expenses176.061Dividend on redeemable preference shares185.001	Dyes and chemicals		2,028.92
Other consumables81.941Repairs and maintenance224.671Rates, taxes and water charges251.142Note 30 : Employee Benefits Expense8,922.5610,6Salaries, wages and bonus3,061.992,5Contribution to Provident and other funds (Refer Note no. 33)245.451Staff welfare expenses72.6072.60Note 31 : Administrative, Selling and Other Expenses72.601Freight outward118.302Legal and professional expenses321.082Rent expenses50.211Travelling expenses58.402Commission175.381Remueration to Auditors (Refer Note no. 37)175.381Provision for doubtful debts / Financial Assets240.001Provision for doubtful debts / Financial Assets120.601Vehicle hiring charges120.601Vehicle hiring charges177.541Insurance charges177.541Miscellaneous expenses295.792Miscellaneous expenses7,629.946,6Dividend on redeemable preference shares7,629.946,6			301.39
Repairs and maintenance224.671Rates, taxes and water charges251.142Rates, taxes and water charges100Note 30 : Employee Benefits Expense3,061.99Salaries, wages and bonus3,061.992,5Contribution to Provident and other funds (Refer Note no. 33)245.451Staff welfare expenses72.6072.60Note 31 : Administrative, Selling and Other Expenses3380.042,8Ergight outward118.302Legal and professional expenses50.2177.38Travelling expenses58.4058.40Commission175.381Remuneration to Auditors (Refer Note no. 37)23.32Provision for doubtful debts / Financial Assets240.001Provision for doubtful debts / Financial Assets120.60EDP expenses15.001EDP expenses120.601Vehicle hiring charges177.541Insurance charges177.541Miscellaneous expenses295.792Note 32 : Finance Costs1,77.3471,6Interest expenses7,629.946,8Dividend on redeemable preference shares7,629.946,8Dividend on redeemable preference shares185.001			815.33
Rates, taxes and water charges251.14 8,922.562Note 30 : Employee Benefits Expense3,061.99 2,5Salaries, wages and bonus3,061.99 2,45,452Contribution to Provident and other funds (Refer Note no. 33)245.451Staff welfare expenses72.603,380.042,8Note 31 : Administrative, Selling and Other Expenses3,380.042,8Freight outward118.3022Legal and professional expenses50.211Travelling expenses58.402Commission175.381Remueration to Auditors (Refer Note no. 37)23.321Provision for doubtful debts / Financial Assets240.001Provision for doubtful debts / Financial Assets15.001EDP expenses15.0011EDP expenses177.5411Insurance charges175.0611Miscellaneous expenses295.7922Note 32 : Finance Costs116Dividend on redeemable preference shares185.001			101.13 171.20
Note 30 : Employee Benefits Expense8,922.5610,60Salaries, wages and bonus3,061.992,5Contribution to Provident and other funds (Refer Note no. 33)245.451Staff welfare expenses72.603,380.042,8Note 31 : Administrative, Selling and Other Expenses3,380.042,8Freight outward118.3022Legal and professional expenses321.082Commission50.217Travelling expenses50.217Commission175.381Remuneration to Auditors (Refer Note no. 37)23.327Provision for doubtful debts / Financial Assets240.001Provision for doubtful debts / Financial Assets15.007Directors' sitting fees15.0071EDP expenses175.0611Miscellaneous expenses175.0611Note 32 : Finance Costs17,52411Interest expenses7,629.946,8Dividend on redeemable preference shares185.001			293.23
Salaries, wages and bonus3,061.992,5Contribution to Provident and other funds (Refer Note no. 33)245.451Staff welfare expenses72.603,380.042,8Note 31 : Administrative, Selling and Other Expenses3,380.042,8Freight outward118.302Legal and professional expenses30.21.082Rent expenses50.217Travelling expenses58.400Commission175.381Remuneration to Auditors (Refer Note no. 37)23.321Provision for diminution in Investment2.791foreign exchange Loss (Net)1Directors' sitting fees15.001EDP expenses120.601Vehicle hiring charges177.541Insurance charges177.541Miscellaneous expenses295.792Note 32 : Finance Costs7,629.946,8Dividend on redeemable preference shares185.001			10,605.47
Contribution to Provident and other funds (Refer Note no. 33)245.451Staff welfare expenses72.603,380.042,8Note 31 : Administrative, Selling and Other Expenses3,380.042,8Freight outward118.302Legal and professional expenses321.082Rent expenses50.217Travelling expenses50.217Commission175.381Remuneration to Auditors (Refer Note no. 37)23.327Provision for doubtful debts / Financial Assets240.001Provision for diminution in Investment2.797foreign exchange Loss (Net)Directors' sitting fees120.607EDP expenses120.601Vehicle hiring charges177.541Insurance charges175.661Miscellaneous expenses295.792Note 32 : Finance Costs7,629.946,8Dividend on redeemable preference shares185.001	Note 30 : Employee Benefits Expense		
Staff welfare expenses72.60Note 31 : Administrative, Selling and Other Expenses3,380.042,8Freight outward118.302Legal and professional expenses321.082Rent expenses50.212Travelling expenses58.402Commission175.381Remuneration to Auditors (Refer Note no. 37)23.322Provision for doubtful debts / Financial Assets240.001Provision for doubtful debts / Financial Assets15.002Directors' sitting fees15.002EDP expenses177.541Insurance charges175.061Miscellaneous expenses295.792Note 32 : Finance Costs7,629.946,8Dividend on redeemable preference shares185.001			2,576.29
Acte 31 : Administrative, Selling and Other Expenses3,380.042,8Freight outward118.302Legal and professional expenses321.082Rent expenses50.212Travelling expenses58.402Commission175.381Remuneration to Auditors (Refer Note no. 37)23.321Provision for doubtful debts / Financial Assets240.001Provision for doubtful debts / Financial Assets240.001Directors' sitting fees15.001EDP expenses120.601Vehicle hiring charges177.541Insurance charges175.061Miscellaneous expenses295.792Interest expenses7,629.946,8Dividend on redeemable preference shares185.001			193.50
Note 31 : Administrative, Selling and Other ExpensesFreight outward118.30Legal and professional expenses321.08Rent expenses50.21Travelling expenses50.21Commission175.38Remuneration to Auditors (Refer Note no. 37)23.32Provision for doubtful debts / Financial Assets240.00Provision for doubtful debts / Financial Assets240.00Provision for dubtful ges15.00EDP expenses120.60Vehicle hiring charges177.54Insurance charges175.06Miscellaneous expenses295.79 Note 32 : Finance Costs 7,629.94Interest expenses7,629.94Dividend on redeemable preference shares185.00	Start weifare expenses		<u>50.79</u> 2,820.58
Freight outward118.3022Legal and professional expenses321.0822Rent expenses50.212Travelling expenses58.402Commission175.381Remuneration to Auditors (Refer Note no. 37)23.322Provision for doubtful debts / Financial Assets240.001Provision for diminution in Investment2.791foreign exchange Loss (Net)Directors' sitting fees15.002EDP expenses120.601Vehicle hiring charges177.541Insurance charges295.792Miscellaneous expenses295.792Interest expenses7,629.946,8Dividend on redeemable preference shares185.001	Note 31 : Administrative, Selling and Other Expenses		2,020.30
Rent expenses50.21Travelling expenses58.40Commission175.38Remuneration to Auditors (Refer Note no. 37)23.32Provision for doubtful debts / Financial Assets240.00Provision for diminution in Investment2.79foreign exchange Loss (Net)-Directors' sitting fees15.00EDP expenses120.60Vehicle hiring charges177.54Insurance charges295.79Miscellaneous expenses295.79Interest expenses7,629.94Dividend on redeemable preference shares185.0011		118.30	242.20
Travelling expenses58.40Commission175.381Remuneration to Auditors (Refer Note no. 37)23.32Provision for doubtful debts / Financial Assets240.001Provision for diminution in Investment2.791foreign exchange Loss (Net)Directors' sitting fees15.001EDP expenses120.601Vehicle hiring charges177.541Insurance charges295.792Miscellaneous expenses295.792Interest expenses7,629.946,8Dividend on redeemable preference shares185.001		321.08	282.77
Commission175.381Remuneration to Auditors (Refer Note no. 37)23.32Provision for doubtful debts / Financial Assets240.001Provision for diminution in Investment2.79foreign exchange Loss (Net)-Directors' sitting fees15.00EDP expenses120.60Vehicle hiring charges177.54Insurance charges295.79Miscellaneous expenses295.79Interest expenses7,629.94Dividend on redeemable preference shares185.00			32.79
Remuneration to Auditors (Refer Note no. 37)23.32Provision for doubtful debts / Financial Assets240.001Provision for diminution in Investment2.79-foreign exchange Loss (Net)Directors' sitting fees15.00-EDP expenses120.60-Vehicle hiring charges177.541Insurance charges295.792Miscellaneous expenses295.792Interest expenses7,629.946,8Dividend on redeemable preference shares185.001	5 1		28.53
Provision for doubtful debts / Financial Assets240.001Provision for diminution in Investment2.79foreign exchange Loss (Net)-Directors' sitting fees15.00EDP expenses120.60Vehicle hiring charges177.54Insurance charges175.06Miscellaneous expenses295.79Interest expenses7,629.94Dividend on redeemable preference shares185.00			123.38 23.19
Provision for diminution in Investment2.79foreign exchange Loss (Net)-Directors' sitting fees15.00EDP expenses120.60Vehicle hiring charges177.54Insurance charges175.06Miscellaneous expenses295.79Note 32 : Finance Costs1Interest expenses7,629.94Dividend on redeemable preference shares185.00			145.00
Directors' sitting fees15.00EDP expenses120.60Vehicle hiring charges177.54Insurance charges175.06Miscellaneous expenses295.79Note 32 : Finance Costs1Interest expenses7,629.94Dividend on redeemable preference shares185.00	Provision for diminution in Investment		
EDP expenses120.60Vehicle hiring charges177.541Insurance charges175.061Miscellaneous expenses295.7921,773.471,6Interest expenses7,629.946,8Dividend on redeemable preference shares185.001		-	12.54
Vehicle hiring charges177.541Insurance charges175.061Miscellaneous expenses295.7921,773.471,6Interest expenses7,629.946,8Dividend on redeemable preference shares185.001			21.40
Insurance charges175.061Miscellaneous expenses295.7921,773.471,6Note 32 : Finance Costs7,629.946,8Interest expenses7,629.946,8Dividend on redeemable preference shares185.001			90.22 158.85
Miscellaneous expenses295.792Note 32 : Finance Costs1,773.471,6Interest expenses7,629.946,8Dividend on redeemable preference shares185.001			181.59
Note 32 : Finance Costs1,773.471,6Interest expenses7,629.946,8Dividend on redeemable preference shares185.001			271.9
Note 32 : Finance CostsInterest expenses7,629.94Dividend on redeemable preference shares185.00			1,614.4
Dividend on redeemable preference shares 185.00 1			
			6,892.03
			185.00 169.29
			7,246.32

		(Rs. in lakhs)
Particulars	Year ended	Year ended
	31.03.2023	31.03.2022
33 Employee Benefits		
(A) Defined Contribution Plan		
Employer's contribution to Provident Fund	202.02	163.33
Employer's contribution to Superannuation Fund	1.63	3.05
Employer's contribution to ESIC	41.80	27.12
Total	245.45	193.50

(B) Defined Benefit Plan (Gratuity) and Other Long-term Employee Benefits (Leave Encashment)

The Company provides for gratuity for employees in India as per the payment of Gratuity Act, 1972. Employees who are in continuous service for a period of 5 years are eligible for gratuity. The amount of gratuity payable on retirement / termination is the employees last drawn basic salary per month computed proportionately for 15 days basic salary multiplied by the number of years of service. The gratuity plan is not funded and payout is done by Company on resignation / retirement of employees.

Disclosure as per Valuation Reports of Independent Actuary

a) Changes in Defined Benefit Obligation

Particulars	Gratuity		Leave Encashment	
	Year ended 31.03.2023	Year ended 31.03.2022	Year ended 31.03.2023	Year ended 31.03.2022
Defined benefit obligation at the beginning of the year	623.24	550.86	130.03	135.72
Current service cost	45.18	45.85	24.40	24.89
Interest cost	35.77	36.87	6.14	9.07
Actuarial loss / (gain) due to change in financial assumptions	(14.79)	(15.58)	(2.00)	(2.78)
Actuarial loss / (gain) due to experience adjustments	(11.04)	27.80	(26.02)	(3.72)
Benefits paid	(79.86)	(22.56)	(11.04)	(33.15)
Defined benefit obligation at the end of the year st	598.50	623.24	121.51	130.03

b) Expense Recognised in the Statement of Profit and Loss

Particulars Gratuity Leave Encashment Year ended Year ended Year ended Year ended 31.03.2023 31.03.2022 31.03.2023 31.03.2022 45.18 Current service cost 45.85 24.40 24.89 Interest Cost on Defined Benefit Obligation 35.77 36.87 6.14 9.07 Actuarial loss / (gain) due to change in financial (2.00)(2.78)assumptions Actuarial loss / (gain) due to experience adjustments (26.02)_ (3.72)Amount recognised in profit or loss 80.95 82.72 2.52 27.46 Actuarial loss / (gain) due to change in financial (14.79)(15.58)assumptions Actuarial loss / (gain) due to experience adjustments 27.80 (11.04)Amount recognised in Other Comprehensive Income (25.83)12.22 Total amount recognised in the Statement of Profit and 55.12 94.94 2.52 27.46 Loss

(₹ in lakhs)

(₹ in lakhs)

c) Amount Recognised in the Balance Sheet				(Rs. in lakhs)
Particulars	Gratuity		Leave End	cashment
	As at	As at	As at	As at
	31.03.2023	31.03.2022	31.03.2023	31.03.2022
Present value of obligation*	598.50	623.24	121.51	130.03
Fair value of plan assets				
Amount recognised in the Balance Sheet	598.50	623.24	121.51	130.03
				(Rs. in lakhs)
Particulars	Grat	uity	Leave Eng	cashment
	As at	As at	As at	As at
	31.03.2023	31.03.2022	31.03.2023	31.03.2022
Current	112.02	135.49	56.75	45.99
Non Current	486.48	487.75	64.76	84.04
Total*	598.50	623.24	121.51	130.03

*includes gratuity payable and leave encashment payable to resigned employees during the year of ₹ 89.59 Lakhs and ₹ 53.41 Lakhs respectively as at 31st March, 2023 (Previous Year ₹ 110.56 Lakhs and ₹ 41.77 Lakhs respectively as at 31st March, 2022).

d) Assumptions

The principal actuarial assumptions used for estimating the Company's defined benefit obligations and other long term employee benefits are set out below:

Particulars	Gra	tuity	Leave Encashment		
	As at	As at	As at	As at	
	31.03.2023	31.03.2022	31.03.2023	31.03.2022	
Withdrawal rate	3% p.a. at	3% p.a. at	3% p.a. at	3% p.a. at	
	younger ages	younger ages	younger ages	younger ages	
	reducing to 1%	reducing to 1%	reducing to 1%	reducing to 1%	
	at older ages	at older ages	at older ages	at older ages	
Normal retirement age	60 years	60 years	60 years	60 years	
Discount rate	7.45% p.a.	7.15% p.a.	7.45% p.a.	7.15% p.a.	
Salary escalation rate	"0.00% p.a for	"0.00% p.a for	"0.00% p.a for	"0.00% p.a for	
	next 1 year &	next 1 year &	next 1 year &	next 1 year &	
	3.50% p.a	3.50% p.a	3.50% p.a	3.50% p.a	
	thereafter"	thereafter"	thereafter"	thereafter"	

e) Sensitivity Analysis

The sensitivity of the defined benefit obligation to change in the weighted key assumptions is:

				(₹ in lakhs)
Particulars	Grat	uity	Leave Enc	ashment
	As at 31.03.2023	As at 31.03.2022	As at 31.03.2023	As at 31.03.2022
Salary escalation rate + 0.5%	624.27	650.39	125.01	134.87
Salary escalation rate - 0.5%	574.19	597.73	118.22	125.50
Withdrawal rate + 10%	600.89	625.69	121.89	130.56
Withdrawal rate - 10%	596.10	620.76	121.12	129.48
Discount rate + 0.5%	575.11	598.65	118.35	125.67
Discount rate - 0.5%	623.48	649.59	124.89	134.72

A description of methods used for sensitivity analysis and its limitations:

Sensitivity analysis is performed by varying a single parameter while keeping all the other parameters unchanged. Sensitivity analysis fails to focus on the interrelationship between underlying parameters. Hence, the results may vary if two or more variables are changed simultaneously.

The method used does not indicate anything about the likelihood of change in any parameter and the extent of the change if any.

f) Expected Cashflows based on Past Service Liability				(₹ in lakhs)
Particulars	Gratu	uity	Leave Enc	ashment
	As at	As at	As at	As at
	31.03.2023	31.03.2022	31.03.2023	31.03.2022
Year 1	22.43	24.91	3.35	4.22
Year 2	29.24	25.43	4.43	4.58
Year 3	21.46	28.30	2.36	7.07
Year 4	39.06	21.13	7.22	4.11
Year 5	23.64	37.94	5.47	7.55
Year 6 to Year 10	199.26	181.07	25.42	30.25
g) Best Estimate of Contribution				(₹ in lakhs)
Particulars	Gratu	uity	Leave Enc	ashment
	As at	As at	As at	As at
	31.03.2023	31.03.2022	31.03.2023	31.03.2022
Best Estimate of Contribution for the Company	22.43	24.91	3.35	4.22

during the next year

h) Average outstanding term of obligations as at valuation date is 10.41 years (Previous Year 10.91 years).

Note : Above disclosures with respect to employee benefits have been made to the extent of availability of data, as per actuarial

valuation report. 34 Tax Expense

A) Amounts Recognised in statement of Profit or Loss

Particulars	Year ended	Year ended
	31.03.2023	31.03.2022
	₹ in lakhs	₹ in lakhs
Current Tax	-	-
Tax (Earlier years)	4.62	-
Deferred Tax (Net of MAT Credit Entitlement)	-	-
Total tax expense as per the Statement of Profit and Loss	4.62	-

B) Reconciliation of Effective Tax Rate

Particulars	Year ended	Year ended
	31.03.2023	31.03.2022
	₹ in lakhs	₹ in lakhs
(Loss) Before Tax	(18,537.59)	(8,811.57)
Enacted income tax rate in India applicable to the Company	27.82%	27.82%
Tax using the Company's domestic tax rate	(5,157.16)	(2,451.38)
Tax effect of:		
Permanent disallowances	86.09	16.54
Effect due to tax rate difference	-	-
Others / Unabsorbed depreciation and business loss	5,071.07	2,434.84
Tax expense as per the Statement of Profit and Loss	-	-
Effective tax rate		-

Movement in Deferred Tax Liability/(Assets) Year ended 31st March, 2023 C)

Movement in Deferred Tax Liability/(Assets) Year ended 31st March, 2023						
Particulars	As at	Recognised in	Recognised in	As at		
	31.03.2022	Profit or Loss	OCI	31.03.2023		
Components of deferred tax liabilities related to:						
Property, plant and equipment	6,139.92	-	-	6,139.92		
Unamortised processing fees on borrowings	-	-	-	-		
Subtotal (Deferred Tax Liability)	6,139.92			6,139.92		
Components of deferred tax assets related to:						
Unamortised Government grant & Lease liability	508.68	-	-	508.68		
Provision for doubtful debts and employment benefits	377.95	-	-	377.95		
Unabsorbed depreciation / business losses carried forward	5,253.29	-	-	5,253.29		
under Income Tax Act, 1961						
MAT Credit Entitlement	3,041.42			3,041.42		
Subtotal (Deferred Tax Assets)	9,181.34			9,181.34		
Deferred Tax Liability/(Assets) (Net)	(3,041.42)			(3,041.42)		

			(₹ in lakhs)
As at	Recognised in	Recognised in	As at
01.04.2021	Profit or Loss	OCI	31.03.2022
6,139.92	-	-	6,139.92
6,139.92		-	6,139.92
508.68	-	-	508.68
377.95	-	-	377.95
5,253.29	-	-	5,253.29
3,041.42	-	-	3,041.42
9,181.34			9,181.34
(3,041.42)			(3,041.42)
	01.04.2021 6,139.92 6,139.92 508.68 377.95 5,253.29 <u>3,041.42</u> 9,181.34	01.04.2021 Profit or Loss 6,139.92 - 6,139.92 - 508.68 - 377.95 - 5,253.29 - 3,041.42 - 9,181.34 -	01.04.2021 Profit or Loss OCI 6,139.92 - - 6,139.92 - - 508.68 - - 377.95 - - 5,253.29 - - 3,041.42 - - 9,181.34 - -

34(i) MAT Credit Entitlement of ₹ 3,041 lakhs (Previous Year ₹ 3,041 Lakhs) is based on future performance and expectation of full utilization of MAT Credit within time frame available as projected by the Management of the Company.

34(ii) The Company having opted to continue with old tax regime in view of unabsorbed losses and depreciation and MAT credit and would evaluate in future. Hence, deferred tax assets (including MAT assets) are continuing in financial statements considering old tax regime and management judgment on recoverability utilisation as projected by them.

35 Reconciliation of Liabilities arising from Financing Activities

Year ended 31st March, 2023							(₹ in lakhs)
Particulars	As at	Cash	Business	Foreign	Fair Value	Others	As at
	31.03.2022	Movement	Acquisition/	Exchange	Changes		31.03.2023
			Disposals	Changes			
Term loans	27,777.81	(123.30)	-	-	-	75.98	27,730.49
Redeemable preference shares	2,500.00	-	-	-	-	-	2,500.00
Short-term borrowings	22,243.61	(961.00)					21,282.61
Total	52,521.42	(1,084.30)				75.98	51,513.10
Year ended 31st March, 2022							(₹ in lakhs)
Particulars	As at	Cash	Business	Foreign	Fair Value	Others	As at
	31.03.2021	Movement	Acquisition/	Exchange	Changes		31.03.2022
			Disposals	Changes			
Term loans	27,246.99	(178.96)	-	-	-	709.78	27,777.81
Redeemable preference shares	2,500.00	-	-	-	-	-	2,500.00
Short-term borrowings	<u>21,892.48</u>	351.13					22,243.61
Total	51,639.47	172.17				709.78	52,521.42

These cash movements are included within the following lines in the Statement of Cash Flows:

i. Repayment of Long-term Borrowings

ii. Increase/ (Decrease) in Short-term Borrowings

36 Contingent Liability and Commitments

			(₹ in lakhs)
	Particulars	As at	As at
		31.03.2023	31.03.2022
A)	Contingent Liability		
(i)	Claims against the Company not acknowledged as debts in respect of:		
	Disputed Excise demands	976.61	1,272.75
	Disputed Sales Tax demands	2.95	2.95
(ii)	Bank guarantees given by Banks on behalf of the Company	442.92	429.95
(iii)	Other Matters	1,344.40	1,344.40
(iv)	The Company had obtained EPCG licenses during FY16 and FY17 from DGFT, Ministry of Commerce and Industry under the Export Promotion Capital Goods Scheme and the company saved Customs duty aggregating ₹ 28.80 Crores against the said licenses.		
	With the adverse export market scenario followed by onset of Covid-19 Pandemic, the Company could not complete the export obligations under the aforesaid licenses. The company has applied / is in the process of applying for Extension of export obligation period.		
	In case even after expiry of extension of period, if there is still any shortfall in meeting export obligations, duty saved may be required to be paid along with interest. The interest liability till 31st March, 2023 against the above said EPCG licenses is ₹3134 lakhs		
B)	Commitments		
(i)	Estimated amount of contracts remaining to be executed on capital accounts and not provided for	-	-

37 Remuneration to Auditors*

		(₹ in lakhs)
Particulars	Year ended	Year ended
	31.03.2023	31.03.2022
Audit Fees (including Consolidation and Limited Review Fees)	18.50	18.50
Tax Audit Fees	3.00	3.00
Certification Fees	1.00	1.00
Out of Pocket Expenses	0.82	0.69
Total	23.32	23.19

* Excludes Goods and Services Tax

38 A) Disclosure under Micro, Small and Medium Enterprises Act, 2006

There are Micro and Small Enterprises, to whom the Company owes dues, which are outstanding for more than 45 days as at 31st March, 2023. This information as required to be disclosed under the Micro, Small and Medium Enterprises Development Act, 2006, has been determined to the extent such parties have been identified on the basis of information available with the Company.

			(₹ in lakhs)
	Particulars	As on 31 03 2023	As on 31.03.2022
(a)	Principal amount due to suppliers registered under the MSMED Act and remaining unpaid as at year end	1,207.05	1,118.84
(b)	Interest due to suppliers registered under the MSMED Act and remaining unpaid as at the year end	289.30	74.14
(c)	The amount of interest paid u/s 16 of this Act, along with the amounts of payments made to the supplier beyond the appointed day during each accounting year	-	-
(d)	The amount of interest due and payable for the period of delay in making payment which have been paid but, beyond the appointed day during the year	-	-
(e)	The amount accrued and remaining unpaid at the end of each accounting period; i.e., principal is paid but interest has remained unpaid	-	-
(f)	The amount of further interest remaining due and payable even in the succeeding years, until such date when the interest dues as above are actually paid to small enterprise, this is required for the purpose of disallowance as a deductible expenditure	-	-

38 B) Tarde Payables

Trade payables ageing schedule for the year ended as on 31st March, 2023 and 31st March, 2022:

nuce payables ageing			,			(₹ in lakhs)
Particulars	Outstanding for following periods from due date of payment					
—	Not Due	Less than 1	1-2 years	2-3 years	More than 3	Total
		year			years	
(i) MSME	-	666.28	731.71	94.46	3.90	1,496.35
	-	(971.34)	(205.37)	(11.22)	(5.05)	(1,192.98)
(ii) Others	2,504.32	2,866.49	243.86	233.35	684.35	6,532.57
	(2,325.35)	(2,784.08)	(353.79)	(605.80)	(417.14)	(6,486.16)
(iii) Disputed Dues – MSME	-	-	-	-	-	-
-	(-)	(-)	(-)	(-)	(-)	(-)
(iv) Disputed Dues - Others	-	-	-	-	-	-
-	(-)	(-)	(-)	(-)	(-)	(-)
Previous year amounts are in bra	acket.					

39 Leases

		lue of the Right of Use Assets.						
Particulars	A	s at 31.03.2023		A	s at 31.03.2022			
	Motor	Computer	Total	Motor	Computer	Total		
	Vehicle	Software/		Vehicle	Software/			
		Computer			Computer			
Gross Carrying Amount								
Opening Gross Carrying Amount	7.10	92.64	99.74	7.10	92.64	99.74		
Additions	-	-	-	-	-	-		
Disposals and Transfers				-		-		
Sub Total	7.10	92.64	99.74	7.10	92.64	99.74		
Accumulated Depreciation								
Opening Accumulated Depreciation	7.10	79.21	86.31	4.74	52.80	57.54		
Additions	-	13.43	13.43	2.36	26.41	28.77		
Disposals and Transfers				-		-		
Sub Total	7.10	92.64	99.74	7.10	79.21	86.31		
Net Total	-	-	-	-	13.43	13.43		

2 Following are the changes in carrying value of lease liability		(₹ in lakhs)
Particulars	As at	As at
	31.03.2023	31.03.2022
Opening Balance	19.93	49.49
Additions	-	-
Finance cost accrued during the year	0.67	3.70
Payment of Lease Liability	(20.60)	(33.26)
Closing Balance		19.93
Non Current Balance	-	
Current Balance		19.93

3. Lease payments recognised in the Statement of Profit and Loss is ₹ 50.21 Lakhs (Previous Year ₹ 32.79 Lakhs) excluding amortisation of Right of Use.

4. Future minimum lease rentals payable under non - cancellable operating lease agreements, in respect of assets taken on operating low value lease:

		(₹ in lakhs)
Particulars	As at	As at
	31.03.2023	31.03.2022
a) Not later than one year	31.73	52.89
b) Later than one year but not later than five years	19.04	50.77
c) Later than five years		
Total	50.77	103.66

General Terms of Lease Rentals:

i. Lease rentals are charged on the basis of agreed terms.

ii. Assets are taken on lease for a period ranging between 11 months to 5 years.

iii. The lease agreements can be renewed on mutually agreed terms with the lessee.

40 Interest in Other Entities

Particulars	Country of Incorporation	Principal Activity	Proportion of Ownership Interest		
			As at 31.03.2023	As at 31.03.2022	
Morarjee Castiglioni (India) Private Limited (Joint Venture)	India	Trading	50%	50%	

* Refer note No. 49

B. Summarised Financial Position

(₹ in lakhs)

Particulars	Morarjee Castiglioni (India) Privato Limited			
	As at 31.03.2023	As at 31.03.2022		
Non-current assets	27.17	28.01		
Current assets	62.78	72.80		
Total Assets (A)	89.95	100.81		
Non-current liabilities	-	-		
Current liabilities	2.16	2.22		
Total Liabilities (B)	2.16	2.22		
Net Assets (A-B)	87.79	98.59		
"The Company's share of net assets * (Carrying amount of interest in Joint Venture) "	43.90	49.30		
Contingent liability	-	-		
Commitments	-	-		

C. Summarised Financial Performance

		(₹ in lakhs)		
Particulars	Morarjee Castiglioni (India) Priva Limited			
	As at 31.03.2023	As at 31.03.2022		
Total revenue	1.57	1.64		
Total expenses	7.20	6.01		
(Loss) before tax	(5.63)	(4.37)		
Tax expense	(0.41)	0.41		
(Loss) for the year	(5.22)	(4.78)		
Other Comprehensive Income (OCI)	-	-		
Total Comprehensive Income for the year	(5.22)	(4.78)		
Company's share in (Loss)	(2.61)	(2.39)		
Company's share in OCI	-	-		
Company's share in Total Comprehensive Income	(2.61)	(2.39)		

D. Movement of Investment accounted for using Equity Method

	(₹ in l				
Particulars	Morarjee Castiglio Limited	ni (India) Private			
	As at 31.03.2023	As at 31.03.2022			
Opening balance	49.30	51.69			
Share in Profit / (Loss)	(2.61)	(2.39)			
Provision for Diminution in investement	(2.79)	-			
Closing balance	43.90	49.30			

E. Additional Information of Consolidated Entities, as required under Schedule III to the Companies Act, 2013

Particulars	assets m	ts i.e. total iinus total ilities	Share in profit or loss		Share in other comprehensive income		Share in total comprehensive income	
	As % of consolidated net assets	As at 31.03.2023	As % of consolidated profit or loss	Year ended 31.03.2023	As % of consolidated OCI	Year ended 31.03.2023	As % of total comprehensive income	Year ended 31.03.2023
Parent								
Morarjee Textiles Limited	100.00	(27,834.22)	99.99	(18,524.80)	100.00	25.83	99.99	(18,498.97)
Indian Joint Ventures								
Morarjee Castiglioni (India) Private Limited	(0.16)	43.90	0.01	(2.61)	-	-	0.01	(2.61)
Adjustments on account of consolidation	0.16	(43.90)	-	-	-	-	-	-
Total	100.00	(27,834.22)	100.00	(18,527.41)	100.00	25.83	100.00	(18,501.58)

Particulars	Net asset: assets mi liabil	nus total	Share in profit or loss		Share in other comprehensive income		Share in total comprehensive income	
	As % of consolidated net assets	As at 31.03.2022	As % of consolidated profit or loss	Year ended 31.03.2022	As % of consolidated OCI	Year ended 31.03.2022	As % of total comprehensive income	Year ended 31.03.2022
Parent								
Morarjee Textiles Limited	99.85	(9,317.84)	99.97	(8,811.57)	100.00	(12.22)	99.97	(8,823.79)
Indian Joint Ventures								
Morarjee Castiglioni (India) Private Limited	(0.53)	49.30	0.03	(2.39)	-	-	0.03	(2.39)
Adjustments on account of consolidation	0.69	(64.09)	-	-	-	-	-	-
Total	100.00	-9,332.63	100.00	(8,813.96)	100.00	(12.22)	100.00	(8,826.18)

41 Capital Management

a) Risk Management

The Company's policy is to maintain a strong capital base so as to maintain investor, creditor and market confidence and to sustain future development of the business. Management monitors the return on capital as well as the level of dividends to ordinary shareholders.

The Board of Directors seeks to maintain a balance between the higher returns that might be possible with higher levels of borrowings and the advantages and security afforded by a sound capital position.

The Company monitors capital using a ratio of 'adjusted net debt' to 'adjusted equity'. For this purpose, adjusted net debt is defined as total liabilities, comprising interest-bearing loans and borrowings less cash and cash equivalents.

		(₹ in lakhs)
Particulars	As at	As at
	31.03.2023	31.03.2022
Total borrowings	51,513.10	52,521.42
Less : Cash and cash equivalents	239.36	1,674.11
Adjusted net debt	51,273.74	50,847.31
Total equity	(27,834.22)	(9,317.84)
Less : Hedging reserve	-	-
Adjusted equity	(27,834.22)	(9,317.84)
Adjusted net debt to adjusted equity ratio	(1.84)	(5.46)

b) During the year, the Company has not declared any dividend to Preference shareholders and equity shareholders.

42 Financial Risk Management Risk Management Framework

The Company's Board of Directors has overall responsibility for the establishment and oversight of the Company's risk management framework. The Company's risk management policies are established to identify and analyse the risks faced by the Company, to set appropriate risk limits and controls and to monitor risks and adherence to limits. Risk management policies and systems are reviewed regularly to reflect changes in market conditions and the Company's activities. The Company, through its training and management standards and procedures, aims to maintain a disciplined and constructive control environment in which all employees understand their roles and obligations.

A. Credit risk

Credit risk arises from the possibility that the counter party may not be able to settle their obligations as agreed. To manage this, the Company periodically assesses financial reliability of customers and other counter parties, taking into account the financial condition, current economic trends, and analysis of historical bad debts and ageing of financial assets. Individual risk limits are set and periodically reviewed on the basis of such information.

The Company considers the probability of default upon initial recognition of asset and whether there has been a significant increase in credit risk on an ongoing basis through each reporting period. To assess whether there is a significant increase in credit risk, the Company compares the risk of default occurring on asset as at the reporting date with the risk of default as at the date of initial recognition.

The Company measures the expected credit loss of trade receivables from individual customers based on historical trend, industry practices and the business environment in which the entity operates. Loss rates are based on actual credit loss experience and past trends.

i Trade Receivables

a. Trade receivables ageing schedule as at March 31, 2023 and March 31, 2022:

							(₹ in lakhs)
Particulars		Outstanding	g for followin	g periods fro	m due date	of payment	
	Not Due	Less than 6 Months	6 Months -1 year	1-2 years	2-3 years	More than 3 years	Total
Undisputed Trade Receivables - Considered	322.26	146.35	38.29	15.59	-	-	522.49
Good	(1,037.22)	(779.94)	(29.88)	(57.57)	-	-	(1,904.61)
Undisputed Trade Receivables - Which have significant increase in credit risk	-	-	-	-	-	-	-
	(-)	(-)	(-)	(-)	(-)	(-)	(-)
Undisputed Trade Receivables - Credit Impaired	-	14.51	-	38.87	47.84	486.10	587.32
	(-)	(-)	(-)	(-)	(285.78)	(254.05)	(539.83)
Disputed Trade Receivables - Considered Good	-	-	-	-	-	-	-
	(-)	(-)	(-)	(-)	(-)	(-)	(-)
Disputed Trade Receivables - Which have	-	-	-	-	-	-	-
significant increase in credit risk	(-)	(-)	(-)	(-)	(-)	(-)	(-)
Disputed Trade Receivables - Credit	-	-	-	-	34.27	432.41	466.68
impaired	(-)	(-)	(-)	(34.27)	-	(432.41)	(466.68)
Total Trade Receivables	322.26	160.86	38.29	54.46	82.11	918.51	1,576.49
	(1,037.22)	(779.94)	(29.88)	(91.84)	(281.78)	(686.46)	(2,911.12)
Provision for Doubtful debts							1,054.00
							(817.00)
Net Trade Receivables							522.49
							(2,094.12)

Previous year amounts are in brackets.

Financial Assets are considered to be of good quality and there is no significant increase in credit risk.

b. Movement in Expected Credit Loss on Trade receivable.

	(₹ in lakhs)
Year ended	Year ended
31.03.2023	31.03.2022
817.00	672.00
237.00	145.00
-	-
1,054.00	817.00
	31.03.2023 817.00 237.00 - -

During the year, the Company has created provision for expected credit loss of Rs. 3 lakhs (Previous year Rs. Nil) on other financial assets. ii Investments other than Investments in Joint Venture

There is investment of ₹ 0.89 Lakh (₹ 0.89 Lakh as at 31st March, 2022) and no impairment has been recognised on such investments.

iii Cash and Bank Balances

The Company held cash and bank balance with credit worthy banks of ₹417.57 Lakhs at March 31, 2023 (March 31, 2022 ₹1,833.19 Lakhs), includes Fixed deposits marked under lien with banks of ₹170.54 Lakhs at March 31, 2023 (March 31, 2022 ₹155.25 Lakhs). The credit risk on cash and cash equivalents is limited as the Company generally invests in deposits with banks where credit risk is largely perceived to be extremely insignificant

iv Loans

No impairment in respect of loans was ne2cessary during the current as well as previous year.

B. Liquidity Risk

Liquidity risk is the risk that the Company will encounter difficulty in meeting the obligations associated with its financial liabilities that are settled by delivering cash or another financial asset. The Company's approach to managing liquidity is to ensure, as far as possible, that it will have sufficient liquidity to meet its liabilities when they are due, under both normal and stressed conditions, without incurring unacceptable losses or risking damage to the Company's reputation.

Management monitors rolling forecasts of the Company's liquidity position on the basis of expected cash flows. The Company manages its liquidity risk by preparing periodic cash flow projections to monitor liquidity requirements. In addition, the Company monitors the Balance Sheet liquidity ratios against internal and external regulatory requirements and maintains debt financing plans.

Maturity Pattern of Financial Liabilities

The following are the remaining contractual maturities of financial liabilities at the reporting date.

Ac at 21 at March 20222

As at 31st March, 20223					(₹ in lakhs)
Particulars	Carrying	0-1 year	1-5 years	Beyond	Total
	Amount			5 years	
Long-term borrowings (including current maturities of long-term debt)	30,230.49	24,231.53	5,998.96		30,230.49
Short-term borrowings	21,282.61	21,282.61	-	-	21,282.61
Interest accrued on borrowings	15,824.22	15,824.22	-	-	15,824.22
Trade payables	8,028.92	8,028.92	-		8,028.92
Other current financial liabilities	60.73	60.73	-	-	60.73
As at 31st March, 2022					(₹ in lakhs)
Particulars	Carrying	0-1 year	1-5 years	Beyond	Total
	Amount	ŗ	,	5 years	
Long-term borrowings (including current maturities of long-term debt)	30,277.81	13,763.46	16,514.50		30,277.96
Short-term borrowings	22,243.61	22,243.61	-	-	22,243.61
Interest accrued on borrowings	9,025.39	9,025.39	-	-	9,025.39
Trade payables	7,679.14	7,679.14	-		7,679.14
Other current financial liabilities	73.33	73.33	-	-	73.33

C. Market Risk

Market risk is the risk of loss of future earnings, fair values or future cash flows that may result from a change in the price of a financial instrument. The value of a financial instrument may change as a result of changes in the interest rates, foreign currency exchange rates, equity prices and other market changes that affect market risk sensitive instruments. Market risk is attributable to all market risk sensitive financial instruments including investments and deposits, foreign currency receivables, payables and loans and borrowings.

i) Currency Risk

The Company operates internationally and portion of the business is transacted in several currencies and consequently the Company is exposed to foreign exchange risk through its sales to overseas customers and purchases from overseas suppliers in various foreign currencies. Foreign currency exchange rate exposure is partly balanced by purchasing of goods in the respective currencies.

(a) Derivative Instruments

	(Foreigr	n currency in lakhs)
Particulars	As at 31.03.2023	
Forward contracts to sell USD	-	-

Derivative financial instruments such as foreign exchange forward contracts are used for hedging purposes and not as trading or speculative instruments.

(b) Foreign Currency Exposures*

ls at 31st March, 2023				(Foreign curre	ncy in lakhs)
Particulars	USD	EURO	GBP	CHF	JPY
Trade receivable	7.95	0.47	-	-	-
Trade payables	-	-		0.01	7.20
Ac at 21 at March 2022				-	
As at 31st March, 2022				(Foreign curre	ncy in lakhs)
Particulars	USD	EURO	GBP	(Foreign currei CHF	ncy in lakhs) JPY
	USD 10.10	EURO 1.70	GBP -	`	

* Advance Received in foreign currency are not considered for discloure purpose

(c) Details of Hedged and Unhedged Foreign Currency Exposure

As at 31st March 2023

Unhedged payable

As at 31st March, 2023				(Foreign curren	icy in lakhs)
Particulars	USD	EURO	GBP	CHF	JPY
Trade receivables	7.95	0.47	-	-	-
Less: Foreign currency forward contracts (Sell)	-	-	-	-	-
Unhedged receivable	7.95	0.47	-	-	-
Trade payables	-	-	-	0.01	7.20
Less: Foreign currency forward contracts (Buy)	-	-	-	-	-
Unhedged payable	-	-	-	0.01	7.20
As at 31st March, 2022				(Foreign curren	icy in lakhs)
Particulars	USD	EURO	GBP	CHF	JPY
Trade receivables	10.10	1.70	-	-	-
Less: Foreign currency forward contracts (Sell)	-	-	-	-	-
Unhedged receivable	10.10	1.70	-	-	-
Trade payables	-	-	-	0.01	7.20

(d) Foreign Currency Risk Sensitivity

Less: Foreign currency forward contracts (Buy)

A change of 1% in foreign currency exchange rate applied on net foreign exposure (i.e. net unhedged payable / receivable) would have following Impact on profit before tax: /~ · · · · · ·

-

-

0.01

-

7.20

				(₹ in lakhs)	
Particulars	Year ended 3	1.03.2023	Year ended 31.03.2022		
	1% Increase	1% decrease	1% Increase	1% decrease	
USD	6.53	(6.53)	7.66	(7.66)	
EURO	0.42	(0.42)	1.44	(1.44)	
CHF	(0.01)	0.01	(0.01)	0.01	
JPY	(0.04)	0.04	(0.04)	0.04	
Increase / (decrease) in profit or loss	6.90	(6.90)	9.05	(9.05)	

ii **Interest Rate Risk**

Interest rate risk can be either fair value interest rate risk or cash flow interest rate risk. Fair value interest rate risk is the risk of changes in fair values of fixed interest bearing investments because of fluctuations in the interest rates. Cash flow interest rate risk is the risk that the future cash flows of floating interest bearing investments will fluctuate because of fluctuations in the interest rates.

Exposure to Interest Rate Risk

In order to optimise the Company's position with regards to interest income and interest expenses and to manage the

interest rate risk, the Company performs a comprehensive corporate interest rate risk management by balancing the proportion of fixed rate and floating rate financial instruments in its total portfolio. According to the Company, interest rate risk exposure is only for floating rate borrowings. The interest rate profile of the Company's interest-bearing financial instruments as reported to the Management of the Company is as follows.

		(え in lakhs)
Particulars	Year ended	Year ended
	31.03.2023	31.03.2022
Borrowings bearing fixed rate of interest	5,734.71	5,743.65
Borrowings bearing floating rate of interest	45,778.39	46,777.76
Total Borrowings	51,513.10	52,521.41

Interest Rate Sensitivity

a) Fair Value Sensitivity Analysis for Fixed-rate Instruments

The Company does not account for any fixed-rate financial assets or financial liabilities at fair value through profit or loss. Therefore, a change in interest rates at the reporting date would not affect profit or loss.

b) Cash Flow Sensitivity Analysis for Variable-rate Instruments

A reasonably possible change of 25 basis points in interest rates at the reporting date would have increased (decreased) equity and profit or loss by the amounts shown below. This analysis assumes that all other variables in particular foreign currency exchange rates remain constant.

A change of 25 bps in interest rates would have following impact on profit before tax.

	(₹ in lak	khs)
Particulars	Year ended Year end	beb
	31.03.2023 31.03.20)22
25 bp decrease	114.45 116.	.94
25 bp increase	(114.45) (116.9	94)

43 Fair Value Measurement

A) Accounting Classification and Fair Values

As at 31st March, 2023					(₹ in lakhs)
Particulars	FVTPL	FVTOCI	Amortised	Total	Fair Value
			Cost	Carrying	
				Amount	
Non-current Financial Assets					
Investments	-	0.25	0.64	0.89	0.89
Other Financial Assets			44.24	44.24	44.24
Total	-	0.25	44.88	45.13	45.13
Current Financial Assets					
Trade receivables	-	-	522.49	522.49	522.49
Cash and cash equivalents	-	-	239.36	239.36	239.36
Other bank balances	-	-	178.19	178.19	178.19
Loans			3.28	3.28	3.28
Total	-	-	943.32	943.32	943.32
Non-current Financial Liabilities 🛛 🦳					
Borrowings	-	-	5,998.96	5,998.96	5,998.96
Lease Liability					
Total	-	-	5,998.96	5,998.96	5,998.96
Current Financial Liabilities —					
Borrowings	-	-	45,514.14	45,514.14	45,514.14
Trade payables	-	-	8,028.92	8,028.92	8,028.92
Other financial liabilities			15,884.95	15,884.95	15,884.95
Total		-	69,428.01	69,428.01	69,428.01

/***** · · · · · ·

As at 31st March, 2022					(₹ in lakhs)
Particulars	FVTPL	FVTOCI	Amortised	Total	Fair Value
			Cost	Carrying	
				Amount	
Non-current Financial Assets					
Investments	-	0.25	0.64	0.89	0.89
Other Financial Assets		-	55.57	55.57	55.57
Total	-	0.25	56.21	56.46	56.46
Current Financial Assets					
Trade receivables	-	-	2,094.12	2,094.12	2,094.12
Cash and cash equivalents	-	-	1,674.11	1,674.11	1,674.11
Other bank balances	-	-	159.08	159.08	159.08
Loans			8.10	8.10	8.10
Total	-	-	3,935.41	3,935.41	3,935.41
Non-current Financial Liabilities					
Borrowings	-	-	15,579.03	15,579.03	15,579.03
Total	-	-	15,579.03	15,579.03	15,579.03
Current Financial Liabilities					
Borrowings	-	-	36,942.39	36,942.39	36,942.39
Lease Liability	-	-	19.93	19.93	19.93
Trade payables	-	-	7,679.14	7,679.14	7,679.14
Other financial liabilities			9,098.72	9,098.72	9,098.72
Total	-	-	53,740.18	53,740.18	53,740.18

B) Fair Value Hierarchy

Fair values of all financial instruments mentioned in Note no. 43(A) above belong to Level 3 Fair Value Hierarchy.

Carrying amounts of financial instruments such as cash and cash equivalents, other bank balances, trade receivables, loans, borrowings, trade payables and other financial assets and liabilities at 31st March 2023 and 31st March 2022 reasonably approximate their respective fair values.

44 Segment Reporting

Based on the "management approach" as defined in Ind AS 108 – Operating Segments, the Chief Operating Decision Maker (CODM) evaluates the Company's performance and allocates resources based on an analysis of various performance indicators of business, the segment/s in which the Company operates. The Company is primarily engaged in the business of Textile Products which the Management and CODM recognise as the sole business segment. Hence, disclosure of segment-wise information is not required and accordingly not provided.

45 Corporate Social Responsibility Expenditure (CSR)

Disclosure as required under Section 135 of Companies Act, 2013, read with Companies (Corporate Social Policy) Rules, 2014 is as under:

- a) Gross amount required to be spent by the Company during the year ₹ Nil Lakhs (Previous year ₹ Nil Lakhs)
- b) CSR expenditure incurred during the year:

				(₹ in lakhs)
Particulars		In cash	Yet to b	e paid in cash
	Year ended 31.03.2023	Year ended 31.03.2022	Year ended 31.03.2023	Year ended 31.03.2022
(i) On construction/acquisition of any asset	-	-	-	
(ii) On purposes other than (i) above (refer footnote)	-	-	-	-

The Company undertakes its Corporate Social Responsibility (CSR) activities through Conservation Wildlands Trust. The foundation operates in areas of health, vocational skill training, environment and education. The Company has contributed ₹ Nil Lakhs (Previous year ₹ Nil Lakhs) to the foundation for undertaking CSR activities as defined under CSR rules.

The Compay has incurred losses in three preceeding finanial years and therefore the Compay is not required to contribute towards Corporate Social Responsibility.

46 i) The Company has incurred net loss including cash losses during the quarter and year as also in previous years, owing to high input and finance cost, coupled with sub-optimal utilization of the manufacturing facilities due to severe working capital constraints. The net worth has completely eroded and current liabilities are in excess of current assets. During the beginning of the financial year and subsequently, the workers at plant resorted to strike and operations of the Company have been adversely affected. There have been continuous delays and defaults in repayment of debt obligations as well as delay in other payments. The loan account of the Company is classified as NPA by lenders and some of the lenders have served notice for recall / taken legal recourse against the Company, requiring repayment of the loan. One of the financial creditor has filed an application before National Company Law Tribunal ("NCLT"), Mumbai under Section 7 of Insolvency and Bankruptcy Code, 2016 for initiating Corporate Insolvency Resolution Process against the Company. Further, two of the operational creditors have also submitted applications under Section 9 of Insolvency and Bankruptcy Code, 2016 before NCLT, Mumbai. All the applications' are pending before NCLT.

The Management is in discussions with lenders and creditors to amicably resolve the matter.

ii) Further, the Company has, after obtaining the approval of Preference Shareholders, approached NCLT under Section 55 of the Companies Act 2013 for issue of further Redeemable Cumulative Non-Convertible Preference Shares against the existing Preference Shares of ₹ 10 Crores which were due for redemption on November 15, 2019 for a further period of 20 years. The approval of NCLT is awaited. These events / conditions indicate the existence of material uncertainty on the Company's ability to continue as a going concern. Though the management has been making sincere efforts for finding a solution for debt resolution in the interest of all stakeholders, including identifying strategic investor for one time settlement with lenders, it is yet to receive a definitive proposal.

The Company's product is well accepted in market and with resolution; the Company would be able to cater to its customers.

In the circumstances mentioned above, the standalone financial results have been prepared on a going concern basis and does not include any adjustment to the carrying value of assets and liabilities.

47 The operations of the Company were affected due to strike by workers union at the plant at Nagpur during the quarter ended June 30, 2022, due to pendency of revision of long term wage agreement which expired in the earlier year. After continuous discussions by the management, the strike was called off and work resumed w.e.f. May 02, 2022.

Further, the workers have again resorted to strike from April 17, 2023 putting forth various demands including wage revision etc. This has resulted in majority of the operations at the Plant being adversely impacted. The management is in discussions with the Workers to amicably resolve the same.

48 Financial Ratios

The ratios as per the latest amendment to Schedule III are as below:

Sr.	Ratios	Year ended	Year ended	Variance	Reason for variance for (+/- 25%)
No.		31.03.2023	31.03.2022	%	
1	Current Ratio (in times)	0.2	0.5	(61)	Reduction in Ratio due to increase in
	(Current Assets - Current Liabilities excluding				liabilities
	current borrowings)				
2	Debt Equity Ratio (in times)	-	-	-	Ratio is not calculated as Net worth of the
2	(Total Borrowings / Total Equity)	(2.0)	2.4	2.42	Company is Negative
3	Debt Service Coverage Ratio (in times)	(2.9)	2.1	242	Reduction in Ratio due to significant increase
	(Earnings available for debt service / Debt Service)				in loss
	(Earnings available for debt service = Net				
	profit after tax + Depreciation + Finance cost +				
	Exceptional Item + provision for doubtful debts/				
	allowances + any non cash item				
	Debt Service - Interest Payments + Principal				
	Payment				
4	Return on Equity Ratio %	-	-	-	Ratio is not calculated as Net worth of the
~	(Net Profit / (Loss) / Total Equity	4.2	4.2	0	Company is Negative
5	Inventory Turnover Ratio (in times)	4.2	4.2	0	Not Applicable
	(Revenue from Operations /Average Inventory)				
6	Trade Receivable - Turnover Ratio (in Times)	15.8	9.7	64	Ratio has improved as the Company was
	(Revenue from Operations /Average Trade				able to secure faster realisation of Trade
_	Receivable)			()	Receivable
7	Trade Payable - Turnover Ratio (in Times)	3.2	3.3	(1)	Not Applicable
	(Expenses /Average Trade Payable)				
	(Expenses : Total Expenses - Finance cost -				
	Depreciation and Amortisation Expenses - Other				
	Expenses with respect to Rates & Taxes, Provision				
	for Doubtful Debt - Loss on foreign exchange				
8	fluctuation Net Capital Turnover Ratio (in times)	(0.3)	(0.8)	(56)	Decrease in Revenue from opeations and
0	Net Capital fumover Ratio (in times)	(0.5)	(0.8)	(50)	
					Increase in liability has resulted in lower
	(Revenue from Operations /Current Assets - Current				Ratio
	Liabilities)				
9	Net Profit Ratio (%)	(89.6)	(32.4)	177	Higher Expenses over Revenue from
-		(05.0)	(32.1)	177	Operations has
	(Loss after tax / Revenue from Operations)				resulted in decrease in Ratio.
10	Return on Capital Employed (%)	(30.8)	(3.6)	751	Increase in losses and reduction in capital
					employed resulted in decrease in Ratio
	(EBIT / Capital Employed = (Total Equity + Total				
	Debt)				
11	Return on Investment	-	-	-	Not Applicable
	(Income generated from invested funds/ treasury				
	investments)				

49 Additional regulatory information required by schedule III to the Companies Act, 2013

- I. The Company has not traded or invested in crypto currency or virtual currency during the year.
- II. The Company does not have any benami property held in its name. No proceedings have been initiated on or are pending against the Company for holding benami property under the Benami Transactions (Prohibition) Act, 1988 (45 of 1988) and Rules made thereunder.
- III. There is no income surrendered or disclosed as income during the year in tax assessments under the Income Tax Act, 1961 (such as search or survey), that has not been recorded in the books of account.
- IV. The Company does not have any charges or satisfaction of charges which is yet to be registered with Registrar of Companies beyond the statutory period.
- V. The Company has not advanced or loaned or invested funds to any other person(s) or entity(ies), including foreign entities (Intermediaries) with the understanding that the Intermediary shall:

(a) Directly or indirectly lend or invest in other persons or entities identified in any manner whatsoever by or on behalf of the Company (Ultimate Beneficiaries) or

(b) Provide any guarantee, security or the like to or on behalf of the ultimate beneficiaries.

- VI. The Company has not received any fund from any person(s) or entity(ies), including foreign entities (Funding Party) with the understanding (whether recorded in writing or otherwise) that the Company shall:
 - (a) directly or indirectly lend or invest in other persons or entities identified in any manner whatsoever by or on behalf of the Funding Party (Ultimate Beneficiaries) or
 - (b) provide any guarantee, security or the like on behalf of the ultimate beneficiaries
- VII. The Company has not been declared wilful defaulter by any banks / financial institution or government or any government authority.
- VIII. The Company has not revalued its property, plant and equipment (including right of use assets) or intangible assets during the current year or previous year.
- IX. The Company has complied with the number of layers prescribed under clause (87) of section 2 of the Companies Act 2013 read with Companies (Restrictions on number of Layers) Rules, 2017.
- X. The Company has not obtained any new sanctioned working capital limit during the year, from banks and/or financial institution, on the basis of security of current assets. However, based on stock and debtors statement submitted to banks on quarterly basis for facilities obtained, the difference is not material as compared to value of stock and debtors with books of account.
- XI. The Company has not obtained any term loans from banks and financial institution during the year.
- XII. The Company did not have any material transactions with companies struck off under Section 248 of the Companies Act, 2013 or Section 560 of Companies Act, 1956 during the financial year.

50 Related Party Disclosure

i List of Related Parties

A. Joint Ventures

Morarjee Castiglioni (India) Private Limited

B. Key Management Personnel Ms. Urvi A. Piramal - Chairperson Mr. Harshvardhan A. Piramal - Executive Vice Chairman Mr. Amresh Narayan Chief Executive Officer (w.e.f. 04.08.21) and Whole Time Director (w.e.f. 02.09.2021) Mr. R. K. Rewari - Managing Director (up to 31.08.2021) Mr. Mahesh S. Gupta - Director Lt. Gen. A. K. Singh (Retd.) - Director Ms. Alpana Samir Chinai - Director Mr. Archit Jayakar - Director Mr. Devesh Dadheech - Director Mr. S. C. Kashimpuria - Chief Finance Officer (up to 31.10.2021) Mr. Naveen Kumar Dadi- VP Finance & Accounts (w.e.f. 18.10.2021)

Ms. Nishthi H Dharmani - Company Secretary

C. Enterprises over which Key Management Personnel exercise significant influence with whom transactions were entered into during the year

Peninsula Land Limited Ashok Piramal Management Corporation Limited Ashok G. Piramal Trust Urvi Ashok Piramal Foundation Conservation Wildlands Trust Miranda Tools Private Limited (Formerly know as PMP Auto Components Private Limited) Integra Garments and Textiles Limited (upto 07.08.2021) Argento Home Products LLP

Shrikrishna Finvest & Capital Management Pvt Ltd Piramal Nextgen Industries Private Limited

ii. Details of Transactions are as follows:

			(₹ in lakh
	Particulars	Year ended 31.03.2023	Year ended 31.03.2022
A	Sales of Products / Assets*	51.05.2025	51.05.2022
-	Enterprises over which Key Management Personnel exercise significant		
	influence		
	Argento Home Products LLP	24.20	0.84
	Shrikrishna Finvest & Capital Management Pvt Ltd	-	97.8
	Urvi Ashok Piramal Foundation	-	0.12
	Piramal Nextgen Industries Private Limited	-	0.60
В	Charges for Services Rendered by*		
-	Enterprises over which Key Management Personnel exercise significant		
	influence		
	Ashok Piramal Management Corporation Limited	97.35	5.90
с	Remuneration and Sitting Fees		
	Key Management Personnel		
	Remuneration		
	Mr. R. K. Rewari #	-	138.6
	Mr. Amresh Narayan	95.17	61.6
	Mr. S. C. Kashimpuria #	-	87.0
	Mr. Naveen Kumar Dadi	48.11	21.8
	Ms. Nishthi H Dharmani	19.19	13.7
	# Includes Gratuity and Leave encashment etc.payable on resignation / retirement.		
	Sitting Fees		
	Ms. Urvi A. Piramal	1.70	3.4
	Mr. Mahesh S. Gupta	2.00	3.0
	Lt. Gen. A. K. Singh (Retd.)	3.40	4.8
	Ms. Alpana Samir Chinai	2.35	2.5
	Mr. Archit Jayakar	2.35	3.2
	Mr. Devesh Dadheech	3.20	4.4
	* Inclusive Goods and Services Tax		
D	Loan Received from Director		
	Ms. Urvi A. Piramal	295.00	

			(₹ in lakhs)
	Particulars	Year ended	Year ended
		31.03.2023	31.03.2022
E	Outstanding Balances		
a.	Payable		
	Joint Venture		
	Morarjee Castiglioni (India) Private Limited	62.33	69.03
	Enterprises over which Key Management Personnel exercise significant		
	influence		
	Peninsula Land Limited	292.26	292.26
	Shrikrishna Finvest & Capital Management Pvt Ltd	0.27	-
	Loan Received from Director		
	Ms. Urvi A. Piramal	295.00	-
b.	Receivable		
	Enterprises over which Key Management Personnel exercise significant		
	influence		
	Shrikrishna Finvest & Capital Management Pvt Ltd	-	49.52
	Urvi Ashok Piramal Foundation	-	0.17
	Piramal Nextgen Industries Private Limited	0.60	0.60
с.	Security Deposit Receivables		
	Enterprises over which Key Management Personnel exercise significant		
	influence		
	Peninsula Land Limited	12.00	12.00

51 Earnings Per Share

		(Rs. in lakhs, unle	ess stated otherwise)
	Particulars	Year ended 31.03.2023	Year ended 31.03.2022
(a)	Loss attributable to Equity shareholders of the Company	(18,527.41)	(8,813.96)
(b)	Weighted average number of ordinary shares (No.)	36,332,349	36,332,349
(c)	Earnings per share - Basic and Diluted (Rs.)	(50.99)	(24.26)
(d)	Face value of an equity share (Rs.)	7	7

52 Exceptional items for the Year Ended March 31, 2023 represents:

(A) provisioning of ₹1,792.06 lakhs on account of uncertainty of full utilisation of accumulated Goods and Services Tax (GST);

(B) provisioning of Rs.1,481.82 lakhs on account of long outstanding subsidies receivable;

53 Previous year figures have been regrouped / reclassified wherever necessary to conform to current year's classification.

As per our attached report of eve	en date	For and on behalf of Board of Directors				
For Haribhakti & Co. LLP Chartered Accountants ICAI FRN : 103523W / W100048	Urvi A. Piramal (DIN 00044954) Chairperson	Harshvardhan A. Piramal (DIN 00044972) Executive Vice Chairman	I Amresh Narayan (DIN - 09302625) Whole time Director & CEO		Lt.Gen.A (DIN 076) Director	K.Singh (Retd.) 98288)
Sumant Sakhardande Partner Membership No. 034828 Mumbai : 29th May,2023	Alpana Chinai (DIN 00136144) Director	Archit Jayakar (DIN 01904013) Director	Devesh Dadheech (DIN - 01656629) Director	Naveen Kur Chief Financ		Nishthi H. Darmani Company Secretary

Consolidated Statement of Cash Flows

for the year ended 31st March, 2023

	Particulars	31st Marc			31st March, 2022	
		₹ in lakhs	₹ in lakhs	₹ in lakhs	₹ in lakh	
Α.	CASH FLOW FROM OPERATING ACTIVITIES					
	Loss before Tax		(18,520.18)		(8,811.57	
	Adjustments for :					
	Depreciation and amortisation	2,233.00		2,288.47		
	Finance costs	7,960.04		7,246.32		
	Provision for expected credit loss on trade receivables and other financial assets	240.00		145.00		
	Provision for Diminuition in Investment in Joint venturs	2.79		-		
	Provision for GST Receivable and Interest subsidy	3,273.88		-		
	Deferred income	(90.69)		(90.69)		
	Interest income	(9.78)		(26.64)		
			13,609.24		9,562.4	
	Operating Loss before Working Capital Changes		(4,910.94)		750.8	
	Adjustments for Changes in Working Capital					
	(Increase)/ Decrease in trade and other receivables	1,788.58		2,007.80		
	(Increase) /Decrease in inventories	3,392.18		(245.91)		
	Increase/(Decrease) in trade payables and other liabilities	515.69		(710.53)		
			5,696.45		1,051.3	
	Cash Generated From Operations		785.51		1,802.2	
	Taxes paid		(35.96)		(17.39	
	Net Cash Flow from Operating Activities (A)		749.55		1,784.8	
В.	CASH FLOW FROM INVESTING ACTIVITIES					
	Purchase of PPE (Including Capital Advances)	(8.83)		(29.61)		
	Interest received	8.62		25.92		
	Maturity of / (Investment in) fixed deposit with banks	(15.21)		(6.42)		
	Net Cash Used in Investing Activities (B)		(15.42)		(10.11	
С.	CASH FLOW FROM FINANCING ACTIVITIES					
	Repayment of long-term borrowings	(123.30)		(178.96)		
	Increase/ (Decrease) in short-term borrowings	(961.00)		351.13		
	Interest paid	(1,084.58)		(761.70)		
	Net Cash Flow from / (Used in) Financing Activities (C)		(2,168.88)		(589.53	
	Net Increase / (Decrease) in Cash and Cash Equivalents (A)+(B)+(C)		(1,434.75)		1,185.22	
	Cash and Cash Equivalents (Refer Note no. 9) :-					
	- At the beginning of the year		1,674.11		488.89	
	- At the end of the year		239.36		1,674.1	
	1. The Statement of Cash Flows is prepared in accordance with Ind AS 7	as notified by M	inistry of Corpo	orate Affairs.		

1. The Statement of Cash Flows is prepared in accordance with Ind AS 7 as notified by Ministry of Corporate Affairs.

2. In Part A of the Statement of Cash Flows, figures in brackets indicate deduction made from net profit/ addition to net loss for deriving the net cash flow from operating activities. In Part B and Part C, figures in brackets indicate cash outflows.

3. Refer Note no. 35 for reconciliation of liabilities arising from Financing Activities.

As per our attached report of even	en date	For and or	n behalf of Board of D	irectors			
For Haribhakti & Co. LLP Urvi A. Piramal		Harshvardhan A. Piramal	Amresh Narayan Lt.Ge		Lt.Gen./	n.A.K.Singh (Retd.)	
Chartered Accountants	(DIN 00044954)	(DIN 00044972)	(DIN - 09302625)	(DIN 076	98288)	
ICAI FRN : 103523W / W100048 Chairperson		Executive Vice Chairman	Whole time Dire	ctor & CEO Director			
Sumant Sakhardande	Alpana Chinai	Archit Jayakar	Devesh Dadheech	Naveen Kui	mar Dadi	Nishthi H. Darmani	
Partner	(DIN 00136144)	(DIN 01904013)	(DIN - 01656629)	Chief Financ	ial Officer	Company Secretary	
Membership No. 034828	Director	Director	Director				
Mumbai : 29th May,2023							

146 | Morarjee Textiles Limited

FINANCIAL HIGHLIGHTS

₹ in lakhs

						₹ in lakhs
Particulars	2022-23	2021-22	2020-21	2019-20	2018-19	2017-18
Total Income	20,686.69	27,350.77	19,504.76	38,416.08	35,025.31	36,750.91
Profit / (Loss) Before Depreciation, Interest & Tax	(5,070.67)	723.22	383.82	4,427.85	4,275.68	7,504.84
Interest	7,960.04	7,246.32	5,454.72	5,719.83	5,393.54	5,139.09
Cash Profit / (Loss)	(13,030.71)	(6,523.10)	(5,070.90)	(1,291.98)	(1,117.86)	2,365.75
Depreciation	2,233.00	2,288.47	2,327.89	2,371.66	2,321.17	2,283.99
Profit / (Loss) Before Tax and Exceptional Item	(15,263.71)	(8,811.57)	(7,398.79)	(3,663.64)	(3,439.03)	81.76
Exceptional item	3,273.88	-	-	24.12	-	-
Profit / (Loss) Before Tax	(18,537.59)	(8,811.57)	(7,398.79)	(3,687.76)	(3,934.03)	81.76
Provision for Tax (MAT)*	4.62	-	-	-	(6.31)	-
Deferred Tax	-	-	(1,236.26)	(1,078.79)	(984.28)	41.27
Profit / (Loss) for the year	(18,542.21)	(8,811.57)	(6,162.53)	(2,608.97)	(2,448.44)	40.49
Other Comprehensive Income (Net of Tax)	25.83	(12.22)	(28.28)	2.25	14.96	(18.88)
Total Comprehensive Income for the year	(18,516.38)	(8,823.79)	(6,190.81)	(2,606.72)	(2,433.48)	21.61
Earnings per share (₹)	(51.03)	(24.25)	(16.96)	(7.18)	(6.74)	0.11
Equity Dividend (%)	-	-	-	-	-	-
Book Value per share (₹)	(76.71)	(25.65)	(1.36)	15.68	22.85	29.55

* Tax for earlier period

This page has been intentionally left blank



MORARJEE TEXTILES LIMITED

Peninsula Corporate Park, Unit No. 5, Ground Floor, Tower 1, Wing B, Ganpatrao Kadam Marg, Lower Parel, Mumbai 400013